

# BUDGET The United States Department of the Interior JUSTIFICATIONS

and Performance Information Fiscal Year 2024

## BUREAU OF INDIAN AFFAIRS

NOTICE: These budget justifications are prepared for the Interior, Environment and Related Agencies Appropriations Subcommittees. Approval for release of the justifications prior to their printing in the public record of the Subcommittee hearings may be obtained through the Office of Budget of the Department of the Interior.





Table of Contents

#### DEPARTMENT OF THE INTERIOR

#### **INDIAN AFFAIRS**


## Budget Justifications Fiscal Year 2024

#### **Table of Contents**

Executive Summary	IA-ES-1
General Statement	IA-GS-1
Organization Chart	IA-GS-5
Summary Tables	
Comprehensive Budget Table	IA-ST-1
TPA Summary	IA-ST-4
Fixed Costs Summary	IA-ST-5
Budget Changes at a Glance	IA-ST-6
Employee Count by Grade	IA-ST-12
Section 403 Compliance	IA-ST-13
Authorizing Statutes	IA-AUTH-1
Administrative Provisions	IA-PROV-1
Appropriation: Operation of Indian Programs (OIP)	
Appropriation Language – Operation of Indian Programs	IA-OIP-1
Summary of Requirements – OIP	
Fixed Costs and Internal Realignments – OIP	
Justification of OIP Program by Activity	
Tribal Government	IA-TG-1
Human Services	IA-HS-1
Trust – Natural Resources Management	IA-TNR-1
Trust – Real Estate Services	IA-RES-1
Public Safety and Justice	IA-PSJ-1
Community and Economic Development	IA-CED-1
Executive Direction and Administrative Services	IA-ADM-1
Contract Support Costs	
Appropriation Language – Contract Support Costs	IA-CSC-1
Summary of Requirements – Contract Support Costs	IA-CSC-2
Contract Support Costs	IA-CSC-3
Payment for Tribal Leases	
Appropriation Language – Payment for Tribal Leases	IA-PTL-1
Summary of Requirements – Payment for Tribal Leases	IA-PTL-2
Payment for Tribal Leases	IA-PTL-3

<b>Indian Land Consolidation</b>	
Appropriation Language – Indian Land Consolidation	IA-ILC-1
Summary of Requirements – Indian Land Consolidation	IA-ILC-2
Indian Land Consolidation	IA-ILC-3
Appropriation: Construction	
Appropriation Language – Construction	IA-CON-SUM-1
Appropriation Language Citations – Construction	IA-CON-SUM-2
Summary of Requirements – Construction	IA-CON-SUM-5
Fixed Costs and Internal Realignments – Construction	IA-CON-SUM-6
Construction Summary	IA-CON-SUM-8
Justification of Construction Program by Activity	
Public Safety and Justice Construction	IA-CON-PSJ-1
Resources Management Construction	IA-CON-RM-1
Other Program Construction	IA-CON-OTH-1
Appropriation: Land & Water Conservation Fund (LWCF) – Tribal Land Acqui	isitions
Appropriation Language – LWCF Tribal Land Acquisitions	IA-LWCF-1
Summary of Requirements - LWCF Tribal Land Acquisitions	IA-LWCF-2
LWCF Tribal Land Acquisitions	IA-LWCF-3
Appropriation: Indian Land and Water Claim Settlements and Miscellaneous Pa	ayments to Indians
Appropriation Language – Indian Land and Water Claim Settlements	
and Miscellaneous Payments to Indians	IA-SET-1
Summary of Requirements – Indian Land and Water Claim Settlements	
and Miscellaneous Payments to Indians	IA-SET-2
Indian Land and Water Claim Settlements and Miscellaneous Payments to Indians	IA-SET-3
Indian Guaranteed Loan Program	
Appropriation Language - Indian Guaranteed Loan Program	IA-LOAN-1
Summary of Requirements - Indian Guaranteed Loan Program	IA-LOAN-2
Fixed Costs and Internal Realignments - Indian Guaranteed Loan Program	IA-LOAN-3
Indian Guaranteed Loan Program	IA-LOAN-4
Permanent Appropriations	
Permanent Appropriations	IA-PERM-1
Appropriation: White Earth Settlement Fund	IA-PERM-2
Appropriation: Miscellaneous Permanent Appropriations	IA-PERM-3
Appropriation: Operation and Maintenance of Quarters	IA-PERM-5
Appropriation: Selis-Qlispe Ksanka Settlement Trust Fund	IA-PERM-7
Appropriation: Indian Water Rights Settlement Completion Fund	IA-PERM-8
Appropriation: Indian Guaranteed Loan Program Account	IA-PERM-9
Appropriation: Revolving Fund for Loans Liquidating Account	IA-PERM-9

Appropriation: Indian Loan Guaranty and Insurance Fund Liquidating Account	IA-PERM-9
Appropriation: Indian Guaranteed Loan Financing Account	IA-PERM-10
Appropriation: Indian Direct Loan Financing Account	IA-PERM-10
Bipartisan Infrastructure Law	
Bipartisan Infrastructure Law Narrative Spend Plan	IA-BIL-1
<u>Appendices</u>	
Program Description Table	Appendix-1
Tribal Priority Allocations by Location	Appendix-2
Bureau Regional Allocations	Appendix-3
Consolidated Tribal Government Program (CTGP) by Location	Appendix-4
Public Safety and Justice Law Enforcement Programs	Appendix-5
Public Safety and Justice Detention/Corrections Programs	Appendix-6



**Executive Summary** 

## Bureau of Indian Affairs FY 2024 Budget Request

#### **EXECUTIVE SUMMARY**

"We must do more to ensure that Native Americans have every opportunity to succeed and that their expertise informs our Federal policy-making."

President Joseph R. Biden Jr. Proclamation issued on Oct. 31, 2022

Within this budget request, the term "Indian Affairs" is meant to include the Bureau of Indian Affairs (BIA), the Bureau of Indian Education (BIE), the Bureau of Trust Funds Administration (BTFA) and the Office of the Assistant Secretary-Indian Affairs (AS-IA). The primary mission of Indian Affairs is to honor the Nation's trust, treaty, and other responsibilities to American Indians and Alaska Natives and improve the quality of life in Indian Country. These objectives are achieved by recognizing the wide diversity of Indian Tribes and Alaska Native villages as distinct cultural and governmental entities, strengthening government-to-government relationships, and advancing self-governance and self-determination.

Indian Affairs plays a primary role in fulfilling the Administration's commitments to Tribal Nations by carrying out Federal trust, treaty, and other responsibilities serving 574 federally recognized Tribes with a service population of nearly 2 million American Indians and Alaska Natives in Tribal and native communities nationwide. Indian Affairs provides direct services and funding to Tribes through the contracting and self-governance compacting processes authorized under Public Law 93-638, the Indian Self-Determination and Education Assistance Act of 1975, as amended, for Tribes to manage a wide range of activities. Programs address community services, restore Tribal homelands, fulfill commitments related to water and other resource rights, execute fiduciary trust responsibilities, support the stewardship of energy and other natural resources, and create economic opportunity.

#### FY 2024 BUDGET PROPOSAL

#### **Budget Overview**

The 2024 budget for BIA is \$3.0 billion, \$482.8 million above 2023 enacted, in current appropriations. BIA estimates the budget will support staffing of 4,128 full-time equivalents (FTEs) in 2024. The funding total includes \$431.4 million for Contract Support Costs and \$82.5 million for Payments for Tribal Leases, which are requested as current mandatory funding. The President's Budget supports an all-of-government approach to addressing Federal responsibilities and Tribal needs in Indian Country. The White House Council on Native American Affairs, in coordination with Indian Affairs bureaus, supports

collaboration on this work across Federal agencies. BIA plays a vital role in carrying out the Federal trust responsibility and in serving Tribes.

#### **Total FY 2024 Budget Request**

Dollars in Thousands (\$000)

Budget Authority	2022 Enacted	2023 Enacted	2024 Request
Current Appropriations	2,248,987	2,547,477	2,516,388
Current Mandatory <sup>1/</sup>	-	-	513,888
Total Current (w/o Supplemental)	2,248,987	2,547,477	3,030,276
Supplemental Funding (P.L. 117-43) P.L. 117-58; P.L. 117-328)	93,652	140,200	93,200
Transfer to OIG (P.L. 117-58)	-466	-466	-466
Other Transfers	52,235	0	0
Total Current (w/ Supplementals and Transfers)	2,394,408	2,687,211	3,123,010
Total FTEs <sup>2/</sup>	3,698	3,740	4,128

<sup>1/</sup>Requested as Current Mandatory in 2024.

#### **Operation of Indian Programs**

The 2024 budget includes \$2.3 billion, \$350.6 million above the 2023 enacted level, for the Operation of Indian Programs account. Programs in this account support the stewardship of natural resources and energy resources, deliver community services, support law enforcement, help restore Tribal homelands, aid Tribal governance, and create economic opportunity.

The BIA Tribal Government activity promotes Tribal self-determination and provides assistance to Tribes and Alaska Native entities to strengthen and sustain Tribal government systems and support Tribal self-governance through the Indian Self-Determination and Education Assistance Act (ISDEAA) (Public Law 93–638), contracting, and a self-governance compacting process. The 2024 budget provides \$444.4 million for programs supporting Tribal government activities. Within that total, the budget includes \$240.8 million for compact activities for self-governance Tribes. Those funds enable Tribes to plan, conduct, consolidate, and administer programs, services, functions, and activities for Tribal citizens, according to priorities established by their Tribal governments. The budget also includes \$86.2 million to support Consolidated Tribal Government programs that also promote Indian self-determination, giving approximately 275 Tribes the flexibility to combine and manage contracted programs and grants that are similar or compatible to simplify contracting. The Small Tribes Supplement program, funded at \$23.0 million—\$16 million above 2023 enacted—helps eligible Tribes expand and sustain their Tribal governance. This level of funding is estimated to allow existing Tribes in this category to reach a funding threshold of \$300,000.

BIA is responsible for more than 29,000 miles of paved, gravel, and earth-surface roads and more than 1,000 bridges. The 2024 budget includes \$51.3 million for Road Maintenance, a \$12.1 million increase above the 2023 enacted level, to support pavement and gravel maintenance, remedial work on improved earthen roads, bridge maintenance, and snow and ice control.

<sup>2/</sup> Total FTEs include current, permanent, allocated and reimbursable FTEs.

The budget includes \$385.9 million, a \$52.7 million increase over 2023 enacted, for critical trust natural resources activities and investing in climate resilience and environmental justice. Of that amount, \$48.0 million is provided for the Tribal Climate Resilience program. This program includes the Tribal Climate Adaptation Grant program, which is funded at \$24.8 million to better assess and meet Tribal climate adaptation needs, and the Climate Relocation Grant program, which is funded at \$15.5 million, \$6 million more than the 2023 enacted amount. The Tribal Climate Resilience program also includes \$7.8 million for Tribal youth corps programs. The Tribal youth corps program is an important jobs initiative to tackle climate change on the ground, ensure a living wage, and provide skills and a pathway to employment. These funds will also support Tribes in developing science, tools, training, planning, and implementation of actions to build resilience into resource management, infrastructure, and community development activities. The budget supports the America the Beautiful initiative by honoring Tribal sovereignty and supporting the trust natural resources priorities of Tribal Nations.

The budget also includes \$32.9 million to support the Forestry Projects program and \$47.7 million for Energy and Minerals activities, which include a focused investment in the deployment of clean energy in Tribal communities. Indian Affairs views renewable energy as one of many tools available to American Indians and Alaska Natives to create sustainable economies on Indian land; many Indian reservations are well positioned to access or provide a stable source of competitively priced, low-carbon clean energy. These efforts also support the Justice40 initiative, ensuring at least 40 percent of the overall benefits from certain Federal investments are delivered to disadvantaged communities.

The 2024 budget proposes to shift the Office of Subsistence Management (OSM) to Indian Affairs from the U.S. Fish and Wildlife Service. OSM provides administrative support to the Federal Subsistence Board and the Federal Subsistence Regional Advisory Councils, in addition to supporting the subsistence regulatory process and the Fisheries Resource Monitoring program. Shifting OSM will maintain important expertise while facilitating expanded Tribal co-management partnerships and the incorporation of indigenous knowledge into subsistence management.

The BIA budget further invests in both climate resilience and environmental justice, such as with \$38.8 million for the Environmental Quality Projects program, an increase of \$10.9 million over 2023 enacted, which includes funding to continue remediation of the former Tuba City Dump Superfund site, which continues to threaten the drinking water of the Navajo Nation and the Hopi Tribe. The budget also includes \$10.0 million in the Construction account to address water safety and sanitation requirements. This funding will provide dedicated resources for BIA-owned drinking water and wastewater infrastructure, and it will address significant water quality problems, including Environmental Protection Agency (EPA)-identified systems of concern.

Fiduciary Trust management activities are essential to BIA's mission. The Trust Real Estate Services activity implements strategies to advance Indian trust ownership and improve Indian trust-related information. The 2024 budget proposes \$201.2 million for real estate services programs and supports the processing of Indian trust-related documents, such as land title and records and geospatial data, to support land and water resources use, energy development, and protection and restoration of ecosystems and important lands. The budget also proposes to shift funding for the DOI Office of Hearings and Appeals (OHA) Probate Hearings Division to BIA from the Bureau of Trust Funds Administration. This transfer

will align OHA's Probate Hearings Division function with BIA's Probate Real Estate function, allowing DOI to more efficiently process probate cases to completion by improving coordination between BIA and OHA.

As part of the governmentwide efforts to strengthen Tribal communities, the budget includes \$205.4 million, an increase of \$38.4 million above 2023 enacted, in Human Services funding to support Indian families. This amount includes \$79.5 million for Social Services, which will support expanded implementation of the Indian Child Protection and Family Violence Prevention Act. The Act seeks to bolster child protection and ensure better coordination between child welfare and domestic violence programs in Indian Country. In addition, the budget includes increases of \$26.7 million to expand the Tiwahe Initiative through several Human Services programs.

BIA is uniquely positioned to assist in the effort to recover the histories of Federal Indian boarding schools. The 2024 budget includes \$7.0 million for the Secretary's Federal Indian Boarding School Initiative (BSI) and its comprehensive review of Federal boarding school policies. This funding will continue to implement recommendations laid out in the May 2022 Federal Boarding School Initiative Investigative Report, including continued historical research and documentation, and work to identify and protect the remains of those identified. Through the BSI, the Department seeks to work with Tribal Nations to begin the long healing process through transparency and accountability.

BIA's Office of Justice Services (OJS) funds law enforcement, corrections, and court services to support safe Tribal communities. The 2024 budget includes \$641.8 million for Public Safety & Justice (PS&J) operations, an increase of \$62.1 million above the 2023 enacted level. Operational funding supports the expanding Tribal needs in policing, detention, and Tribal courts, including those resulting from the *McGirt* v. *Oklahoma* Supreme Court decision. The budget includes a \$33.5 million program increase to Criminal Investigations and Police Services, specifically targeted to increase the number of officers and investigators on the ground in Indian Country. A program increase of \$2.0 million is also requested to enhance functions within the OJS Professional Standards Directorate, including recruitment and retention initiatives, development and evaluation of law enforcement policies, program reviews, and training.

The 2024 budget includes \$16.5 million to address the crisis of Missing and Murdered Indigenous People. The Missing and Murdered Unit engages in cross-departmental and interagency collaboration to identify gaps in information sharing and data collection to more effectively investigate these cases. As part of a proposed expansion to the Tiwahe Initiative, the budget includes \$1.9 million for the Office of Tribal Justice Support to provide technical assistance to Tribes looking to develop and operate Healing to Wellness courts. These courts serve as alternatives to incarceration and provide a culturally appropriate forum to support those within the criminal justice system by assisting in addressing underlying behavioral health and substance abuse issues.

The 2024 budget funds the Community and Economic Development activity at \$77.6 million, a \$46.4 million increase above 2023 enacted levels, to advance economic opportunities in Indian Country. Job Placement and Training is funded at \$15.8 million and includes an additional \$2.0 million for job training programs focusing on clean energy development. Economic Development projects are funded at \$50.7 million and include a request for an additional \$27.5 million investment in Native language revitalization,

which is crucial to preserve endangered languages, promote self-determination, and strengthen Tribal communities. The Economic Development program requests a \$5.0 million increase to establish an economic development component of the Tiwahe Initiative, which will provide funding directly to Tribal governments to design and operate comprehensive and integrated economic and community development programs.

Congressionally Directed Spending and Community Project Funding (-\$4.24 million / -0 FTE) – The budget request does not include Congressionally Directed Spending and Community Project Funding included in the 2023 enacted bill in order to advance the Administration's priorities.

#### **Tribal Priority Allocations**

Tribal Priority Allocations give Tribes the opportunity to further Indian self-determination by establishing their own priorities and reallocating Federal funds among programs in this budget category. The 2024 budget proposes Tribal Priority Allocation funding of \$945.9 million.

#### **Contract Support Costs and Payments for Tribal Leases**

The President's Budget supports the principles of Tribal self-determination and strengthening Tribal communities across Indian Country by proposing to reclassify Contract Support Costs and ISDEAA Section 105(l) leases as current mandatory spending in 2024. This reclassification will provide Tribes with certainty in meeting these ongoing needs through dedicated funding sources.

#### **Indian Land Consolidation**

The 2024 budget includes \$30.5 million, a \$22.5 million increase above 2023 enacted, for the Indian Land Consolidation Program (ILCP), which purchases fractional interests from willing individual Indian landowners and conveys those interests to the Tribe with jurisdiction. ILCP funding recognizes the ongoing need to continue to address fractionation on Indian lands while also focusing support on Tribes' plans for and adaptation to climate change. This program is especially important since the Land Buy-Back Program for Tribal Nations (LBBP), established as part of the *Cobell* Settlement, ended in November 2022. The ICLP has incorporated lessons learned from the LBBP and the previous ILCP in BIA to ensure effective program implementation.

#### Construction

The 2024 budget includes \$199.8 million for Construction activities, a \$46.5 million increase from the 2023 enacted level. The funding supports replacement and deferred maintenance projects to address needs at PS&J facilities. It also includes the irrigation rehabilitation program, which addresses critical deferred maintenance and construction needs at BIA-owned-and-operated irrigation facilities, including 17 Indian irrigation projects. The Safety of Dams program is responsible for 141 high- or significant-hazard dams on 41 Indian reservations. The Construction program also addresses needs at regional and agency offices serving Tribal programs and operations in Indian Country.

The budget includes \$10.0 million to address water quality issues at BIA-owned water infrastructure, including systems of concern identified by EPA. The BIA budget also includes a \$6.8 million increase to support the Administration's governmentwide goal to accelerate the use of zero-emission vehicles (ZEVs) to enable a clean transportation future. Funds will be used to acquire ZEVs, install solar panels and

related charging infrastructure, and perform planning and integration to support the initiative across Indian Affairs.

#### **Land and Water Claims Settlements**

Tribal land and water rights settlements ensure that Tribes have access to land and water to meet domestic, economic, and cultural needs. The 2024 budget proposes \$976,000 for the Settlements account. The 2024 funding request covers the continuing implementation of the White Earth Reservation Land Settlement Act (Public Law 99–264) and Truckee River Operating Agreement (Public Law 101–618).

The Administration is interested in working with Congress to find a solution to meeting Federal commitments to enacted Indian water rights settlements. The 2024 President's Budget proposes legislation to provide mandatory funding for Indian Water Rights Settlements using the Indian Water Rights Settlement Completion Fund established in the Bipartisan Infrastructure Law (Public Law 117–58). The proposal would provide the fund \$2.8 billion: \$250.0 million annually over 10 years for existing and future water rights settlements and \$34.0 million a year over 10 years for Bureau of Reclamation requirements associated with Operation, Maintenance, and Repair of the Ak Chin Indian Water Rights Settlement Project, the Animas-La Plata Project (Colorado Ute Settlement), the Columbia and Snake River Salmon Recovery Project (Nez Perce Settlement), and the Navajo-Gallup Water Supply Project.

#### **LWCF Tribal Land Acquisition**

The budget requests \$12.0 million in discretionary unobligated LWCF funds for the creation of a new Tribal Land and Water Conservation Fund (LWCF) land acquisition program. During LWCF listening sessions held in 2022, one of the top priorities Tribes identified was direct access to LWCF funding for conservation and recreation LWCF projects without the existing program requirements to partner with or apply through States. BIA will primarily provide funding to Tribes to acquire lands or easements for the purposes of protecting and conserving natural resource areas that may also be of cultural importance to the Tribe or have significant recreational benefits for Tribal communities, consistent with the purposes of LWCF funding. There may be limited cases where BIA will purchase lands on behalf of Tribes. This new program will further enhance the ability of Tribes to address the climate crisis, support Tribal sovereignty and self-determination, and provide another important tool to support Tribal co-stewardship.

#### **Indian Guaranteed Loan Program**

The 2024 budget request for this program is \$15.5 million, which will guarantee or insure \$202.3 million in loan principal to support Indian economic development across Indian Country. The program's purpose is to reduce the inherent risk to lenders investing in eligible Indian business loans. The program also provides technical assistance to applicants and supports Indian businesses starting up, expanding operations, revitalizing operations in a changing industry, or rebounding from business downturns. By strengthening the economic base of Tribal communities, the Tribal governments near those businesses progress toward greater independence and self-determination. Neighboring non-Indian communities also benefit from the increased economic success of Tribal governments.

#### **Fixed Costs**

Fixed costs of \$49.4 million are fully funded.

Field Communications Modernization – On a given day, Interior field operations include firefighters battling fires in Eastern Oregon, BIA law enforcement officers interdicting smugglers, BLM search and rescue teams providing assistance to a distressed family in the Sonoran desert, USGS installing early warning systems on a high threat Aleutians volcano, FWS conducting duck counts for harvest management, and dozens of other critical functions to effectively manage the Nation's natural and cultural resources. Field communications modernization helps enable capabilities being implemented across DOI communities of practice. From first responder needs to applications such as hazard warning systems, resource management data collection and, in-field collaboration, modernization enables last mile connectivity to these tools in the field, improves safety, increases efficiency, and delivers better data for management decisions.


The decades-old land mobile radio (LMR) systems that DOI operates have a backlog of at least \$185 million to bring to acceptable condition and require tens of millions annually to maintain that condition. Meanwhile, cost-effective modern solutions meet requirements for voice, high-speed data, and video, while reducing the footprint of DOI-owned infrastructure and the costs of maintaining those systems. Where replaced, the modern systems will support streamlined interoperability with other agencies. The 2024 budget includes \$32.2 million for field communications modernization, including \$609,000 for BIA. In 2024, DOI will focus on modernization in Alaska, the Southeastern United States, and the Pacific Islands as, where feasible, it leverages deployment of communications networks outside of Interior's owned infrastructure, such as FirstNet and other dedicated public safety broadband, as well as improved satellite systems in locations where terrestrial broadband is not feasible. This approach will assess and invest in updated technology where it makes sense while considering the Department's historical reliance on the traditionally more expensive LMR network in areas of the country where LMR remains the most reliable means of communication.

**Reception and Representation** – The 2024 budget proposes to increase the amount of funding BIA can use for reception and representation from appropriated amounts from \$8,500 to \$15,000. This funding is used for courtesy and social responsibilities associated with official duties, primarily outreach, engagement, and consultation with Tribal partners to honor traditions.

#### **Good Accounting Obligation in Government Act Report**

The Good Accounting Obligation in Government Act (GAO-IG Act, P.L. 115-414) enacted January 3, 2019, requires that Agencies report the status of each open audit recommendation issued more than one year prior to the submission of the Agency's annual budget justification to Congress. The Act requires Agencies to include the current target completion date, implementation status, and any discrepancies on closure determinations.

The Department of the Interior leadership takes audit follow-up very seriously and considers our external auditors, to include the Government Accountability Office (GAO) and Office of the Inspector General, valued partners in not only improving the Department's management and compliance obligations but also enhancing its programmatic and administrative operations. As stewards of taxpayer resources, the Department applies cost-benefit analysis and enterprise risk management principles in recommendation implementation decisions. The Department's GAO-IG Act Report will be available at the following link: <a href="https://www.doi.gov/cj">https://www.doi.gov/cj</a>



General Statement

## INDIAN AFFAIRS GENERAL STATEMENT

"America has not always delivered on its promise of equal dignity and respect for Native Americans. For centuries, broken treaties, dispossession of ancestral lands, and policies of assimilation and termination sought to decimate Native populations and their ways of life. But despite this painful history, Indigenous peoples, their governments, and their communities have persevered and flourished. As teachers and scholars, scientists and doctors, writers and artists, business leaders and elected officials, heroes in uniform, and so much more, they have made immeasurable contributions to our country's progress."

President Joseph R. Biden Jr. Proclamation issued on Oct. 31, 2022

**Introduction:** The Federal Government as a whole carries out trust, treaty and other obligations to Tribes. Over 20 Federal departments and agencies collectively provide a full range of Federal programs to American Indians and Alaska Natives similar to those provided to the general public, but with a recognition of the special relationship between Indian Tribes and the Federal Government, which is expressed in terms of legal duties and moral obligations. At the same time, the United States acknowledges the wide diversity of Indian Tribes and Alaska Native villages as distinct cultural and governmental entities.

Indian Affairs: Within this budget request, the term "Indian Affairs" is meant to include the Bureau of Indian Affairs (BIA), the Bureau of Indian Education (BIE), the Bureau of Trust Funds Administration (BTFA), and the Office of the Assistant Secretary-Indian Affairs (AS-IA). The extensive scope of Indian Affairs programs covers virtually the entire range of Federal, State, and local government services authorized by numerous treaties, court decisions, and legislation. Indian Affairs plays a critical role in removing obstacles to building and promoting Tribal self-determination, strong and stable governing institutions, economic development, and human capital development.

Programs funded by BIA can be administered by Tribes or provided by BIA as direct services. These programs carry out the responsibility to protect and improve the trust assets of American Indians, Indian Tribes, and Alaska Natives and include social services, natural resources management, economic development, law enforcement and detention services, administration of Tribal courts, implementation of land and water claim settlements, repair and maintenance of roads and bridges, and repair of structural deficiencies on high hazard dams.

The BIE funds and administers, either through grants or contracts to Tribes or as direct services provided by BIE, an education system consisting of 183 Elementary/Secondary units, operates two post-secondary institutions and provides operating grants to 31 Tribal colleges and universities and two Tribal technical colleges. Please look to the stand-alone BIE Budget Justification to Congress for information about BIE programs and the 2024 budget request.

BTFA is responsible for the financial management of \$8.2 billion of Indian trust funds held in about 4,100 Tribal accounts and about 408,000 Individual Indian Money (IIM) Accounts. Trust funds include payments from judgment awards, settlements of claims, land use agreements, royalties on natural resource use, other proceeds derived directly from trust resources, and financial investment income. Trust financial management functions include receipting, investing, disbursing, reconciling and reporting of trust funds on behalf of individual Indians and Tribes. In addition, BTFA provides overall guidance for records management across Indian Affairs bureaus and operates the American Indian Records Repository. This includes planning for and implementing the transition of Indian Affairs to an electronic records system, as mandated by the National Archives and Records Administration (NARA). BTFA also has the responsibility to address the historical accounting issues regarding Tribal Trust accounts and IIM accounts. The Office of Trust Analysis and Research (OTAR) provides litigation support resulting from Trust related lawsuits, in coordination with the Office of the Solicitor and the Department of Justice. Please look to the stand-alone BTFA Budget Justification to Congress for information about BTFA programs and the 2024 budget request.

**Federal Indian Policy:** Over the last 100 years, Congress has passed successive Federal laws pertaining to American Indians and Alaska Natives that reflect the evolving Federal Indian Policy of strengthening government-to-government relationships with Indian Nations, delivering services to American Indians and Alaska Natives, and advancing self-governance and self-determination.

The Snyder Act of 1924 authorizes the Bureau of Indian Affairs to operate programs for the benefit and assistance of Indians throughout the United States. The Indian Reorganization Act of 1934 created a foundation for Tribal self-government. The Indian Self-Determination and Education Assistance Act of 1975 solidified self-determination as the foundation of Federal Indian Policy. The Indian Child Welfare Act of 1978 sought to protect Indian children and promote the stability Tribes and families. The Tribal Law and Order Act of 2010, and the Violence Against Women Act of 2013 are only two of the laws that continue to define the Federal authority and obligation to provide various programs and services to Indian country while at the same time affirming and strengthening recognition of Tribal sovereignty, self-determination, and nation-building. The Federal Government has sought to further advance these efforts through greater consultation and collaboration with Tribes, continued reform and modernization of programs, and more effective coordination across the Federal Government in providing services and funding.

**The People We Serve:** Indian Affairs provides services directly or through contracts, grants, or compacts to a service population of American Indians and Alaska Native people who are members of 574 federally recognized Tribes in the 48 contiguous United States and Alaska. Indian Affairs programs support Tribes and improve the quality of life of their members and communities.

Initial Federal services were established in the Trade and Intercourse Acts passed between 1790 and 1834. The objective of the laws was to protect Indians against incursions by non-Indians since the exploitation of Indians was one of the major causes of conflict on the frontier. The Acts subjected all interaction between American Indians and non-Indians to Federal control. These laws engendered the trust relationship between trustee and beneficiaries that the U.S. continues with federally-recognized Tribes to this day.

The U.S. War Department was established in 1784 with its primary mission to negotiate treaties with Indians. Over the next 50 years, laws regulating trade between Indians and non-Indians were enacted and a network of Indian agents and subagents was established. This network is the foundation for the current

day Bureau of Indian Affairs. Some treaties included U.S. commitments to provide education to Tribal children. These schools form the basis of the current day Bureau of Indian Education.

The U.S. enacted other laws, such as the Indian Removal Act of 1830, which institutionalized forced relocation of Indians from traditional homelands. In 1849, with the creation of the Department of the Interior, the BIA passed from military to civilian control. The BIA mission initially focused on promoting Tribal settlement on defined reservations and cultural assimilation. The General Allotment Act of 1887 sought to further break up Tribal land holdings and to assimilate Indian people through individual ownership of land.

The Congress passed the Indian Reorganization Act of 1934, to halt the allotment policy. However, from 1953 to 1964, the Congress passed several bills terminating the special Federal relationship between several Indian Tribes and the United States to de-emphasize its custodial functions. In the mid-1960s the Federal Government abandoned termination, to focus greater efforts on the development of both human and natural resources on Indian reservations. In 1970, President Nixon called for self-determination of Indian people without the threat of termination of the trust relationship over Indian lands. Since that date, self-determination has been the basis of Federal Indian Policy. Today's Indian Affairs, recognizing Tribal sovereignty and self-determination, administers programs that help Tribes maintain robust Tribal governments that foster thriving communities and successful Tribal members.

The resilience of American Indian and Alaska Native communities is a testament to the deep importance of culture and vibrant traditions, passed down throughout generations. Tribal contributions are woven deeply into our Nation's rich tapestry and have influenced every stage of America's development. American Indians helped early European settlers survive and thrive in a new land and contributed democratic ideas evoked in the U.S. Constitution. American Indians have contributed to the world's common fund of knowledge in numerous areas including agriculture, science and technology, medicine, transportation, architecture, psychology, military strategy, government, and language. American Indians have contributed to and been leaders in all aspects of American enterprise, including serving in record numbers per capita and with distinction in every branch of the United States Armed Forces.

Today, however, many American Indian and Native Alaskan communities that Indian Affairs' programs support, face great social challenges. On Indian reservations, poverty is still commonplace; violence is experienced at higher rates than the national average; and rates of infant mortality, alcoholism, and substance abuse are higher than in the rest of America. The key to overcoming these challenges and protecting Tribal culture is strong and stable Tribal governments that protect and enhance the health, education, safety, and welfare of Tribal citizens within Tribal territory according to self-determined governance structures and objectives.

**Organization and Leadership:** The line authority for Indian Affairs programs begins at the Assistant Secretary level. Within the parameters established by the Congress and the Executive Branch, the primary responsibilities of the Assistant Secretary are to advise the Secretary of the Interior on Indian Affairs policy issues, communicate policy to and oversee the programs of the BIA, the BIE and the BTFA, provide or designate leadership in consultations with Tribes, and serve as the DOI official for intra- and inter- departmental coordination and liaison within the Executive Branch on Indian matters.

The Assistant Secretary – Indian Affairs is supported by the Principal Deputy Assistant Secretary, as well as, the following organizational units:

Two Deputy Assistant Secretaries, as well as the Principal Deputy, provide leadership through:

- a. Policy and Economic Development the Office of Indian Economic Development and the Office of Self-Governance, oversee and administer programs pertaining to economic development, and self-governance activities of Indian Affairs, respectively; and
- b. Management the Office of the Chief Financial Officer; Office of Facilities, Property and Safety Management; Office of Budget and Performance Management; Office of Human Capital; and Office of Information Technology (formerly "the Office of Information Management Technology) provide senior leadership, policy, and oversight of budget, acquisition, property, accounting, fiscal services, information technology, planning, facilities operations, and human resources down to the regional office level.

The *Director of the Bureau of Indian Affairs* has line authority over all Regional and Agency offices. The Director provides and oversees program direction and support to Indian Services, Trust Services, Justice Services, and Field Operations.

The *Director of the Bureau of Indian Education* has line authority over the education resource centers stationed throughout the country and two post-secondary schools. The BIE supports the operation of day schools, boarding schools, and dormitories, including housing some Indian children who attend public schools.

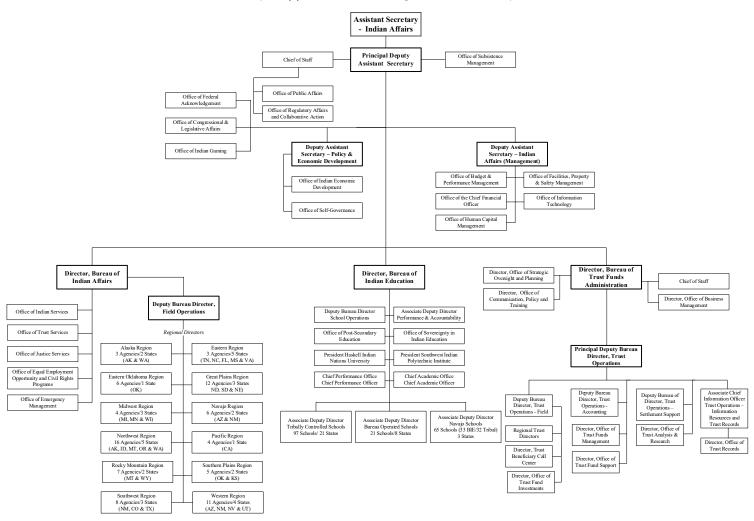
The *Director of the Bureau of Trust Funds Administration* has line authority over Deputy Directors and other equivalent positions and is responsible for the financial management of Indian trust funds, including receipt, investment, disbursement, and reporting of trust funds on behalf of individuals and Tribes.

The current organizational chart for bureaus and offices under the Assistant Secretary-Indian Affairs and a map of Bureau of Indian Affairs regions can be found on the following pages.

#### INDIAN AFFAIRS ORGANIZATION

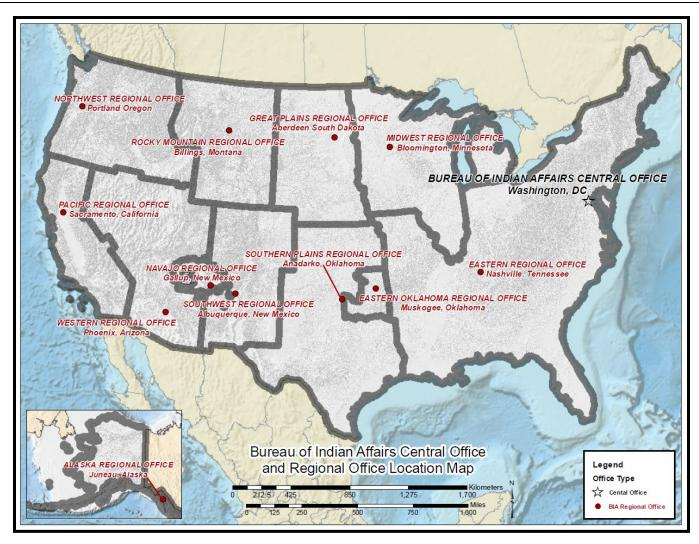
#### **Indian Affairs Organization Fiscal Year 2024**

 $(includes \ the \ proposed \ transfer \ of \ the \ Office \ of \ Subsistence \ Management \ from \ the \ U.S. \ Fish \ and \ Wildlife \ Service)$ 



#### BUREAU OF INDIAN AFFAIRS

#### CENTRAL OFFICE AND REGIONAL MAP



**Summary Tables** 

	1											
ACCOUNT ACTIVITY	0000					2024	CHANGE	Includes Funding				OTHER
Sub Activity	2022 Enacted	2023 Enacted	Fixed Costs	Internal Transfers	Program Changes	President's Budget	FROM 2023	Available	TPA	CENTRAL	REGIONAL	PROGRAMS/
Program Element [Non-Add]						Request	ENACTED	To Tribes (Y/N)				PROJECTS
OPERATION OF INDIAN PROGRAMS												
TRIBAL GOVERNMENT	27.812	29.037	+1.240	-114		30.163	+1,126	Y	30.163			
Aid to Tribal Government (TPA) Consolidated Tribal Gov't Program (TPA)	84,821	82,467	+1,240	+948		86,176	+3,709	Y	86,176			
Self Governance Compacts (TPA)	187,813	200,398	+10,789	+29,610		240,797	+40,399	Y	240,797			
New Tribes (TPA)	480	480		-480	40.000	00.000	-480	Y	00.000			
Small Tribes Supplement (TPA) Road Maintenance (TPA)	7,000 37,400	7,002 39,190	+1,088		+16,000 +11,000	23,002 51,278	+16,000 +12,088	Y	23,002 51,278			
Tribal Government Program Oversight	10,098	10,414	+410	+141	+2,000	12,965	+2,551		01,210	2,818	10,147	
Central Oversight	2,688	2,742	+76			2,818	+76	N		2,818		
Regional Oversight Total, TRIBAL GOVERNMENT	7,410 355,424	7,672 368,988	+334	+141	+2,000	10,147 444,381	+2,475 +75,393	N	431,416	2,818	10,147 10,147	
Total, TRIBAL GOVERNIVIENT	333,424	300,300	+10,200	+30,103	+23,000	777,301	+10,000		1017,10	2,010	10,147	
HUMAN SERVICES												
Social Services (TPA) Welfare Assistance (TPA)	53,292 78,494	54,934 78,494	+1,352	-1,980	+25,200	79,506 78,494	+24,572	Y	79,506 78,494			
Indian Child Welfare Act (TPA)	17,313	17,848	+460	-945	+8,480	25,843	+7.995	Y	25,843			
Housing Program (TPA)	11,736	12,219	+21	-280	+6,000	17,960	+5,741	Y	17,960			
Human Services Tribal Design (TPA)	290	218	+4			222	+4	Y	222	4.005	0.000	
Human Services Program Oversight  Central Oversight	3,185 959	3,272 986	+122			3,394 1,025	+122	N		1,025 1,025	2,369	
Regional Oversight	2,226	2,286	+83			2,369	+83	N		1,020	2,369	
Total, HUMAN SERVICES	164,310	166,985	+1,959	-3,205	+39,680	205,419	+38,434		202,025	1,025	2,369	
TRUST - NATURAL RESOURCES MANAGEMENT												
Natural Resources (TPA)	14,250	16,903	+456	-1,918	+2,000	17,441	+538	Y	17,441			l
Irrigation Operations & Maintenance	14,169	15,269	+158	,20	+10,035	25,462	+10,193	Y	.,			25,462
Rights Protection Implementation	45,687	49,200	+342			49,542	+342	Y				49,542
Tribal Management/Development Program Endangered Species	14,459 5,219	18,544 6,243	+114			18,658 6,265	+114	Y				18,658 6,265
Tribal Climate Resilience	31,971	34,991	+22		+13,000	48,040	+13,049	Y				48,040
Integrated Resource Info Program	2,998	3,077	+122		+2,000	5,199	+2,122	Y				5,199
Agriculture & Range	37,827	39,438	+1,107		+1,500	42,045	+2,607	V	29,738			12,307
Agriculture Program (TPA) Invasive Species	26,046 11,781	27,147 12,291	+1,091 +16		+1,500	29,738 12,307	+2,591 +16	Y	29,738			12,307
Forestry	60,277	66,017	+1,460	-911	+2,000	68,566	+2,549		35,711			32,855
Forestry Program (TPA)	31,062	35,539	+1,083	-911		35,711	+172	Y	35,711			
Forestry Projects	29,215 15,802	30,478 18,426	+377	-15	+2,000	32,855 19.625	+2,377	Y	8.385			32,855 11,240
Water Resources Water Resources Program (TPA)	6,210	8,284	+214	-15	+1,000	8,385	+1,199	Y	8,385			11,240
Water Mgmt., Planning & PreDevelopment	9,592	10,142	+98		+1,000	11,240	+1,098	Y	-,,,,,,			11,240
Fish, Wildlife & Parks	20,506	23,699	+184	+52	+1,000	24,935	+1,236		10,947			13,988
Wildlife & Parks Program (TPA) Fish, Wildlife & Parks Projects	8,550 11,956	10,731 12,968	+164 +20	+52	+1,000	10,947 13,988	+216 +1,020	Y	10,947			13,988
Energy & Minerals	31,814	33,011	+411		+14,230	47,652	+14,641	'	6,611	5,705	939	
Energy & Minerals Program (TPA)	4,298	4,426	+185		+2,000	6,611	+2,185	Y	6,611			
Energy & Minerals Projects	20,990	22,039	+128		+12,230	34,397	+12,358	Y		5 705		34,397
Energy & Minerals Central Oversight [Energy Service Center]	5,537 [4,587]	5,622 [4,672]	+83			5,705 [4,755]	+83	N		5,705 [4,755]		
Energy & Minerals Regional Oversight	989	924	+15			939	+15	N		[1,700]	939	
Resource Management Program Oversight	7,948	8,301	+258		+3,868	12,427	+4,126			5,458	6,969	
Central Oversight Regional Oversight	3,443 4,505	3,507 4,794	+83 +175		+1,868 +2,000	5,458 6,969	+1,951 +2,175	N N		5,458	6,969	
Total, TRUST - NATURAL RESOURCES MANAGEMENT	302,927	333,119	4,897	-2,792	50,633	385,857	52,738	- 14	108,833	11,163	7,908	257,953
TRUST - REAL ESTATE SERVICES	9,503	10,218	+282	+1		10,501	+283	Y	10,501			
Trust Services (TPA) Navajo-Hopi Settlement Program	1,256	1,303	+53			1,356	+53	Y	10,501			1,356
Probate (TPA)	13,529	14,140	+859		+1,400	16,399	+2,259	Y	16,399			,,,,,,
Office of Hearings & Appeals	45.70-	40.40-	+387	+7,096	+1,181	8,664	+8,664	N		8,664	47.010	
Land Title & Records Offices Land Acquisitions	15,735	16,425	+918	+2,000	+10.000	17,343 12,000	+918	N Y			17,343	12,000
Real Estate Services	39,736	41,133	+2,131	-135	. 5,000	43,129	+1,996		40,326			2,803
RES Program (TPA)	36,934	38,331	+2,130	-135		40,326	+1,995	Y	40,326			
RES Projects Land Records Improvement	2,802 6,990	2,802 7,074	+166			2,803 7,240	+166	Y		4,571	2,669	2,803
LRI - Central	4,506	4,511	+60			4,571	+60	N		4,571	2,003	
LRI - Regional	2,484	2,563	+106			2,669	+106	N			2,669	
Environmental Quality	29,677	32,907 5,007	+378 +105		+10,624	43,909	+11,002	Y	5,112 5,112			38,797
EQ Program (TPA) EQ Projects	4,932 24,745	27,900	+105		+10,624	5,112 38,797	+105	Y	5,112			38,797
Alaskan Native Programs (TPA)	1,499	1,521	+39		,024	1,560	+39	Y	1,560			
Rights Protection	17,361	17,531	+233	+53		17,817	+286		4,383		275	13,159
Rights Protection (TPA) Water Rights Negotiations/Litigation	4,180 11,204	4,281 11,268	+134 +91	-32		4,383 11,359	+102 +91	Y	4,383			11,359
Water Rights Negotiations/Litigation  Litigation Support/Attny Fees	1,800	1,800	+91			1,800	+91	Y				1,800
Other Indian Rights Protection	177	182	+8	+85		275	+93	N			275	.,
Trust - Real Estate Services Oversight	14,904	16,751	+576	+135	+3,850	21,312	+4,561			5,519	15,793	
Central Oversight Regional Oversight	3,389 11,515	3,501 13,250	+144 +432	+135	+1,874 +1,976	5,519 15,793	+2,018 +2,543	N N		5,519	15,793	
Total, TRUST - REAL ESTATE SERVICES	150,190	159,003	+6,022	+9,150	+27,055	201,230	+42,227		78,281	18,754	36,080	68,115
PUBLIC SAFETY & JUSTICE Law Enforcement	501,479	506,290	+11,919	+555	+54,374	573,138	+66,848			8,883		564,255
Criminal Investigations & Police Services	297,676	274,152	+6,662	- 7000	+35,524	316,338	+42,186	Y		0,000		316,338
Detention/Corrections	113,369	136,324	+3,719	+555	+14,000	154,598	+18,274	Y				154,598
Inspections/Internal Affairs	3,666	3,751	+146			3,897	+146	Y				3,897
Law Enforcement Special Initiatives Indian Police Academy	24,898 5,056	25,094 5,163	+360 +176			25,454 5,339	+360 +176	Y				25,454 5,339
Tribal Justice Support	30,809	34,836	+35		+1,850	36,721	+1,885	Y				36,721
Law Enforcement Program Management	7,092	7,391	+492		+1,000	8,883	+1,492	N		8,883		
Facilities Operations & Maintenance	18,913	19,579	+329	04.000	+2,000	21,908	+2,329	Y	60,000			21,908
Tribal Courts (TPA) [Courts Operations & Maintenance]	43,169	71,770	+956	-24,669	+18,909	66,966 [5,000]	-4,804 [+3,000]	Y	66,966 [5,000]			-
Fire Protection (TPA)	1,632	1,665	+67	-52		1,680	+15	Y	1,680			
Total, PUBLIC SAFETY & JUSTICE	546,280	579,725	+12,942	-24.166	+73,283	641,784	+62,059		68,646	8,883		564,255

#### BUREAU OF INDIAN AFFAIRS BUDGET COMPARISON TABLE Dollars in Thousands (\$000)

ACTIVITY Sub Activity Program Element	2022 Enacted	2023 Enacted	Fixed Costs	Internal Transfers	Program Changes	2024 President's Budget Request	CHANGE FROM 2023 ENACTED
[Non-Add]						Nequest	LIVACILD
COMMUNITY & ECONOMIC DEVELOPMENT							
Job Placement & Training (TPA)	13,401	13,759	+148 +87	-77 -3.000	+2,000	15,830	+2,071
Economic Development (TPA) Economic Development Projects	5,218	5,855	+87	+13,724	+5,000 +37,000	7,942 50,724	+2,087 +50,724
Community Development Oversight	10,734	11,558	+83	-10,724	+2,176	3,093	-8,465
Central Oversight	10,734	11,558	+83	-10,724	+2,176	3,093	-8,465
Total, COMMUNITY & ECONOMIC DEVELOPMENT	29,353	31,172	+318	-77	+46,176	77,589	+46,417
EXECUTIVE DIRECTION & ADMINISTRATIVE SERVICES Assistant Secretary Support	19,409	19,409	+417		+3,387	23,213	+3,804
Office of Subsistence Management	,	,	+294	+10,789	+2,500	13,583	+13,583
Executive Direction	21,166	22,002	+774	+18	+3,150	25,944	+3,942
Executive Direction (TPA)	15,967	16,685	+614	-82	+1,200	18,417	+1,732
Executive Direction (Central)	1,885	1,918	+54	+100	+1,950	3,922	+2,004
Executive Direction (Regional) Administrative Services	3,314 52,840	3,399 53,207	+106 +2,132	+100	+9,488	3,605 64,825	+206
Administrative Services (TPA)	13,571	13,864	+693	-2	13,400	14,555	+691
Administrative Services (Central)	24,553	24,627	+758	_	+8,995	34,380	+9,753
Administrative Services (Regional)	14,716	14,716	+681		+493	15,890	+1,174
Safety & Risk Management	3,124	3,204	+113			3,317	+113
Central Safety & Risk Management	785	801	+15			816	+15
Regional Safety Management Information Resources Technology	2,339 51,947	2,403 52,337	+98 +739		+745	2,501 53,821	+98
Human Capital Management	26,158	25,187	+139 -440		+1,000	25,747	+1,464
Human Resources	10,835	10,995	+598		+1,000	12,593	+1,598
Labor-Related Payments	15,323	14,192	-1,038		,	13,154	-1,038
Facilities Management	18,877	19,379	+659			20,038	+659
Regional Facilities Management	4,431	4,559	+181			4,740	+181
Operations & Maintenance Intra-Governmental Payments	14,446 24,211	14,820 23,577	+478 +1,839			15,298 25,416	+478
Rentals [GSA/Direct]	52,868	45,464	+1,039			45,473	+1,039
Total, EXECUTIVE DIRECTION & ADMINISTRATIVE SERVICES	270,600	263,766	+6,536	+10,805	+20,270	301,377	+37,611
SPECIAL INITIATIVES							
OJS-AK Native Justice Center	1,000	3,000			-3,000		-3,000
OIS-AK Women's Resource Center	250						
InterTribal Buffalo Council		575			-575		-575
LBar Ranch		665			-665		-665
ITotal SDECIAL INITIATIVES		4 240			-4 240		-4 240
Total, SPECIAL INITIATIVES  TOTAL, OPERATION OF INDIAN PROGRAMS	1,250	1,906,998	+48 962	+19.820	-4,240 +281 857	2 257 637	-4,240 +350 639
Total, SPECIAL INITIATIVES  TOTAL, OPERATION OF INDIAN PROGRAMS	1,820,334	1,906,998	+48,962	+19,820	-4,240 +281,857	2,257,637	+350,639
TOTAL, OPERATION OF INDIAN PROGRAMS  INDIAN LAND CONSOLIDATION	1,820,334	1,906,998	+48,962	+19,820	+281,857		+350,639
TOTAL, OPERATION OF INDIAN PROGRAMS  INDIAN LAND CONSOLIDATION INDIAN LAND CONSOLIDATION PROGRAM	1,820,334 7,000	1,906,998	+48,962	+19,820	+281,857	30,500	+350,639
TOTAL, OPERATION OF INDIAN PROGRAMS  INDIAN LAND CONSOLIDATION	1,820,334	1,906,998	+48,962	+19,820	+281,857		+350,639
TOTAL, OPERATION OF INDIAN PROGRAMS  INDIAN LAND CONSOLIDATION INDIAN LAND CONSOLIDATION PROGRAM	1,820,334 7,000	1,906,998	+48,962	+19,820	+281,857	30,500	+350,639
TOTAL, OPERATION OF INDIAN PROGRAMS  INDIAN LAND CONSOLIDATION INDIAN LAND CONSOLIDATION PROGRAM  TOTAL, INDIAN LAND CONSOLIDATION  LWCF TRIBAL LAND ACQUISITION  LWCF TRIBAL LAND ACQUISITION	1,820,334 7,000	1,906,998	+48,962	+19,820	+281,857 +22,500 +22,500 +12,000	30,500 30,500 12,000	+350,639 +22,500 +22,500 +12,000
TOTAL, OPERATION OF INDIAN PROGRAMS  INDIAN LAND CONSOLIDATION INDIAN LAND CONSOLIDATION PROGRAM  TOTAL, INDIAN LAND CONSOLIDATION  LWCF TRIBAL LAND ACQUISITION	1,820,334 7,000	1,906,998	+48,962	+19,820	+281,857 +22,500 +22,500	30,500 30,500	+350,639 +22,500 +22,500
TOTAL, OPERATION OF INDIAN PROGRAMS  INDIAN LAND CONSOLIDATION INDIAN LAND CONSOLIDATION PROGRAM  TOTAL, INDIAN LAND CONSOLIDATION  LWCF TRIBAL LAND ACQUISITION  LWCF TRIBAL LAND ACQUISITION  TOTAL, LWCF TRIBAL LAND ACQUISITION	1,820,334 7,000	1,906,998	+48,962	+19,820	+281,857 +22,500 +22,500 +12,000	30,500 30,500 12,000	+350,639 +22,500 +22,500 +12,000
TOTAL, OPERATION OF INDIAN PROGRAMS  INDIAN LAND CONSOLIDATION INDIAN LAND CONSOLIDATION PROGRAM  TOTAL, INDIAN LAND CONSOLIDATION  LWCF TRIBAL LAND ACQUISITION  LWCF TRIBAL LAND ACQUISITION  TOTAL, LWCF TRIBAL LAND ACQUISITION  CONSTRUCTION	1,820,334 7,000	1,906,998	+48,962	+19,820	+281,857 +22,500 +22,500 +12,000	30,500 30,500 12,000	+350,639 +22,500 +22,500 +12,000
TOTAL, OPERATION OF INDIAN PROGRAMS  INDIAN LAND CONSOLIDATION INDIAN LAND CONSOLIDATION PROGRAM  TOTAL, INDIAN LAND CONSOLIDATION  LWCF TRIBAL LAND ACQUISITION  LWCF TRIBAL LAND ACQUISITION  TOTAL, LWCF TRIBAL LAND ACQUISITION	1,820,334 7,000	1,906,998	+48,962	+19,820	+281,857 +22,500 +22,500 +12,000	30,500 30,500 12,000	+350,639 +22,500 +22,500 +12,000
TOTAL, OPERATION OF INDIAN PROGRAMS  INDIAN LAND CONSOLIDATION INDIAN LAND CONSOLIDATION PROGRAM  TOTAL, INDIAN LAND CONSOLIDATION  LWCF TRIBAL LAND ACQUISITION LWCF TRIBAL LAND ACQUISITION  TOTAL, LWCF TRIBAL LAND ACQUISITION  CONSTRUCTION PUBLIC SAFETY & JUSTICE CONSTRUCTION	7,000 7,000 30,500 4,494	1,906,998 8,000 8,000 33,500 4,744	+48,962	+19,820	+281,857 +22,500 +22,500 +12,000 +15,000 +2,750	30,500 30,500 12,000 12,000 48,500 7,494	+350,639 +22,500 +22,500 +12,000 +12,000 +15,000 +2,750
TOTAL, OPERATION OF INDIAN PROGRAMS  INDIAN LAND CONSOLIDATION INDIAN LAND CONSOLIDATION PROGRAM  TOTAL, INDIAN LAND CONSOLIDATION  LWCF TRIBAL LAND ACQUISITION LWCF TRIBAL LAND ACQUISITION  TOTAL, LWCF TRIBAL LAND ACQUISITION  CONSTRUCTION  PUBLIC SAFETY & JUSTICE CONSTRUCTION Facilities Replacement/New Construction Employee Housing Facilities Improvement & Repair	7,000 7,000 7,000 30,500 4,494 9,372	1,906,998 8,000 8,000 33,500 4,744 9,872	+48,962	+19,820	+281,857 +22,500 +22,500 +12,000 +12,000 +15,000	30,500 30,500 12,000 12,000 48,500 7,494 15,872	+350,639 +22,500 +22,500 +12,000 +12,000 +15,000
TOTAL, OPERATION OF INDIAN PROGRAMS  INDIAN LAND CONSOLIDATION INDIAN LAND CONSOLIDATION PROGRAM  TOTAL, INDIAN LAND CONSOLIDATION  LWCF TRIBAL LAND ACQUISITION  LWCF TRIBAL LAND ACQUISITION  TOTAL, LWCF TRIBAL LAND ACQUISITION  CONSTRUCTION  PUBLIC SAFETY & JUSTICE CONSTRUCTION  Facilities Replacement/New Construction  Employee Housing Facilities Inprovement & Repair  Fire Safety Coordination	7,000 7,000 30,500 4,494 9,372	1,906,998 8,000 8,000 33,500 4,744 9,872 171	+48,962	+19,820	+281,857 +22,500 +22,500 +12,000 +15,000 +2,750	30,500 30,500 12,000 12,000 48,500 7,494 15,872 171	+350,639 +22,500 +22,500 +12,000 +12,000 +15,000 +2,750
TOTAL, OPERATION OF INDIAN PROGRAMS  INDIAN LAND CONSOLIDATION INDIAN LAND CONSOLIDATION PROGRAM  TOTAL, INDIAN LAND CONSOLIDATION  LWCF TRIBAL LAND ACQUISITION  LWCF TRIBAL LAND ACQUISITION  TOTAL, LWCF TRIBAL LAND ACQUISITION  CONSTRUCTION  PUBLIC SAFETY & JUSTICE CONSTRUCTION  Facilities Replacement/New Construction  Employee Housing  Facilities Improvement & Repair  Fire Safety Coordination  Fire Protection	1,820,334 7,000 7,000 30,500 4,494 9,372 1711 3,274	1,906,998 8,000 8,000 33,500 4,744 9,872 171 171 13,274	+48,962	+19,820	+281,857 +22,500 +22,500 +12,000 +15,000 +2,750 +6,000	30,500 30,500 12,000 12,000 48,500 7,494 15,872 171 3,274	+350,639 +22,500 +22,500 +12,000 +12,000 +15,000 +2,750 +6,000
TOTAL, OPERATION OF INDIAN PROGRAMS  INDIAN LAND CONSOLIDATION INDIAN LAND CONSOLIDATION PROGRAM  TOTAL, INDIAN LAND CONSOLIDATION  LWCF TRIBAL LAND ACQUISITION  LWCF TRIBAL LAND ACQUISITION  TOTAL, LWCF TRIBAL LAND ACQUISITION  CONSTRUCTION  PUBLIC SAFETY & JUSTICE CONSTRUCTION  Facilities Replacement/New Construction  Employee Housing Facilities Inprovement & Repair  Fire Safety Coordination	7,000 7,000 30,500 4,494 9,372	1,906,998 8,000 8,000 33,500 4,744 9,872 171	+48,962	+19,820	+281,857 +22,500 +22,500 +12,000 +15,000 +2,750	30,500 30,500 12,000 12,000 48,500 7,494 15,872 171	+350,639 +22,500 +22,500 +12,000 +12,000 +15,000 +2,750
TOTAL, OPERATION OF INDIAN PROGRAMS  INDIAN LAND CONSOLIDATION INDIAN LAND CONSOLIDATION PROGRAM  TOTAL, INDIAN LAND CONSOLIDATION  LWCF TRIBAL LAND ACQUISITION  LWCF TRIBAL LAND ACQUISITION  TOTAL, LWCF TRIBAL LAND ACQUISITION  CONSTRUCTION  PUBLIC SAFETY & JUSTICE CONSTRUCTION  Facilities Replacement/New Construction  Employee Housing  Facilities Improvement & Repair  Fire Safety Coordination  Fire Protection	1,820,334 7,000 7,000 30,500 4,494 9,372 1711 3,274	1,906,998 8,000 8,000 33,500 4,744 9,872 171 171 13,274	+48,962	+19,820	+281,857 +22,500 +22,500 +12,000 +15,000 +2,750 +6,000	30,500 30,500 12,000 12,000 48,500 7,494 15,872 171 3,274	+350,639 +22,500 +22,500 +12,000 +12,000 +15,000 +2,750 +6,000
TOTAL, OPERATION OF INDIAN PROGRAMS  INDIAN LAND CONSOLIDATION INDIAN LAND CONSOLIDATION PROGRAM  TOTAL, INDIAN LAND CONSOLIDATION  LWCF TRIBAL LAND ACQUISITION  LWCF TRIBAL LAND ACQUISITION  TOTAL, LWCF TRIBAL LAND ACQUISITION  CONSTRUCTION  PUBLIC SAFETY & JUSTICE CONSTRUCTION  Facilities Replacement/New Construction Employee Housing Facilities Improvement & Repair Fire Safety Coordination Fire Protection  Total, PUBLIC SAFETY & JUSTICE CONSTRUCTION  RESOURCES MANAGEMENT CONSTRUCTION  Irrigation Project Construction:	1,820,334 7,000 7,000 30,500 4,494 9,372 171 3,274 47,811	33,500 4,744 9,872 171 3,274 51,561	+25	+19,820	+281,857 +22,500 +22,500 +12,000 +15,000 +2,750 +6,000	30,500 30,500 12,000 12,000 48,500 7,494 15,872 171 3,274 75,311	+350,639 +22,500 +22,500 +12,000 +12,000 +15,000 +2,750 +6,000 +23,750
TOTAL, OPERATION OF INDIAN PROGRAMS  INDIAN LAND CONSOLIDATION INDIAN LAND CONSOLIDATION PROGRAM  TOTAL, INDIAN LAND CONSOLIDATION  LWCF TRIBAL LAND ACQUISITION  LWCF TRIBAL LAND ACQUISITION  TOTAL, LWCF TRIBAL LAND ACQUISITION  CONSTRUCTION  PUBLIC SAFETY & JUSTICE CONSTRUCTION  Facilities Replacement/New Construction Employee Housing Facilities Inprovement & Repair Fire Safety Coordination Fire Protection  Total, PUBLIC SAFETY & JUSTICE CONSTRUCTION  RESOURCES MANAGEMENT CONSTRUCTION  Inrigation Project Construction: Invaviant Indian Ing. Project	30,500 4,494 47,811 28,710 3,414	33,500 4,744 9,742 51,561 28,716 3,420	+25 +16	+19,820	+281,857 +22,500 +22,500 +12,000 +12,000 +15,000 +2,750 +6,000 +23,750	30,500 30,500 12,000 12,000 48,500 7,494 15,872 171 171 3,274 75,311	+350,639 +22,500 +22,500 +12,000 +12,000 +15,000 +2,750 +6,000 +23,750 +4,585 +16
TOTAL, OPERATION OF INDIAN PROGRAMS  INDIAN LAND CONSOLIDATION INDIAN LAND CONSOLIDATION PROGRAM  TOTAL, INDIAN LAND CONSOLIDATION  LWCF TRIBAL LAND ACQUISITION  LWCF TRIBAL LAND ACQUISITION  TOTAL, LWCF TRIBAL LAND ACQUISITION  CONSTRUCTION  PUBLIC SAFETY & JUSTICE CONSTRUCTION  Facilities Replacement/New Construction  Employee Housing  Facilities Improvement & Repair  Fire Safety Coordination  Fire Protection  Total, PUBLIC SAFETY & JUSTICE CONSTRUCTION  RESOURCES MANAGEMENT CONSTRUCTION  RESOURCES MANAGEMENT CONSTRUCTION  Inrigation Project Construction:  Navajo Indian Irrig. Project  Irrigation Projects-Rehabilitation	1,820,334 7,000 7,000 30,500 4,494 9,372 171 3,274 47,811 28,710 3,414 25,296	3,500 8,000 8,000 33,500 4,744 9,872 171 3,274 51,561 28,716 3,420 25,296	+25 +16 +16 +9	+19,820	+281,857 +22,500 +22,500 +12,000 +12,000 +15,000 +2,750 +6,000 +23,750	30,500 30,500 12,000 12,000 48,500 7,494 15,872 1711 3,274 75,311	+350,639 +22,500 +22,500 +12,000 +12,000 +15,000 +2,750 +6,000 +23,750 +4,585 +16 +4,569
TOTAL, OPERATION OF INDIAN PROGRAMS  INDIAN LAND CONSOLIDATION INDIAN LAND CONSOLIDATION PROGRAM  TOTAL, INDIAN LAND CONSOLIDATION  LWCF TRIBAL LAND ACQUISITION  LWCF TRIBAL LAND ACQUISITION  TOTAL, LWCF TRIBAL LAND ACQUISITION  CONSTRUCTION  PUBLIC SAFETY & JUSTICE CONSTRUCTION  Facilities Replacement/New Construction Employee Housing  Facilities Improvement & Repair Fire Safety Coordination Fire Protection  Total, PUBLIC SAFETY & JUSTICE CONSTRUCTION  RESOURCES MANAGEMENT CONSTRUCTION  Infigation Project Construction:  Navajo Indian Irrig, Project Irrigation Project S-Rehabilitation  Engineering & Supervision	1,820,334 7,000 7,000 30,500 4,494 9,372 171 3,274 47,811 28,710 3,414 25,296 2,706	1,906,998 8,000 8,000 33,500 4,744 9,872 171 3,274 51,561 28,716 3,420 25,296 2,758	+25 +16	+19,820	+281,857 +22,500 +22,500 +12,000 +12,000 +15,000 +2,750 +6,000 +23,750	30,500 30,500 12,000 12,000 48,500 7,494 15,872 171 3,274 75,311 3,436 29,865 29,865 2,815	+350,639 +22,500 +22,500 +12,000 +12,000 +15,000 +2,750 +6,000 +23,750 +4,585 +16
TOTAL, OPERATION OF INDIAN PROGRAMS  INDIAN LAND CONSOLIDATION INDIAN LAND CONSOLIDATION PROGRAM  TOTAL, INDIAN LAND CONSOLIDATION  LWCF TRIBAL LAND ACQUISITION  LWCF TRIBAL LAND ACQUISITION  TOTAL, LWCF TRIBAL LAND ACQUISITION  CONSTRUCTION  PUBLIC SAFETY & JUSTICE CONSTRUCTION  Facilities Replacement/New Construction  Employee Housing  Facilities Improvement & Repair  Fire Safety Coordination  Fire Protection  Total, PUBLIC SAFETY & JUSTICE CONSTRUCTION  RESOURCES MANAGEMENT CONSTRUCTION  RESOURCES MANAGEMENT CONSTRUCTION  Inrigation Project Construction:  Navajo Indian Irrig. Project  Irrigation Projects-Rehabilitation	1,820,334 7,000 7,000 30,500 4,494 9,372 171 3,274 47,811 28,710 3,414 25,296	3,500 8,000 8,000 33,500 4,744 9,872 171 3,274 51,561 28,716 3,420 25,296	+25 +16 +16 +9	+19,820	+281,857 +22,500 +22,500 +12,000 +12,000 +15,000 +2,750 +6,000 +23,750	30,500 30,500 12,000 12,000 48,500 7,494 15,872 1711 3,274 75,311	+350,639 +22,500 +22,500 +12,000 +12,000 +15,000 +23,750 +4,585 +16 +4,569 +57
TOTAL, OPERATION OF INDIAN PROGRAMS  INDIAN LAND CONSOLIDATION INDIAN LAND CONSOLIDATION PROGRAM  TOTAL, INDIAN LAND CONSOLIDATION  LWCF TRIBAL LAND ACQUISITION  LWCF TRIBAL LAND ACQUISITION  TOTAL, LWCF TRIBAL LAND ACQUISITION  CONSTRUCTION  PUBLIC SAFETY & JUSTICE CONSTRUCTION  Facilities Replacement/New Construction  Employee Housing  Facilities Inprovement & Repair  Fire Safety Coordination  Fire Protection  Total, PUBLIC SAFETY & JUSTICE CONSTRUCTION  RESOURCES MANAGEMENT CONSTRUCTION  Irrigation Project Construction:  Navajo Indian Irrig. Project  Irrigation Project Construction:  Navajo Indian Irrig. Project  Irrigation Projects Rehabilitation  Engineering & Supervision  Survey & Design	30,500 7,000 30,500 4,494 9,372 171 3,274 47,811 28,710 3,414 25,296 2,706	1,906,998 8,000 8,000 33,500 4,744 9,872 171 3,274 51,561 28,716 3,420 25,296 2,758 1,016	+25 +16 +16 +9 +57	+19,820	+281,857 +22,500 +22,500 +12,000 +12,000 +15,000 +2,750 +6,000 +23,750	30,500 30,500 12,000 12,000 48,500 7,494 15,872 171 171 3,274 75,311 3,436 29,865 2,815 1,016	+350,639 +22,500 +22,500 +12,000 +12,000 +15,000 +2,750 +6,000 +23,750 +4,585 +16 +4,569
TOTAL, OPERATION OF INDIAN PROGRAMS  INDIAN LAND CONSOLIDATION INDIAN LAND CONSOLIDATION PROGRAM  TOTAL, INDIAN LAND CONSOLIDATION  LWCF TRIBAL LAND ACQUISITION  TOTAL, LWCF TRIBAL LAND ACQUISITION  CONSTRUCTION  PUBLIC SAFETY & JUSTICE CONSTRUCTION Facilities Replacement/New Construction  Employee Housing Facilities Improvement & Repair  Fire Safety Coordination  Fire Protection  Total, PUBLIC SAFETY & JUSTICE CONSTRUCTION  RESOURCES MANAGEMENT CONSTRUCTION  Irrigation Project Construction:  Navajo Indian Irrig. Project  Irrigation Projects-Rehabilitation Engineering & Supervision  Survey & Design  Federal Power Compliance [FERC] Damn Projects:  Safety of Dams	1,820,334 7,000 7,000 30,500 4,494 9,372 171 3,274 47,811 28,710 3,414 25,296 1,016 665 40,963 34,689	1,906,998 8,000 8,000 33,500 4,744 9,872 171 3,274 51,561 28,716 3,420 25,296 2,758 1,016 671 42,052 34,778	+25 +16 +9 +57 +9 +146 +130	+19,820	+281,857 +22,500 +22,500 +12,000 +15,000 +27,50 +6,000 +23,750 +4,560 +10,341	30,500 30,500 12,000 12,000 48,500 7,494 15,872 171 171 3,274 75,311 3,436 29,865 2,815 1,016 680 680 52,539 34,908	+350,639 +22,500 +12,000 +12,000 +15,000 +23,750 +6,000 +23,750 +4,585 +16 +4,569 +57 +9 +10,487 +130
TOTAL, OPERATION OF INDIAN PROGRAMS  INDIAN LAND CONSOLIDATION INDIAN LAND CONSOLIDATION PROGRAM  TOTAL, INDIAN LAND CONSOLIDATION  LWCF TRIBAL LAND ACQUISITION  LWCF TRIBAL LAND ACQUISITION  TOTAL, LWCF TRIBAL LAND ACQUISITION  CONSTRUCTION  PUBLIC SAFETY & JUSTICE CONSTRUCTION  Facilities Replacement/New Construction Employee Housing  Facilities Improvement & Repair  Fire Safety Coordination  Fire Safety Coordination  Total, PUBLIC SAFETY & JUSTICE CONSTRUCTION  RESOURCES MANAGEMENT CONSTRUCTION  Irrigation Project Construction:  Navajo Indian Irrig. Project Irrigation Project Construction  Survey & Design  Federal Power Compliance [FERC]  Dam Projects:  Safety of Dams  Dam Maintenance	1,820,334 7,000 7,000 7,000 30,500 4,494 9,372 171 3,274 47,811 28,710 3,414 25,296 2,706 1,016 665 40,963 34,689 6,274	33,500 8,000 8,000 33,500 4,744 9,872 171 3,274 51,561 28,716 3,420 25,258 1,016 6711 42,052 34,778 7,274	+25 +166 +19 +57 +146 +130 +161	+19,820	+281,857 +22,500 +22,500 +12,000 +12,000 +15,000 +2,750 +6,000 +4,560 +4,560 +10,341 +10,341	30,500 30,500 12,000 12,000 48,500 7,494 15,872 1711 3,274 75,311 33,301 29,865 2,815 1,016 680 52,539 34,908 17,631	+350,639 +22,500 +12,000 +12,000 +12,000 +15,000 +23,750 +6,000 +4,585 +16 +4,669 +57 +9 +10,487 +130 +13,67 +130 +13,67 +130 +13,67 +130 +13,67 +130 +13,67 +130 +13,67 +130 +13
TOTAL, OPERATION OF INDIAN PROGRAMS  INDIAN LAND CONSOLIDATION INDIAN LAND CONSOLIDATION PROGRAM  TOTAL, INDIAN LAND CONSOLIDATION  LWCF TRIBAL LAND ACQUISITION  TOTAL, LWCF TRIBAL LAND ACQUISITION  CONSTRUCTION  PUBLIC SAFETY & JUSTICE CONSTRUCTION Facilities Replacement/New Construction  Employee Housing Facilities Improvement & Repair  Fire Safety Coordination  Fire Protection  Total, PUBLIC SAFETY & JUSTICE CONSTRUCTION  RESOURCES MANAGEMENT CONSTRUCTION  Irrigation Project Construction:  Navajo Indian Irrig. Project  Irrigation Projects-Rehabilitation Engineering & Supervision  Survey & Design  Federal Power Compliance [FERC] Damn Projects:  Safety of Dams	1,820,334 7,000 7,000 30,500 4,494 9,372 171 3,274 47,811 28,710 3,414 25,296 1,016 665 40,963 34,689	1,906,998 8,000 8,000 33,500 4,744 9,872 171 3,274 51,561 28,716 3,420 25,296 2,758 1,016 671 42,052 34,778	+25 +16 +9 +57 +9 +146 +130	+19,820	+281,857 +22,500 +22,500 +12,000 +15,000 +27,50 +6,000 +23,750 +4,560 +10,341	30,500 30,500 12,000 12,000 48,500 7,494 15,872 171 171 3,274 75,311 3,436 29,865 2,815 1,016 680 680 52,539 34,908	+350,639 +22,500 +12,000 +12,000 +15,000 +23,750 +6,000 +23,750 +4,585 +16 +4,569 +57 +9 +10,487 +130
TOTAL, OPERATION OF INDIAN PROGRAMS  INDIAN LAND CONSOLIDATION INDIAN LAND CONSOLIDATION PROGRAM  TOTAL, INDIAN LAND CONSOLIDATION  LWCF TRIBAL LAND ACQUISITION  LWCF TRIBAL LAND ACQUISITION  TOTAL, LWCF TRIBAL LAND ACQUISITION  CONSTRUCTION  PUBLIC SAFETY & JUSTICE CONSTRUCTION  Facilities Replacement/New Construction Employee Housing  Facilities Improvement & Repair  Fire Safety Coordination  Fire Safety Coordination  Total, PUBLIC SAFETY & JUSTICE CONSTRUCTION  RESOURCES MANAGEMENT CONSTRUCTION  Irrigation Project Construction:  Navajo Indian Irrig. Project Irrigation Project Construction  Survey & Design  Federal Power Compliance [FERC]  Dam Projects:  Safety of Dams  Dam Maintenance	1,820,334 7,000 7,000 7,000 30,500 4,494 9,372 171 3,274 47,811 28,710 3,414 25,296 2,706 1,016 665 40,963 34,689 6,274	33,500 8,000 8,000 33,500 4,744 9,872 171 3,274 51,561 28,716 3,420 25,258 1,016 6711 42,052 34,778 7,274	+25 +166 +19 +57 +146 +130 +161	+19,820	+281,857 +22,500 +22,500 +12,000 +12,000 +15,000 +2,750 +6,000 +4,560 +4,560 +10,341 +10,341	30,500 30,500 12,000 12,000 48,500 7,494 15,872 1711 3,274 75,311 33,301 29,865 2,815 1,016 680 52,539 34,908 17,631	+350,639 +22,500 +12,000 +12,000 +12,000 +15,000 +23,750 +6,000 +4,585 +16 +4,669 +57 +9 +10,487 +130 +13,67 +130 +13,67 +130 +13,67 +130 +13,67 +130 +13,67 +130 +13,67 +130 +13
INDIAN LAND CONSOLIDATION INDIAN LAND CONSOLIDATION PROGRAM TOTAL, INDIAN LAND CONSOLIDATION PROGRAM TOTAL, INDIAN LAND CONSOLIDATION LWCF TRIBAL LAND ACQUISITION LWCF TRIBAL LAND ACQUISITION TOTAL, LWCF TRIBAL LAND ACQUISITION  CONSTRUCTION PUBLIC SAFETY & JUSTICE CONSTRUCTION Facilities Replacement/New Construction Employee Housing Facilities Improvement & Repair Fire Safety Coordination Fire Protection Total, PUBLIC SAFETY & JUSTICE CONSTRUCTION RESOURCES MANAGEMENT CONSTRUCTION Ingigation Project Construction: Navajo Indian Irrig. Project Irrigation Projects Rehabilitation Engineering & Supervision Survey & Design Federal Power Compliance [FERC] Dam Projects: Safety of Dams Dam Maintenance Total, RESOURCES MANAGEMENT CONSTRUCTION	1,820,334 7,000 7,000 7,000 30,500 4,494 9,372 171 3,274 47,811 28,710 3,414 25,296 2,706 1,016 665 40,963 34,689 6,274	33,500 8,000 8,000 33,500 4,744 9,872 171 3,274 51,561 28,716 3,420 25,258 1,016 6711 42,052 34,778 7,274	+25 +166 +19 +57 +146 +130 +161	+19,820	+281,857 +22,500 +22,500 +12,000 +12,000 +15,000 +2,750 +6,000 +4,560 +4,560 +10,341 +10,341	30,500 30,500 12,000 12,000 48,500 7,494 15,872 1711 3,274 75,311 33,301 29,865 2,815 1,016 680 52,539 34,908 17,631	+350,639 +22,500 +12,000 +12,000 +15,000 +2,750 +6,000 +23,750 +4,585 +16 +4,585 +16 +4,587 +130 +10,487 +130 +10,487 +130 +15,138
INDIAN LAND CONSOLIDATION INDIAN LAND CONSOLIDATION PROGRAM TOTAL, INDIAN LAND CONSOLIDATION PROGRAM TOTAL, INDIAN LAND CONSOLIDATION LWCF TRIBAL LAND ACQUISITION TOTAL, LWCF TRIBAL LAND ACQUISITION  CONSTRUCTION PUBLIC SAFETY & JUSTICE CONSTRUCTION Facilities Replacement/New Construction Employee Housing Facilities Improvement & Repair Fire Safety Coordination Fire Protection Total, PUBLIC SAFETY & JUSTICE CONSTRUCTION  RESOURCES MANAGEMENT CONSTRUCTION Irrigation Project Construction: Navajo Indian Irrig. Project Irrigation Project Rehabilitation Engineering & Supervision Survey & Design Federal Power Compliance [FERC] Dam Projects: Safety of Dams Dam Maintenance Total, RESOURCES MANAGEMENT CONSTRUCTION OTHER PROGRAM CONSTRUCTION OTHER PROGRAM CONSTRUCTION	1,820,334 7,000 7,000 7,000 30,500 4,494 9,372 1711 3,274 47,811 28,710 3,414 25,296 40,665 40,663 40,663 6,274 74,060	1,906,998 8,000 8,000 8,000 4,744 9,872 1711 3,274 51,561 28,716 671 42,052 34,778 7,274 75,213	+25 +16 +9 +57 +9 +146 +130 +16 +237		+281,857 +22,500 +12,000 +12,000 +15,000 +23,750 +4,560 +4,560 +10,341 +10,341 +14,901 +6,763	30,500 30,500 12,000 12,000 48,500 7,494 15,872 171 3,274 75,311 3,436 29,865 2,815 1,016 680 52,539 34,908 17,631 90,351	+350,639 +22,500 +12,000 +12,000 +15,000 +23,750 +6,000 +23,750 +4,585 +16 +4,569 +57 +9 +10,487 +130 +10,357 +15,138
INDIAN LAND CONSOLIDATION INDIAN LAND CONSOLIDATION INDIAN LAND CONSOLIDATION PROGRAM TOTAL, INDIAN LAND CONSOLIDATION  LWCF TRIBAL LAND ACQUISITION LWCF TRIBAL LAND ACQUISITION  TOTAL, LWCF TRIBAL LAND ACQUISITION  CONSTRUCTION PUBLIC SAFETY & JUSTICE CONSTRUCTION Facilities Replacement/New Construction Employee Housing Facilities Improvement & Repair Fire Safety Coordination Fire Safety Coordination Fire Protection  Total, PUBLIC SAFETY & JUSTICE CONSTRUCTION  RESOURCES MANAGEMENT CONSTRUCTION  Irrigation Project Construction: Navajo Indian Irrig. Project Irrigation Projects-Rehabilitation Engineering & Supervision Survey & Design Federal Power Compliance [FERC] Dam Projects: Safety of Dams Dam Maintenance Total, RESOURCES MANAGEMENT CONSTRUCTION  OTHER PROGRAM CONSTRUCTION  OTHER PROGRAM CONSTRUCTION  Telecommunications Improvement & Repair Facilities/Quarters Improvement & Repair Facilities/Quarters Improvement & Repair Facilities/Quarters Improvement & Repair Facilities/Quarters Improvement & Repair	1,820,334 7,000 7,000 7,000 30,500 4,494 9,372 171 3,274 47,811 28,710 3,414 25,296 2,706 1,016 665 40,963 3,469 6,274 74,060	33,500 8,000 8,000 33,500 4,744 9,872 171 3,274 51,561 28,716 3,420 25,296 2,758 1,016 6711 42,052 34,778 75,213	+25 +166 +19 +57 +146 +130 +161	+19,820	+281,857  +22,500  +22,500  +12,000  +12,000  +15,000  +2,750  +6,000  +4,560  +4,560  +10,341  +10,341  +14,901  +6,763  +750	30,500 30,500 12,000 12,000 48,500 7,494 15,872 1711 3,274 75,311 3,3301 3,436 29,865 2,815 1,016 680 52,539 34,908 17,631 90,351 2,419 11,382 10,351	+350,639 +22,500 +12,000 +12,000 +12,000 +15,000 +2,750 +6,000 +23,750 +4,885 +6,600 +13,600 +13,600 +13,600 +13,600 +15,60
INDIAN LAND CONSOLIDATION INDIAN LAND CONSOLIDATION PROGRAM TOTAL, INDIAN LAND CONSOLIDATION PROGRAM TOTAL, INDIAN LAND CONSOLIDATION  LWCF TRIBAL LAND ACQUISITION TOTAL, LWCF TRIBAL LAND ACQUISITION  CONSTRUCTION PUBLIC SAFETY & JUSTICE CONSTRUCTION Facilities Replacement/New Construction Employee Housing Facilities Improvement & Repair Fire Safety Coordination Fire Protection Total, PUBLIC SAFETY & JUSTICE CONSTRUCTION  RESOURCES MANAGEMENT CONSTRUCTION  RESOURCES MANAGEMENT CONSTRUCTION Infigation Project Construction: Navajo Indian Irrig, Project Irrigation Project Sehabilitation Engineering & Supervision Survey & Design Federal Power Compliance (FERC) Dam Projects: Safety of Dams Dam Maintenance Total, RESOURCES MANAGEMENT CONSTRUCTION  OTHER PROGRAM CONSTRUCTION  Telecommunications Improvement & Repair Facilities/Quarters Improvement & Repair [F Pek Water System]	1,820,334 7,000 7,000 30,500 4,494 9,372 171 3,274 47,811 28,710 1,016 665 40,963 34,689 6,274 74,060 1,419 4,069 19,410 19,410	1,906,998 8,000 8,000 8,000 33,500 4,744 9,872 171 3,274 51,561 28,716 3,420 25,296 2,758 1,016 671 42,052 34,778 7,274 75,213	+25 +16 +9 +57 +9 +146 +130 +16 +237	-10,000	+281,857 +22,500 +12,000 +12,000 +15,000 +23,750 +4,560 +4,560 +10,341 +10,341 +14,901 +6,763	30,500 30,500 12,000 12,000 48,500 7,494 15,872 171 3,274 75,311 3,436 29,865 2,815 1,016 680 52,539 34,908 17,631 90,351	+350,639 +22,500 +12,000 +12,000 +15,000 +2,750 +6,000 +23,750 +4,585 +16 +4,585 +16 +4,587 +15,138 +10,487 +130 +10,487 +15,138
INDIAN LAND CONSOLIDATION INDIAN LAND CONSOLIDATION INDIAN LAND CONSOLIDATION INDIAN LAND CONSOLIDATION  LWCF TRIBAL LAND ACQUISITION  LWCF TRIBAL LAND ACQUISITION  LWCF TRIBAL LAND ACQUISITION  TOTAL, LWCF TRIBAL LAND ACQUISITION  CONSTRUCTION  PUBLIC SAFETY & JUSTICE CONSTRUCTION Facilities Replacement/New Construction  Employee Housing Facilities Improvement & Repair Fire Safety Coordination Fire Protection  Total, PUBLIC SAFETY & JUSTICE CONSTRUCTION  RESOURCES MANAGEMENT CONSTRUCTION  Irrigation Project Construction: Navajo Indian Irrig. Project Irrigation Projects-Rehabilitation Engineering & Supervision Survey & Design Federal Power Compliance [FERC] Dam Projects: Safety of Dams Dam Maintenance Total, RESOURCES MANAGEMENT CONSTRUCTION  OTHER PROGRAM CONSTRUCTION  Telecommunications Improvement & Repair Facilities/Quarters Improvement & Repair Construction Program Management [FL Peck Water System] [Water Satety & Santation]	1,820,334 7,000 7,000 7,000 30,500 4,494 9,372 171 3,274 47,811 28,710 3,414 25,296 2,706 1,016 665 40,963 3,469 6,274 74,060	33,500 8,000 8,000 33,500 4,744 9,872 171 3,274 51,561 28,716 3,420 25,296 2,758 1,016 6711 42,052 34,778 75,213	+25 +16 +9 +57 +9 +146 +130 +16 +237	-10,000 F-10,000	+281,857  +22,500  +22,500  +12,000  +12,000  +15,000  +2,750  +6,000  +4,560  +4,560  +10,341  +10,341  +14,901  +6,763  +750	30,500 30,500 12,000 12,000 48,500 7,494 15,872 171 113,274 75,311 33,301 680 52,539 34,908 17,631 90,351 11,382 10,351 11,382	+350,639 +22,500 +12,000 +12,000 +12,000 +15,000 +2,750 +6,000 +23,750 +4,585 +16 +4,589 +57 +9 +10,357 +15,138 +6,763 -9,146 [-32]
INDIAN LAND CONSOLIDATION INDIAN LAND CONSOLIDATION INDIAN LAND CONSOLIDATION PROGRAM TOTAL, INDIAN LAND CONSOLIDATION LWCF TRIBAL LAND ACQUISITION LWCF TRIBAL LAND ACQUISITION TOTAL, LWCF TRIBAL LAND ACQUISITION  CONSTRUCTION PUBLIC SAFETY & JUSTICE CONSTRUCTION Facilities Replacement/New Construction Employee Housing Facilities Improvement & Repair Fire Safety Coordination Fire Protection Total, PUBLIC SAFETY & JUSTICE CONSTRUCTION  RESOURCES MANAGEMENT CONSTRUCTION  Intigation Project Construction: Navajo Indian Irrig, Project Irrigation Project Construction: Navajo Indian Irrig, Project Irrigation Project Construction: Survey & Design Federal Power Compliance (FERC) Dam Projects: Safety of Dams Dam Maintenance Total, RESOURCES MANAGEMENT CONSTRUCTION  OTHER PROGRAM CONSTRUCTION Telecommunications Improvement & Repair Facilities/Quarters Improvement & Repair Facilities/Quarters Improvement & Repair Fizielities/Quarters Improvement & Repair Fizielities/Quarters Improvement & Repair Fizielities/Quarters Improvement E. Repair Fizielities/Quarters Improvement E. Repair	1,820,334 7,000 7,000 30,500 4,494 9,372 171 3,274 47,811 28,710 1,016 665 40,963 34,689 6,274 74,060 1,419 4,069 19,410 19,410	1,906,998 8,000 8,000 8,000 33,500 4,744 9,872 171 3,274 51,561 28,716 3,420 25,296 2,758 1,016 671 42,052 34,778 7,274 75,213	+25 +16 +9 +57 +9 +146 +130 +16 +237	-10,000	+281,857  +22,500  +22,500  +12,000  +12,000  +15,000  +2,750  +6,000  +4,560  +4,560  +10,341  +10,341  +14,901  +6,763  +750	30,500 30,500 12,000 12,000 48,500 7,494 15,872 1711 3,274 75,311 3,3301 3,436 29,865 2,815 1,016 680 52,539 34,908 17,631 90,351 2,419 11,382 10,351	+350,639 +22,500 +12,000 +12,000 +15,000 +2,750 +6,000 +23,750 +4,585 +16 +4,585 +16 +4,585 +17 +19 +10,487 +130 +10,357 +15,138
INDIAN LAND CONSOLIDATION INDIAN LAND CONSOLIDATION INDIAN LAND CONSOLIDATION PROGRAM TOTAL, INDIAN LAND CONSOLIDATION PROGRAM TOTAL, INDIAN LAND ACQUISITION LWCF TRIBAL LAND ACQUISITION WCF TRIBAL LAND ACQUISITION TOTAL, LWCF TRIBAL LAND ACQUISITION  CONSTRUCTION PUBLIC SAFETY & JUSTICE CONSTRUCTION Facilities Replacement/New Construction Employee Housing Facilities Improvement & Repair Fire Safety Coordination Fire Protection Total, PUBLIC SAFETY & JUSTICE CONSTRUCTION  RESOURCES MANAGEMENT CONSTRUCTION Irrigation Project Construction: Navajo Indian Irrig. Project Irrigation Project Achabilitation Engineering & Supervision Survey & Design Federal Power Compliance [FERC] Dam Projects: Safety of Dams Dam Maintenance Total, RESOURCES MANAGEMENT CONSTRUCTION  OTHER PROGRAM CONSTRUCTION Telecommunications Improvement & Repair Facilities/Quarters Improvement & Repair [Ft. Peck Water System] [Water Safety & Sanitation]	1,820,334 7,000 7,000 7,000 30,500 4,494 9,372 171 3,274 47,811 28,710 3,414 25,296 2,706 40,963 34,689 6,274 74,060 1,419 4,069 19,410 19,358 10,000	3,500 8,000 8,000 3,500 4,744 9,872 171 3,274 51,561 28,716 6711 42,052 34,778 7,274 75,213 2,419 4,619 19,497 13,445] 10,000	+25 +16 +16 +9 +57 +9 +146 +130 +16 +237	-10,000 F-10,000	+281,857  +22,500  +12,000  +12,000  +15,000  +2,750  +6,000  +4,560  +4,560  +10,341  +10,341  +14,901  +6,763  (*32)	30,500 30,500 12,000 12,000 48,500 7,494 15,872 1711 3,274 75,311 33,301 3,436 680 52,539 34,908 17,631 90,351 2,419 11,382 10,351 13,477 10,000	+350,639 +22,500 +12,000 +12,000 +15,000 +15,000 +2,750 +6,000 +4,585 +16 +4,585 +17 +130 +10,367 +15,138 +6,763 -9,146 [-120,000] +10,0000 +10,000

TPA	CENTRAL	REGIONAL	OTHER PROGRAMS/ PROJECTS
15,830			
7,942			
	50,724		
	3,093		
	3,093		
23,772	53,817		
	23,213		
	13,583		
18,417	3,922	3,605	
18,417			
	3,922		
44.555	04.000	3,605	
14,555 14,555	34,380	15,890	
14,555	34,380		
	34,300	15,890	
	816	2,501	
	816	2,001	
		2,501	
		,	53,821
	25,747		
	12,593		
	13,154		
			20,038
			4,740
	05.440		15,298
	25,416 45,473		
32,972	172,550	21,996	73,859
32,312	172,550	21,550	13,003
945,945	269,010	78,500	964,182

Includes Funding Available To Tribes (Y/N)

### BUREAU OF INDIAN AFFAIRS BUDGET COMPARISON TABLE Dollars in Thousands (\$000)

ACCOUNT ACTIVITY Sub Activity Program Element [Non-Add]	2022 Enacted	2023 Enacted	Fixed Costs	Internal Transfers	Program Changes	2024 President's Budget Request	CHANGE FROM 2023 ENACTED
INDIAN LAND & WATER CLAIM SETTLEMENTS & MISCELLA	ANEOUS PAYME	NTS TO IN	IDIANS				
LAND SETTLEMENTS							
White Earth Land Settlement Act (Adm.) (P.L. 99-264)	[625]	[625]				[625]	
MISCELLANEOUS PAYMENTS							
Truckee River Operating Agreement (P.L. 101-618)	[200]	[200]			[+151]	[351]	[+151]
UNALLOCATED <sup>2/</sup>	1,000	825			+151	976	+151
TOTAL, SETTLEMENTS/MISC. PAYMENTS	1,000	825			+151	976	+151
INDIAN GUARANTEED LOAN PROGRAM							
SUBSIDIES	10,204	11,204			+1,000	12,204	+1,000
PROGRAM MANAGEMENT	1,629	2,680	+77		+500	3,257	+577
TOTAL, INDIAN GUARANTEED LOAN PROGRAM	11,833	13,884	+77		+1,500	15,461	+1,577
CONTRACT SUPPORT COSTS ACCOUNT <sup>1/</sup>							
CONTRACT SUPPORT	232.985	404.029			+22.359	426.388	+22.359
INDIAN SELF-DETERMINATION FUND	5,000	5.000			, , , , ,	5.000	,
TOTAL, CONTRACT SUPPORT COSTS ACCOUNT	237,985	409,029			+22,359	431,388	+22,359
PAYMENTS for TRIBAL LEASES <sup>1/</sup>							
PAYMENTS for TRIBAL LEASES	24,066	55,432			+27,068	82,500	+27,068
TOTAL, PAYMENTS for TRIBAL LEASES	24,066	55,432			+27,068	82,500	+27,068
TOTAL, DIRECT FUNDS	2,248,987	2,547,477	+49,380	+19,820	+413,599	3,030,276	+482,799

Includes Funding Available To Tribes (Y/N)	TPA	CENTRAL	REGIONAL	OTHER PROGRAMS/ PROJECTS

#### Funding Availability Key:

2-Year	, , , , , , , , , , , , , , , , , , ,
No-Year [ir	ndividual programs identified in OIP]
Indefinite	

note in the second of funding authorities and distribution methodologies used for these programs, please visit the following links: 26 IAM 3. Distribution of Resources PDF

Attachments to 26 IAM 3. Distribution of Resources

 $<sup>^{\</sup>rm 2f}$  FY24 unallocated distribution is TBD, bracketed amounts show possible allocations.

Evaluation of Tribal Priority Allocations Distribution: Tribal Priority Allocations (TPA) fund basic Tribal services, such as Social Services, Job Placement and Training, Child Welfare, Natural Resources Management, and Tribal Courts. TPA gives Tribes the opportunity to further Indian self-determination by establishing their own priorities and reallocating Federal funds among programs in this budget category. The table below details the program changes to TPA in the FY 2024 budget

#### **Bureau of Indian Affairs Tribal Priority Allocations Summary**

Dollars in Thousands (\$000)

Tribal Priority Allocations	2022 Enacted	2023 Enacted	Fixed Costs (+/-)	Internal Transfers (+/-)	Program Changes (+/-)	2024 President's Budget Request	Change from 2023 (+/-)
INCREASES:							
TRIBAL GOVERNMENT							
Small Tribes Supplement (TPA)	7,000	7,002	-	-	+16,000	23,002	+16,000
Road Maintenance (TPA)*	37,400	39,190	+1,088	-	+11,000	51,278	+12,088
HUMAN SERVICES							
Social Services (TPA)	53,292	54,934	+1,352	-1,980	+25,200	79,506	+24,572
Indian Child Welfare Act (TPA)	17,313	17,848	+460	-945	+8,480	25,843	+7,995
Housing Program (TPA)*	11,736	12,219	+21	-280	+6,000	17,960	+5,741
TRUST - NATURAL RESOURCES MANAGEMENT							
Natural Resources (TPA)	14,250	16,903	+456	-1,918	+2,000	17,441	+538
Agriculture Program (TPA)	26,046	27,147	+1,091	-	+1,500	29,738	+2,591
Energy & Minerals Program (TPA)	4,298	4,426	+185	-	+2,000	6,611	+2,185
TRUST - REAL ESTATE SERVICES							
Probate (TPA)	13,529	14,140	+859	-	+1,400	16,399	+2,259
PUBLIC SAFETY & JUSTICE							
Tribal Courts (TPA)	43,169	71,770	+956	-24,669	+18,909	66,966	-4,804
COMMUNITY & ECONOMIC DEVELOPMENT							
Job Placement & Training (TPA)	13,401	13,759	+148	-77	+2,000	15,830	+2,071
Economic Development (TPA)	5,218	5,855	+87	-3,000	+5,000	7,942	
EXECUTIVE DIRECTION & ADMINISTRATIVE SER		-,,,,,		2,000	2,000	.,	
Executive Direction (TPA)	15,967	16,685	+614	-82	+1,200	18,417	+1,732
TOTAL, TPA PROGRAM INCREASES	262,619	301,878	+7,317	-32,951	+100,689	376,933	
OTHER:							
TRIBAL GOVERNMENT							
Aid to Tribal Government (TPA)	27,812	29,037	+1,240	-114	-	30,163	, .
Consolidated Tribal Gov't Program (TPA)	84,821	82,467	+2,761	+948	-	86,176	
Self Governance Compacts (TPA)	187,813	200,398	+10,789	+29,610	-	240,797	+40,399
New Tribes (TPA)	480	480	-	-480	-	-	-480
HUMAN SERVICES							
Welfare Assistance (TPA)	78,494	78,494	-	-	-	78,494	-
Human Services Tribal Design (TPA)	290	218	+4	-	-	222	+4
TRUST - NATURAL RESOURCES MANAGEMENT							
Forestry Program (TPA)	31,062	35,539	+1,083	-911	-	35,711	+172
Water Resources Program (TPA)	6,210	8,284	+116	-15	-	8,385	+101
Wildlife & Parks Program (TPA)	8,550	10,731	+164	+52	-	10,947	+216
TRUST - REAL ESTATE SERVICES							
Trust Services (TPA)	9,503	10,218	+282	+1	-	10,501	+283
RES Program (TPA)	36,934	38,331	+2,130	-135	-	40,326	+1,995
EQ Program (TPA)	4,932	5,007	+105	-	-	5,112	+105
Alaskan Native Programs (TPA)	1,499	1,521	+39	-	-	1,560	+39
Rights Protection (TPA)	4,180	4,281	+134	-32	-	4,383	+102
PUBLIC SAFETY & JUSTICE							
Fire Protection (TPA)	1,632	1,665	+67	-52	-	1,680	+15
EXECUTIVE DIRECTION & ADMINISTRATIVE SER						,	
Administrative Services (TPA)	13,571	13,864	+693	-2	-	14,555	+691
TOTAL, TPA PROGRAM OTHER	497,783	520,535	+19,607	+28,870	-	569,012	
TOTAL, TPA PROGRAMS	760,402	822,413	+26,924	-4,081	+100,689	945,945	+123,532

<sup>\*</sup>No-yr OIP

#### FY 2024 Fixed Costs Summary

Dollars in Thousands (\$000)

Bureau/Account	Change in Pay Days	CY2023 Pay Raise in FY2023 (One Qtr, 10/1 - 12/31)	CY2024 Pay Raise in FY2024 (Three Qtrs, 1/1 - 9/30)	Total FY 2024 Pay Raise	2024 FERS Employer Cont. Increase	Working Capital Fund	Workers Comp.	Unemployment Comp.	GSA and non-GSA Rent	FY 2024 Total Fixed Costs Budget
Operation of Indian Programs	3,516	9,965	34,359	44,324	312	1,839	-1,038	-	9	48,962
Operation of Indian Programs	1,510	4,280	14,756	19,036	311	1,839	-1,038	-	9	21,667
ASIA	174	492	1,698	2,190	1	-	-	-	-	2,365
OIP 638 Employees	1,832	5,193	17,905	23,098	-	-	-	-	-	24,930
Loan Program	6	16	55	71	-	-	-	-	-	77
Construction	25	71	245	316	-	-	-	-	-	341
Total, BIA	3,547	10,052	34,659	44,711	312	1,839	-1,038	-	9	49,380

Bureau of Indian Affairs Budget At A Glance Dollars in Thousands (\$000)	2022	2023		202	24	
ACCOUNT	2022	2023		20.		
ACTIVITY			Fixed	Internal	Program	
Sub Activity	Enacted	Enacted	Costs	Transfers	Changes	Request
Description			(+/-)	(+/-)	(+/-)	
OPERATION OF INDIAN PROGRAMS						
TRIBAL GOVERNMENT	355,424	368,988	+16,288	+30,105	+29,000	444,381
Small Tribes Supplement (TPA)	7,000	7,002	110,200	130,103	+16,000	23,002
Raises minimum base for eligible Tribes	7,000	7,002	-	-	[+16,000]	25,002
Road Maintenance (TPA)	37,400	39,190	+1,088		+11,000	51,278
Emergency maintenance and critical repairs	37,400	39,190	+1,000	-	[+11,000]	31,276
· ·	7,410	7,672	+334	+141		10,147
Regional Oversight	7,410	7,072	⊤334		+2,000	10,147
Additional awarding officials				[+141]	[+2,000]	
HUMAN SERVICES	164,310	166,985	+1,959	-3,205	+39,680	205,419
Social Services (TPA)	53,292	54,934	+1,352	-1,980	+25,200	79,506
Implement the Indian Child Protection Act					[+8,000]	
Expands SS Tiwahe Initiative					[+17,200]	
Indian Child Welfare Act (TPA)	17,313	17,848	+460	-945	+8,480	25,843
Expands Tiwahe Initiative-ICWA					[+7,480]	
Off-Reservation ICWA Awards					[+1,000]	
Housing Program (TPA)	11,736	12,219	+21	-280	+6,000	17,960
Expands Tiwahe Housing initiative					[+2,000]	
General increase allows for additional eligible applicants to be funded					[+4,000]	
TRUST - NATURAL RESOURCES MANAGEMENT	302,927	333,119	+4,897	-2,792	+50,633	385,857
Natural Resources (TPA)	14,250	16,903	+456	-1,918	+2,000	17,441
Supports co-management activities in coordination with Federal partners for improved management,	,	- /		,	[+2,000]	,
protection, and development of Indian lands and natural resource assets.					[ ,j	
Irrigation Operations & Maintenance	14,169	15,269	+158	_	+10,035	25,462
Supports mandatory payments associated with O&M activities across the portfolio of Irrigation projects and	,	-,			[+5,500]	-, -
support the National Irrigation Information Management System					[ / J	
Funding for operation and maintenance, including purchase of electric power, for the power system of the San					[+4,535]	
Carlos Irrigation Project (SCIP).					[ .,]	
Tribal Climate Resilience	31,971	34,991	+49	_	+13,000	48,040
Funding for Tribal Youth Corps and staffing to manage and implement program.	,	,			[+7,000]	,
Funding for Relocation Grants.					[+6,000]	
Integrated Resource Info Program	2,998	3,077	+122	_	+2,000	5,199
Support the development and implementation of an IA Spatial Data Strategy Plan.	_,	-,			[+2,000]	-,
Agriculture Program (TPA)	26,046	27,147	+1,091	_	+1,500	29,738
Field staff to promote co-stewardship, conservation, multiple use, and sustained yield management	20,010	,	1,000		[+1,500]	25,.00
Forestry Projects	29,215	30,478	+377	_	+2,000	32,855
Technical assistance and geospatial capacity, tools, training, and technical support to forest managers for	2>,210	20,170	,		[+2,000]	02,000
climate change vulnerability analysis, and adaptation planning tools.					[ . 2,000]	
Water Mgmt., Planning & PreDevelopment	9,592	10,142	+98	_	+1,000	11,240
Assist Tribes in data gathering of surface and sub-surface hydrology, drought management to support Indian	,,0,2	10,112	. 70		[+1,000]	11,240
water rights and claims.					[ 1,000]	
Fish, Wildlife & Parks Projects	11,956	12,968	+20	_	+1,000	13,988
rish, whulle & larks livjeets	11,530	12,700	120	-	11,000	13,700

Dollars in Thousands (\$000)	2022	2023	2024				
ACCOUNT			Fixed	Internal	Program		
ACTIVITY	Enacted	Enacted	Costs	Transfers	Changes	Request	
Sub Activity	Zilleteu	Zineteu	(+/-)	(+/-)	(+/-)	request	
Description Title 6			( · )	( ' )	` ′		
Staffing to provide scientific expertise and support to fish-producing Tribes for associated hatching, rearing,					[+1,000]		
and stocking programs and emerging micro- and macroclimate issues.  Energy & Minerals Program (TPA)	4,298	4,426	+185		+2,000	6,611	
Energy Strike Team to provide centralized renewable energy expertise and expedite resource development on	4,296	4,420	1103	-	[+2,000]	0,011	
Indian lands and funding to support Tribal Energy Resource Agreements.					[ 12,000]		
Energy & Minerals Projects	20,990	22,039	+128	_	+12,230	34,397	
Additional resources for technical assistance and document processing as well as additional grant funding for	,,,,,	,			[+12,230]	- 1,0 - 1	
Tribes related to renewable energy projects.					. , ,		
Central Oversight	3,443	3,507	+83	-	+1,868	5,458	
Increased staffing to provide experts in sciences and resource management as well as staffing for the oversight					[+1,868]		
and management of Bison programs.							
Regional Oversight	4,505	4,794	+175	-	+2,000	6,969	
Staffing at the field level to advance co-stewardship, natural resource management and bison management.					[+2,000]		
TRUST - REAL ESTATE SERVICES	150,190	159,003	+6,022	+9,150	+27,055	201,230	
Probate (TPA)	13,529	14,140	+859	-	+1,400	16,399	
Additional probate staff to increase productivity to 4,500 cases prepared and submitted to OHA annually.					[+1,400]		
Office of Hearings & Appeals	_	_	+387	+7,096	+1,181	8,664	
Transfer of program to better align with Probate and increased funding to improve case processing to 4,500 cases annually by establishing Judge units.				,	[+1,181]	,	
Land Acquisitions	-	-	-	+2,000	+10,000	12,000	
Funding is necessary to support the program in acquiring land for Landless and land limited Tribes					[+10,000]		
EQ Projects	24,745	27,900	+273	-	+10,624	38,797	
Increased staffing at the field level across all regions for monitoring and compliance and funding to support remedial clean up and restoration activities at hazardous contaminated sites.					[+10,624]		
Central Oversight	3,389	3,501	+144	-	+1,874	5,519	
Creates a new Office of Indigenous Communication and Technology to support Tribal efforts to increase broadband access and licensing for broadband spectrum frequencies, and to advance other critical infrastructure investments.					[+1,874]		
Regional Oversight	11,515	13,250	+432	+135	+1,976	15,793	
Supports additional Realty staff at Trust field locations to manage increased infrastructure development document processing to ensure leasing, ROW, and other approval processes are completed timely.					[+1,976]		
PUBLIC SAFETY & JUSTICE	546,280	579,725	+12,942	-24,166	+73,283	641,784	
Criminal Investigations & Police Services	297,676	274,152	+6,662	-	+35,524	316,338	
Enables additional 'boots on the ground', Tribal and direct service					[+33,524]		
Enhances functions within the Professional Standards Directorate	112.260	126.224	.2.510		[+2,000]	154 500	
Detention/Corrections [Juvenile Detention Center Education]	113,369	136,324	+3,719	+555	+14,000	154,598	
Transfer of Juvenile Detention Center Education from BIE.	[0]	[0]	[0]	[+555] [+555]		[555]	
Operational needs - Allows for additional federal FTE and Tribal positions				[ 1000]	[+14,000]		

Bureau o	Indian	<b>Affairs</b>	Budget	At A	Glance
----------	--------	----------------	--------	------	--------

Dollars in Thousands (\$000)	2022	2023		24		
ACCOUNT			E: 1	T 4 1	n	
ACTIVITY	E4J	E4-4	Fixed	Internal	Program	D
Sub Activity	Enacted	Enacted	Costs	Transfers	Changes	Request
Description			(+/-)	(+/-)	(+/-)	
Tribal Justice Support	30,809	34,836	+35	-	+1,850	36,721
Expands Tiwahe Healing to Wellness Courts program					[+1,850]	
Law Enforcement Program Management	7,092	7,391	+492	-	+1,000	8,883
Expands the Emergency Management Program by adding Regional Emergency Managers and Crisis					[+1,000]	
Communications Managers to support field operations with emergency incidents						
Facilities Operations & Maintenance	18,913	19,579	+329	-	+2,000	21,908
Addresses the rising cost of operating PS&J facilities					[+2,000]	
Tribal Courts (TPA)	43,169	71,770	+956	-24,669	+18,909	66,966
Includes internal transfers of McGirt funding to Office of Self-Governance for Title IV tribes.				[-24,669]		
Addresses Courts Operations & Maintenance rising costs					[+3,000]	
Funds Navajo Nation v. US court finding					[+15,000]	
Addresses operational needs of Tribal courts					[+909]	
COMMUNITY & ECONOMIC DEVELOPMENT	29,353	31,172	+318	-77	+46,176	77,589
Job Placement & Training (TPA)	13,401	13,759	+148	-77	+2,000	15,830
Provides training for Tribal clean energy development					[+2,000]	
Economic Development (TPA)	5,218	5,855	+87	-3,000	+5,000	7,942
Transfer of Indian Business Incubator Program to new Economic Development Projects line.				[-3,000]		
Economic Development - establishes new Tiwahe Initiative Economic Development component					[+5,000]	
Economic Development Projects	-	-	-	+13,724	+37,000	50,724
Transfer of programs from Economic Development (TPA) and Central Oversight to Economic Development				[+13,724]		
Projects line						
Indian Business Incubator Program (IBIP) - increases funding for incubator programs					[+500]	
Econ Dev Grant Program (NABDI) - funds additional Economic Development awards					[+4,000]	
Tribal Broadband Grants - establishes funding for Broadband planning and implementation					[+5,000]	
Language Immersion Program - expands Native language program to new Tribes; funds grants and technical					[+27,500]	
assistance						
Central Oversight	10,734	11,558	+83	-10,724	+2,176	3,093
Transfer of programs from Central Oversight to Economic Development Projects line				[-10,724]		
Funds salaries and admin support for effective administration of grant programs					[+2,176]	
EXECUTIVE DIRECTION & ADMINISTRATIVE SERVICES	270,600	263,766	+6,536	+10,805	+20,270	301,377
Assistant Secretary Support	19,409	19,409	+417		+3,387	23,213
Administrative staff and operations support					[+1,812]	
Justice40 Coordinator					[+225]	
Establish a Strategic Partnerships Office					[+500]	
White House Council on Native American Affairs support					[+850]	
Office of Subsistence Management	_	_	+294	+10,789	+2,500	13,583
Transfer of Office of Subsistence Management (OSM) from U.S. Fish and Wildlife Service to the Assistant			_, .	[+10,789]	-,- 00	,- 30
Secretary of Indian Affairs				[ -3,, 3,]		
Additional reources for OSM to support the Fisheries Resource Management Program and the Wildlife					[+2,500]	
Resource Management Program					F ,J	

Dollars in Thousands (\$000)	2022	2023		2024			
ACCOUNT ACTIVITY Sub Activity Description	Enacted	Enacted	Fixed Costs (+/-)	Internal Transfers (+/-)	Program Changes (+/-)	Request	
Executive Direction (TPA)	15,967	16,685	+614	-82	+1,200	18,417	
Supports staff & resources for Regional Directors and Agencies.					[+1,200]		
Executive Direction (Central)	1,885	1,918	+54	-	+1,950	3,922	
Supports the Chief Data Officer, Diversity, and the establishment of a Program Integration Office					[+1,950]		
Administrative Services (Central)	24,553	24,627	+758	-	+8,995	34,380	
Supports additional resources for additional 105(l) staff and Budget staff.					[+8,995]		
Administrative Services (Regional)	14,716	14,716	+681	-	+493	15,890	
Supports Regional adminsitrative servcices for facilities management, property management, and safety management					[+493]		
Information Resources Technology	51,947	52,337	+739	_	+745	53,821	
Increases website staffing capacity.	,	<i>'</i>			[+745]	Ź	
Human Resources	10,835	10,995	+598	_	+1,000	12,593	
Supports training, recruitment, and hiring needed to address the proposed transfer of the Office of Hearings and Appeals and the Office of Subsistence Management to Indian Affairs	,	,			[+1,000]	,	
SPECIAL INITIATIVES	1,250	4,240	-	_	-4,240	_	
OJS-AK Native Justice Center	1,000	3,000	_	-	-3,000	_	
InterTribal Buffalo Council	-	575	-	-	-575	-	
LBar Ranch	-	665	-	-	-665	-	
TOTAL, OPERATION OF INDIAN PROGRAMS	1,820,334	1,906,998	+48,962	+19,820	+281,857	2,257,637	
INDIAN LAND CONSOLIDATION							
Indian Land Consolidation Program	7,000	8,000	-	-	+22,500	30,500	
Provides core staff to continue land consolidation efforts and the purchasing of fractional interest at 5 locations.					[+22,500]		
TOTAL, INDIAN LAND CONSOLIDATION	7,000	8,000	-	-	+22,500	30,500	
LWCF TRIBAL LAND ACQUISITION							
LWCF Tribal Land Acquisition		-	-	-	+12,000	12,000	
Support Tribal land acquisition for conservation and outdoor recreation purposes.					[+12,000]		
TOTAL, LWCF TRIBAL LAND ACQUISITION	-	-	-	-	+12,000	12,000	
CONSTRUCTION							
PUBLIC SAFETY & JUSTICE CONSTRUCTION	47,811	51,561	-	-	+23,750	75,311	
Facilities Replacement/New Construction	30,500	33,500	-	-	+15,000	48,500	
Supports construction of additional replacement facilities, which are currently experiencing rapidly growing costs due to nationwide industry factors.					[+15,000]		
Employee Housing	4,494	4,744	-	-	+2,750	7,494	
Enables construction of additional housing units; Strengthens ability to construct affordable and habitable					[+2,750]		

housing, which is a primary incentive for recruitment and retention of PS&J personnel in Indian country.

Dollars in Thousands (\$000)	2022	2023		202	24	
ACCOUNT ACTIVITY Sub Activity Description	Enacted	Enacted	Fixed Costs (+/-)	Internal Transfers (+/-)	Program Changes (+/-)	Request
Facilities Improvement & Repair	9,372	9,872	-	-	+6,000	15,872
Funds for additional minor improvement and repair projects and Site Assessment Capital Investment program					[+6,000]	
RESOURCES MANAGEMENT CONSTRUCTION	74,060	75,213	+237	-	+14,901	90,351
Irrigation Projects-Rehabilitation	25,296	25,296	+9	-	+4,560	29,865
Funding will support rehabilitation needs of the power system of the the San Carlos Irrigation Project.					[+4,560]	
Dam Maintenance	6,274	7,274	+16	-	+10,341	17,631
Expansion and ability to address non-routine maintenance activities and identified dam safety issues at high- risk program dams.					[+10,341]	
OTHER PROGRAM CONSTRUCTION	24,898	26,535	+104	-	+7,513	34,152
Facilities/Quarters Improvement & Repair	4,069	4,619	-	-	+6,763	11,382
Zero Emmission Vehicles					[+6,763]	
Construction Program Management	19,410	19,497	+104	-10,000	+750	10,35
Transfer of Water Safety & Sanitation funds to establish individual Sub Activity.				[-10,000]	F . 227	
Fully Fund Ft. Peck					[+32]	
Staffing Water Safety & Societation				+10,000	[+718]	10,000
Water Safety & Sanitation	-	-	-	[+10,000]	-	10,000
Transfer of funds from Construction Program Management -improvement and repair projects that address public health and safety compliance issues at BIA-owned drinking water and sanitation systems.				[+10,000]		
TOTAL, CONSTRUCTION	146,769	153,309	+341	-	+46,164	199,814
INDIAN LAND & WATER CLAIM SETTLEMENTS & MISCELLANEOUS PAYMENTS TO INDIANS						
LAND SETTLEMENTS: White Earth Land Settlement Act (Adm.)	[625]	[625]				[625
MISCELLANEOUS PAYMENTS:	[023]	[023]				[023
Truckee River Operating Agreement (TROA)	[200]	[200]			[+151]	[351
UNALLOCATED	1,000	825	_	_	+151	976
Misc Payment TROA need - includes BIA share of fees for the operation and maintenance of Boca Dam and	,				[+151]	
Reservoir					, ,	
TOTAL, SETTLEMENTS/MISC PAYMENTS	1,000	825	-	-	+151	976
INDIAN GUARANTEED LOAN PROGRAM						
SUBSIDIES	10,204	11,204	-	-	+1,000	12,204
Supports additional guaranteed and insured loan subsidies					[+1,000]	
PROGRAM MANAGEMENT	1,629	2,680	+77	-	+500	3,257
Credit Staffing - Allows IA to hire staff to provide technical assistance to lenders and partners; increases					[+500]	
number of loan applications processed by bringing awareness to the program  TOTAL INDIAN CHARANTEED LOAN PROCESAM	11 022	12 004	. 77		11 500	15 471
TOTAL, INDIAN GUARANTEED LOAN PROGRAM	11,833	13,884	+77	-	+1,500	15,461

<b>Bureau of India</b>	n Affairs	Budget	At A	Glance
------------------------	-----------	--------	------	--------

Dollars in Thousands (\$000)	2022 2023 2024							
ACCOUNT ACTIVITY Sub Activity Description	Enacted	Enacted	Fixed Costs (+/-)	Internal Transfers (+/-)	Program Changes (+/-)	Request		
CURRENT MANDATORY		<u>.</u>						
CONTRACT SUPPORT COSTS ACCOUNT <sup>1/</sup>								
Contract Support	232,985	404,029	-	-	+22,359	426,388		
Fully fund Contract Support Costs					[+22,359]			
Indian Self-Determination Fund	5,000	5,000	-	-	-	5,000		
TOTAL, CONTRACT SUPPORT COSTS ACCOUNT	237,985	409,029	-	-	+22,359	431,388		
PAYMENTS FOR TRIBAL LEASES <sup>1/</sup>								
Payments for Tribal Leases	24,066	55,432	-	-	+27,068	82,500		
Based on the number of lease applications funded over the last two years, IA is projecting lease costs to increase by approximately 50% in 2024					[+27,068]			
TOTAL, PAYMENTS FOR TRIBAL LEASES	24,066	55,432	-	-	+27,068	82,500		
TOTAL, BUREAU OF INDIAN AFFAIRS DIRECT FUNDS	2,248,987	2,547,477	+49,380	+19,820	+413,599	3,030,276		

 $<sup>^{1/2} 2022 \</sup> Enacted \ reflects \ Current \ Actual; \ FY23 \ Enacted \ reflects \ FY23 \ Request; \ Requested \ as \ Current \ Mandatory \ in \ FY24.$ 

### **Bureau of Indian Affairs**

### **Employee Count by Grade**

(Total Employment)

F1 C	2022	2023	2024
Employee Count by Grade	Actuals	Estimate	Estimate
Executive Level V	0	0	0
SES	20	20	20
Subtotal	20	20	20
GS/GM -15	55	56	61
GS/GM -14	178	180	199
GS/GM -13	325	329	363
GS -12	517	522	578
GS -11	459	464	513
GS -10	10	10	11
GS - 9	327	331	365
GS - 8	109	110	122
GS - 7	342	346	382
GS - 6	203	205	227
GS - 5	273	276	305
GS - 4	157	159	175
GS - 3	55	56	61
GS - 2	17	17	19
GS - 1	2	2	2
Subtotal	3,029	3,063	3,383
Other Pay Schedule Systems	752	761	840
Total employment (actuals & estimates)	3,801	3,844	4,243

#### **Compliance with Section 403**

Section 403 of Pub.L. 117-328, Consolidated Appropriations Act, 2023, includes a requirement for disclosure of program assessments used to support Government-wide, departmental, or agency initiatives or general operations. The general provision states:

SEC. 403. The amount and basis of estimated overhead charges, deductions, reserves, or holdbacks, including working capital fund charges, from programs, projects, activities and subactivities to support government-wide, departmental, agency, or bureau administrative functions or headquarters, regional, or central operations shall be presented in annual budget justifications and subject to approval by the Committees on Appropriations of the House of Representatives and the Senate. Changes to such estimates shall be presented to the Committees on Appropriations for approval.

#### **Burden Rate on Reimbursable Contract and Agreements**

The Office of Management and Budget (OMB) Circular A-25 and the Statement of Federal Financial Accounting Standards (SFFAS) No. 4 require Federal agencies to assess a burden rate (user charge) on reimbursable contracts and agreements, where agencies act in the capacity of a service provider. Beginning in FY 2007, Indian Affairs initiated the inclusion of a burden rate to be applied to all new reimbursable agreements initiated in FY 2007 and thereafter. The rate for each new fiscal year is recalculated and re-issued prior to the start of the new fiscal year.

Agreements requiring application of a burden assessment rate include all reimbursable agreements, with certain exceptions, between Indian Affairs (IA) and other Federal agencies, State, and local governments, the public, and other Department of the Interior agencies. Exceptions to the policy include reimbursable agreements that result in compacts, contracts, and grants awarded pursuant to 25 USC 5301 et seq. (Pub.L. 93-638 the Indian Self Determination and Education Assistance Act), and reimbursable agreements received under the authority of 25 U.S.C. 318a (Pub.L 70-520 The Federal Highway Act), as amended by 23 U.S.C. 202 (Pub.L. 112-141 Moving Ahead for Progress in the 21st Century Act and Pub.L.114-94 Fixing America's Surface Transportation Act of 2015). In addition, the burden rate does not apply to authority received from the Department of Education for programs operated through the Bureau of Indian Education (BIE) and to grants awarded to BIE by other Federal agencies or State institutions to support BIE programs, and funds received by BIE from State agencies for the administration of the Food Services Program. All funds received from a Tribal government are also exempt from the burden assessment.

Furthermore, the burden rate does not apply to Intra-agency/Inter-agency Personnel Agreements established to detail an IA employee to another Federal, State, local or Tribal government, nor does it apply to emergency supplemental agreements and Wildfire Management-Fire Suppression reimbursements. Finally, construction agreements for the benefit of a Tribe/school, cost shared administrative support agreements, travel expenses or award payments to an IA employee are exempt from the burden rate assessment as well as TAAMS related efforts, i.e., trainings, program enhancements, program support.

#### **Program Assessments**

In FY 2024, IA may assess no more than 1.5 percent to programs within the Operation of Indian Programs and Operation of Indian Education Programs accounts for certain administrative costs that support emergent, unfunded government-wide, departmental, and IA efforts performed at regional or central offices such as direct lease shortfalls, union representation/labor relations, ethics program support, and common use charges.

#### **Department of the Interior Working Capital Fund Charges and Deductions**

The following table summarizes data for collections paid to the Department under the Working Capital Fund (WCF) centralized and direct billings.

# WORKING CAPITAL FUND BILLING FY 2024 President's Budget INDIAN AFFAIRS

(\$ in thousands)

	2	023 Estimate	2	2024 Estimate					
Activity	Central	Direct	TOTAL	Central	Direct	TOTAL			
OS Shared Services	2,587.9	45.7	2,633.6	2,761.7	20.1	2,781.8			
OS Activities	6,664.6	5,274.1	11,938.7	8,068.8	3,030.2	11,099.0			
IT Shared Services	5,796.4	10,301.3	16,097.7	7,342.2	10,779.1	18,121.3			
Interior Business Center	2,037.4	3,454.6	5,492.0	2,928.1	3,275.5	6,203.6			
TOTAL, WCF Billing*	17,086.2	19,075.7	36,161.9	21,100.9	17,105.0	38,205.7			

<sup>\*</sup>Numbers may not add due to rounding.

**Authorizing Statutes** 

#### **Authorizing Statutes**

#### **General Authorizations:**

25 U.S.C. 13 (The Snyder Act of November 2, 1921), 42 Stat. 208, Pub.L. 67-85; 90 Stat. 2233, Pub.L. 94-482.

25 U.S.C. 5108 et seq. (The Indian Reorganization Act of 1934), 48 Stat. 984, Pub.L. 73-383; Pub.L. 103-263.

25 U.S.C. 450 (The Indian Self-Determination and Education Assistance Act), 88 Stat. 2203,

Pub.L. 93638, Pub.L. 100-472; 102 Stat. 2285, Pub.L. 103-413, Pub.L. 116-180 (PROGRESS for Indian Tribes Act).

25 U.S.C. 452 (The Johnson-O'Malley Act of April 16, 1934), 48 Stat. 596, Pub.L. 73-167; Pub.L. 103332.

In addition to the general authorizations listed above, the following programs have specific authorizing legislation as shown below:

#### **OPERATION OF INDIAN PROGRAMS**

#### **Tribal Government**

#### Aid to Tribal Government

25 U.S.C. 1721 et seq. (The Maine Indian Claims Settlement Act of 1980), Pub.L. 96-420; Pub.L. 102-171.

25 U.S.C. 1401 et seq. (The Indian Judgment Fund Distribution Act of 1973); 87 Stat. 466, Pub.L. 93-134.

25 U.S.C. 651 (Advisory Council on California Indian Policy Act of 1992), 106 Stat. 2131, Pub.L. 102-416.

#### Self -Governance

25 U.S.C. 458aa et seq., 25 U.S.C. 5361 et seq. (Tribal Self-Governance Act): 108 Stat. 4272, Pub.L. 103-413, Title II.

Pub.L. 116-180 (PROGRESS for Indian Tribes Act).

#### Road Maintenance

25 U.S.C. 318a (The Federal Highway Act of 1921), 45 Stat. 750, Pub.L. 70-520.

23 U.S.C. 202 as amended by 126 STAT. 476, Pub.L. 112-141 (Moving Ahead for Progress in the 21st Century Act). Pub.L. 111-322.

23 U.S.C. 202 as amended by H.R. 22 / Public Law 114-94 (Fixing America's Surface Transportation Act) (Dec. 4, 2015) 129 Stat. 1312.

23 U.S.C. 201 & 202 as amended by H.R. 3684/ Public Law 117-58 Infrastructure Investment and Jobs Act, 135 Stat. 429, November 15, 2021; Division A – Surface Transportation Reauthorization Act of 2021, Title I- Federal-aid Highways, and Title IV – Indian Affairs; and Division J-Appropriations, Title VII-Transportation, Housing and Urban Development, and Related Agencies.

#### **Human Services**

#### Social Services

92 Stat. 3069, Pub.L. 95-608 (Family Support Act), 102 Stat. 2343, Pub.L. 100-485.

25 U.S.C. 1300b (Texas Band of Kickapoo Act), 96 Stat. 2269, Pub.L. 97-429.

#### **Child Protection**

25 U.S.C. 3210 (Indian Child Protection and Family Violence Prevention Act), 104 Stat. 4531, Pub.L. 101-630, Title IV.; Native American Children's Safety Act, 130 Stat. 415, Pub.L 114.165.

#### **Authorizing Statutes**

#### Indian Child Welfare

25 U.S.C. 1901 et seq. (Indian Child Welfare Act), 92 Stat. 3069.

Individual Indian Money Accounts (IIM)

Indian Trust Fund Management Reform Act of 1994 (Pub.L. 103-412), 108 Stat. 4239.

#### **Trust - Natural Resources Management**

#### Tribal Climate Resilience

Public Law 117-58 Infrastructure Investment and Jobs Act, November 15, 2021; Division J-Appropriations, Title VI-Department of the Interior, Environment, and Related Agencies.

Public Law 117-169 Inflation Reduction Act 2022, August 16, 2022; Title VIII—

Committee on Indian Affairs, SEC. 80001. Tribal Climate Resilience

Public Law 117-103 <u>H.R.2471</u> - Consolidated Appropriations Act, 2022, March 15,

2022; Division G-Department of the Interior, Environment, and Related Agencies Appropriations Act. 2022

#### Agriculture and Range

25 U.S.C. 3701 (American Indian Agriculture Resource Management Act), 107 Stat. 2011, Pub.L. 103-177.

25 U.S.C. §415, Act August 1955 (Long Term Leasing Act).

25 U.S.C. §3701 et seq. Act of December 3, 1993, (American Indian Agricultural Resource Management Act) as amended.

25 USC § 466 - Indian Forestry Units; Rules and Regulations.

25 U.S.C. § 3711 Management of Indian Farmlands and Rangelands.

25 U.S.C. § 3713 Indian Agricultural Lands Trespass Act, December 3, 1993.

7 USC § 2814, Management of Undesirable Plants on Federal Lands.

7 USC § 7781-7786, The Noxious Weed Control and Eradication Act of 2004.

7 USC § 7701 et seq., The Plant Protection Act of 2000.

25 U.S.C. §450, Act of January 1975, Pl-93-638.

25 CFR 162, Leases and Permits.

25 CFR 166, Grazing Permits [General Grazing Regulations].

#### Pathways Internship

25 U.S.C. 3113 Establishment of Indian and Alaska Native forestry education assistance (Pub, L. 101-630), 104 Stat. 4540.

25 U.S.C. 3731 Indian and Alaska Native agriculture management education assistance programs (Pub. L. 103-177, title II, §201) 107 Stat. 2018.

#### Forestry

 $25\ U.S.C.\ 406\ and\ 407\ (The\ Act\ of\ June\ 25,\ 1910):\ 36\ Stat.\ 857;\ 61-313,\ 78\ Stat.\ 186-186$ 

187, 25U.S.C. 413 (The Act of February 14, 1920), 41 Stat. 415; 47 Stat. 14170.

18 U.S.C. 1853, 1855, and 1856, 62 Stat. 787 and 788; Pub.L. 100-690.

25 U.S.C. 3117 (The National Indian Forest Management Act): 104 Stat. 4544, Pub.L. 101-630, Sec. 318.

25 U.S.C §§ 5601 et seq. (Indian Trust Asset Reform Act).

#### Fish, Wildlife and Parks

16 U.S.C. 3631 (The U.S./Canada Pacific Salmon Treaty Act of 1985): 99 Stat. 7, Pub.L. 99-5.

16 U.S.C. 3101 (The Alaska National Interest Lands Conservation Act of 1980), 94 Stat. 2430, Pub.L. 96-487.

#### **Authorizing Statutes**

- 42 U.S.C. 1966 (The American Indian Religious Freedom Act of 1978), 92 Stat. 469,
- Pub.L. 95-341; 108 Stat. 3125, Pub.L. 103-344.
- 16 U.S.C. §§661-666c, Fish and Wildlife Coordination Act of 1934.
- 16 U.S.C. §§703-711, Migratory Bird Hunting Act of 1918.
- 16 U.S.C. §742a-j, Fish and Wildlife Act of 1956.
- 16 U.S.C. §668-668d, Bald and Golden Eagle Protection Act of 1940
- 16 U.S.C. §757a-f, Anadromous Fish Conservation Act of 1965.
- 16 U.S.C. §1271, Wild and Scenic Rivers Act of 1968.
- 16 U.S.C. §§1531-1543, Endangered Species Act of 1973.
- 16 U.S.C. §1801, Fishery Conservation and Management Act of 1976.
- 16 U.S.C. §3101, Alaska National Interests Lands Conservation Act of 1980.
- 16 U.S.C. §4701, National Invasive Species Act of 1996.
- 25 U.S.C. §495, Annette Island Fishery Reserve Act of 1891.
- 25 U.S.C. §500, Reindeer Industry Act of 1937.
- 25 U.S.C. §677i, Ute Partition Act of 1954.
- 42 U.S.C. §1966, American Indian Religious Freedom Act of 1978.
- Pub.L. 100-581 (102 Stat. 2944), Fishing Sites Act of 1995.

#### Minerals and Mining

- 25 U.S.C. 2106 (Indian Mineral Development Act of 1982): 86 Stat 1940, Pub.L. 97-382.
- 16 U.S.C. 1271 et seq. (Umatilla Basin Project Act), Pub.L. 100-557.

Energy Policy Act of 2005

25 U.S.C. 3501 et seq. (Pub.L. 102-486, Title XXVI – The Energy Policy Act of 1992, § 2601, as amended Pub.L. 109-58, Title V, § 503(a), Aug. 8, 2005, 119 Stat. 764.)

#### **Trust – Cultural Resources**

- 16 U.S.C. 469-469c, Reservoir Salvage Act of 1960, as amended.
- 16 U.S.C. 470aa–mm, Archaeological Resources Protection Act of 1979, as amended (ARPA).
- 18 U.S.C. 1866(b), Historic, archeologic, or prehistoric items and antiquities.
- 54 U.S.C. 300101 et seq., National Historic Preservation Act of 1966, as amended (NHPA).
- 54 U.S.C. 312501-312508, Preservation of Historical and Archeological Data,
- (Archeological and Historic Preservation Act of 1974, as amended).
- 54 U.S.C. 320301-320303, Monuments, Ruins, Sites, and Objects of Antiquity (Act for the Preservation of American Antiquities of 1906 ("Antiquities Act").
- 16 U.S.C. 703-712, Migratory Bird Treaty Act of 1918, as amended.
- 16 U.S.C. 668-668d, Bald Eagle Protection Act of 1940, as amended.
- 16 U.S.C. 1531-1543, Endangered Species Act of 1973, as amended.
- 16 U.S.C. 1361-1407, Marine Mammal Protection Act of 1972, as amended.
- 18 U.S.C. 42, and 16 U.S.C. 3371-78, Lacey Act of 1900, as amended.
- 19 U.S.C. 2601, Convention on Cultural Property Implementation Act of 1983, as amended.
- 25 U.S.C. 3001-3013, Native American Graves Protection and Repatriation Act of 1990 (NAGPRA).
- 44 U.S.C. 2109, Preservation, Arrangement, Duplication, Exhibition of Records.
- 44 U.S.C. 3101 et seq., Federal Records Act of 1950, as amended ("Records Management by Federal Agencies").

#### **Authorizing Statutes**

#### Trust - Environmental

- 7 U.S.C. 136-136 v, Federal Insecticide, Fungicide & Rodenticide Act (FIFRA).
- 15 U.S.C. 2641 et seq., Asbestos Hazard Emergency Response Act (AHERA) of 1986.
- 15 U.S.C. 2602-2692, Toxic Substances Control Act (TSCA).
- 16 U.S.C. 1431-1434, Marine Protection, Research, & Sanctuaries Act of 1972, as amended
- 33 U.S.C. 1251-1387, Federal Water Pollution Control Act, as amended.
- 33 U.S.C. 2702-2761, Oil Pollution Act (OPA) of 1990.
- 42 U.S.C. 300 f et seq., Safe Drinking Water Act (SDWA) of 1974 as amended.
- 42 U.S.C. 4321 et seq., as amended, National Environmental Policy Act of 1969 (NEPA).
- 42 U.S.C. 4901-4918, Noise Control Act of 1972.
- 42 U.S.C. 6901-6992, Solid Waste Disposal Act (SDWA).
- 42 U.S.C. 6901 et seq, Resource Conservation & Recovery Act (RCRA) of 1976.
- 42 U.S.C. 6961, Federal Facilities Compliance Act of 1992.
- 42 U.S.C. 7401-7671 q, Clean Air Act (CAA), as amended.
- 42 U.S.C. 9601-9675 et seq., Comprehensive Environmental Response, Compensation and Liability act, as amended in 42 U.S.C. 9601 35 seq. Superfund Amendments and Reauthorization Act (SAR) amended the Comprehensive Environmental Response, and Liability Act (CERCLA) of October 17,1986.
- 42 U.S.C. 11011 et seq., Emergency Planning and Community Right-to-Know Act of 1986 (EPCRA).
- 42 U.S.C. 13101-13109, Pollution Prevention Act (PPA) of 1990.
- 49 U.S.C. 1801-1812, Hazardous Materials Transportation Act.
- Chief Financial Officers Act of 1990, Public Law 101-577, 101st Congress-Second Session.
- Government Management Reform Act of 1994, Public Law 103-356, 103rd Congress-Second Session.
- Omnibus Appropriations Act, 2009. Title VII General Provisions Government-Wide Sec. 748. Pub.L. 111-8, Mar. 11, 2009.

#### Land, Titles and Records

- 25 U.S.C. § 4 (The Act of July 26, 1892) 27 Stat. 272.
- 25 U.S.C. § 5 (The Act of July 26, 1892) 27 Stat. 272; Reorganization Plan No. 3 of 1950 approved June 20, 1949 (64 Stat. 1262).
- 25 U.S.C. § 6 (The Act of July 26, 1892) 27 Stat. 273.
- 25 USCS § 7 (The Act of July 26, 1892) 27 Stat. 273; June 6, 1972, Pub.L. 92-310, Title
- II, Part 2, § 229(b), 86 Stat. 208.
- 25 USCS § 8 (The Act of July 9, 1832) 4 Stat. 564.
- 25 U.S.C. § 9 (The Act of June 30, 1834), 4 Stat. 738.
- 25 USCS § 11 (March 3, 1911) 36 Stat. 1069.
- 25 USCS § 355 (The Act of April 26, 1906), 34 Stat. 137; (The Act of May 27, 1908), 35
- Stat. 312; (The Act of August 1, 1914), 38 Stat. 582, 598 deal specifically with land records of the Five Civilized Tribes.

#### **Trust – Real Estate Services**

Real Estate Services

- 25 U.S.C. 176 (Reorganization Plan No. 3 of 1946), 60 Stat. 1097.
- 25 U.S.C. 311 (The Act of March 3, 1901), 31 Stat. 1084, Pub.L. 56 382.

#### **Authorizing Statutes**

- 25 CFR 169 (25 U.S.C. 323-328) (Rights-of-Way).
- 25 U.S.C. 393 (The Act of March 3, 1921), 41 Stat. 1232, Pub.L. 66 359.
- 25 U.S.C. 396 et seg (35 Stat. 783; 52 Stat. 347; 70 Stat. 774).
- 25 U.S.C. 2201 et seq. (Indian Land Consolidation Act), 96 Stat. 2515, Pub.L. 97-459; 98 Stat. 3171, Pub.L. 98-608; Pub.L. 102-238.
- 25 U.S.C. 415 as amended by the Helping Expedite and Advance Responsible Tribal Home Ownership Act of 2012 ("HEARTH Act"), Pub. L. No. 112-151; 126 Stat. 1150) (codified at 25 U.S.C. § 415(h)).
- 25 U.S.C. 5108, The Indian Reorganization Act, 48 Stat. 984 (Land into Trust).
- 25 U.S.C. 5110, The Indian Reorganization Act, 48 Stat. 986 (Proclamations).
- 25 U.S.C. 5101, et seq. (The Indian Reorganization Act of 1934), 48 Stat. 984, Pub. L. 73-383; Pub. L. 103-263.
- 41 CFR Part 102-75 (Federal Property and Administration Services Act), 35 Stat. 783 (Act of March 3, 1909),52 Stat. 347 (Act of May 11, 1938).

#### **Indian Rights Protection**

- 28 U.S.C. 2415 (Statute of Limitations; The Indian Claims Limitation Act of 1982): 96 Stat. 1976, Pub.L. 97-394; Pub.L. 98-250.
- 16 U.S.C. 3101 (The Alaska National Interest Lands Conservation Act), 94 Stat. 2371, Pub.L. 96-487.
- 43 U.S.C. 1601 (The Alaska Native Claims Settlement Act), 106 Stat. 2112-2125, Pub.L. 92-203.
- 25 U.S.C. 3907 (Indian Lands Open Dump Cleanup Act of 1994), 108 Stat. 4164, Pub.L. 103-399.

#### **Probate**

25 U.S.C. 2201 Pub.L. 97- 459 Title II Section 202 Jan. 12, 1983, 96 Stat. 2517, as amended by Pub.L. 106-462 Section 103 (1) Nov. 7, 2000, 114 Stat. 1992, as amended by 25 U.S.C. 2201 Pub.L. 108-374, Oct 27, 2004, 118 Stat. 1804 (American Indian Probate Reform Act of 2004).

#### Navajo-Hopi Settlement

25 U.S.C. 640 et seq. (The Navajo-Hopi Settlement Act of December 22, 1974): Pub.L. 93-531; Pub.L. 102-180, 105 Stat 1230.

#### **Public Safety and Justice**

#### **Tribal Courts**

- 25 U.S.C. 1721 et seq. (The Maine Indian Claims Settlement Act of 1980), Pub.L. 96-420; Pub.L. 102-171.
- 25 U.S.C. 3621 (Indian Tribal Justice Act): 107 Stat. 2004, Pub.L. 103-176, as amended; 114 Stat. 2778, Pub.L. 106-559.
- 25 U.S.C. 2801 (Tribal Law and Order Act) 124 Stat. 2261, Pub.L. 111-211.
- 25 U.S.C. 1301 et seq. (Indian Civil Rights Act of 1968), as amended. Most recent amendments included in the Violence Against Women reauthorization Act of 2013 (Pub.L. 113–4).

#### Law Enforcement

18 U.S.C. 3055 (Act of June 25, 1948), 62 Stat. 817, Pub.L. 80-722; Pub.L. 103-322. 25 U.S.C. 2801 et seq. (Indian Law Enforcement Reform Act), 104 Stat. 473, Pub.L. 101-379, as amended; 124 Stat. 2262, Pub.L. 111-211 (Tribal Law and Order Act).

#### **Authorizing Statutes**

5 U.S.C. 5305 (Federal Law Enforcement Pay Reform), 104 Stat. 1465, Pub.L. 101-509, Title IV; Pub.L. 103-322, as amended; Pub.L. 116-166 (Not Invisible Act of 2019.), Pub.L. 116-165 (Savanna's Act).

#### **Community Development**

25 U.S.C. 3402 et seq. (Indian Employment Training and Related Services Demonstration Act of 1992), 106 Stat. 2302, Pub.L. 102-477, as amended; Pub.L. 106-568, Title XI, Sections 101-104, PubL. 116-174 (Native American Business Incubators Program Act).

#### **Economic Development**

25 U.S.C. 1451 et seq. (The Indian Financing Act of 1974): Pub.L. 93-262, as amended; 98 Stat. 1725, Pub.L. 98-449.

2 U.S.C. 661 (Budget Enforcement Act of 1990, Title V - The Federal Credit Reform Act of 1990, Section 13112), 104 Stat. 1388, Pub.L. 101 508.

25 U.S.C. 305 (The Act of August 27, 1935): 49 Stat. 891, Pub.L. 74-355; 104 Stat. 4662, Pub.L. 101-644 (Indian Arts and Crafts Act of 1990).

5 U.S.C. 551, 25 U.S.C. 450b (Native American Tourism and Improving Visitor Experience Act): 130 Stat. 847-851, Pub.L. 114-221.

#### Job Placement & Training

25 U.S.C. 309 (Vocational Training), 8/3/56, 70 Stat. 986, Pub.L. 84-959; 77 Stat. 471, Pub.L. 88-230; Pub.L. 90-252.

#### CONTRACT SUPPORT COSTS

#### Contract Support

Title I of the Indian Self-Determination and Education Assistance Act (ISDEAA), 25 U.S.C. §§ 5301-5332, Title IV of the ISDEAA, 25 U.S.C. §§ 5361-5377.

#### PAYMENTS FOR TRIBAL LEASES

#### Section 105(1) Leases

25 U.S.C. 450 (The Indian Self-Determination and Education Assistance Act), 88 Stat. 2203, Pub.L. 93-638, Pub.L. 100-472; 102 Stat. 2285, Pub.L. 103-413, 105(l) Leases Sec. 900.69.

\_\_\_\_\_\_

**Authorizing Statutes** 

#### INDIAN LAND CONSOLIDATION

#### Indian Land Consolidation

25 U.S.C. 2201 et seq. (Indian Land Consolidation Act Amendments of 2000), 114 Stat. 1991, P.L. 106-462; (American Indian Probate Reform Act of 2004), 118 Stat. 1773, P.L. 108-374.

#### **General Administration**

#### Administration

Chief Financial Officers Act of 1990, Public Law 101-577, 101st Congress-Second Session.

#### **Indian Gaming**

25 U.S.C. 2701 et seq. (Indian Gaming Regulatory Act): 102 Stat. 2467, Pub.L. 100-497; 105 Stat. 1908, Pub.L. 102-238.

#### Indian Arts & Crafts Board

Pub.L. 101-644 Indian Arts and Craft Act of 1990.

#### **CONSTRUCTION**

#### **Facility Construction**

25 U.S.C. 631(2)(12)(14) (The Act of April 19, 1950), 64 Stat. 44, Pub.L. 81-474, 72 Stat. 834, Pub.L. 85-740.

25 U.S.C. 465 (The Act of June 18, 1934), 48 Stat. 984, Pub.L. 73-383.

25 U.S.C. 2005 Facilities construction, Pub.L. 95-561, title XI, §1125, 115 Stat. 2021; amended Pub.L. 108-271, §8(b), July 7, 2004, 118 Stat. 814.

25 U.S.C. 2503 (b) Composition of Grants; Special rules; title I of the Elementary and Secondary Education Act of 1965; the Individuals with Disabilities Education Act; or any Federal education law other than title XI of the Education Amendments of 1978.

25 U.S.C. 2507 (e) Pub.L. 100-297, Title V. 5208, as added Pub.L. 107 110, Title X, 1043, 115 Stat. 2076.

25 U.S.C. 2005 (b) Section 504 of the Rehabilitation Act of 1973 and with the American Disabilities Act 1990.

#### Irrigation Projects-Rehabilitation

25 U.S.C. Chapter 11 (§§ 381-390) – Irrigation of Allotted Lands.

130 Stat. 1753-54, Pub.L. 114-322, Water Infrastructure Improvements for the Nation Act of 2016, Title III, Subtitle B, Parts I & II, as amended.

Pub.L. 117–58: Bipartisan Infrastructure Law.

#### Safety of Dams

25 U.S.C. Chapter 40 (§§ 3801-3805) – Indian Dams Safety.

33 U.S.C. Chapter 9, Subchapter VII (§§ 467-467n) – Dam Inspection Program.

Pub.L. 117–58: Bipartisan Infrastructure Law.

#### **Authorizing Statutes**

Resources Mgmt Construction-Irrigation

Navajo Indian Irrigation Project (Navajo Indian Irrigation Project: San Juan Chama Project), 76 Stat. 96, Pub.L. 87-483.

Water Infrastructure

Pub.L. 117-58 Infrastructure Investment and Jobs Act, November 15, 2021; Division J-Appropriations, Title VI-Department of the Interior, Environment, and Related Agencies.

\_\_\_\_\_\_

### INDIAN LAND AND WATER CLAIM SETTLEMENTS AND MISCELLANEOUS PAYMENTS TO INDIANS

White Earth Reservation Claims Settlement Act

25 U.S.C. 331 (The Act of March 24, 1986), 100 Stat. 61, Pub.L. 99 264.

Truckee-Carson-Pyramid Lake Water Rights Settlement

Pub.L. 101-618, Truckee Carson Pyramid Lake Water Rights Settlement Act, 104 Stat. 3294.

Pechanga Water Rights Settlement

Pub.L. 114-322 Water Infrastructure Improvements for the Nation Act of 2016 (Title III, Subtitle D).

Blackfeet Water Rights Settlement

Pub.L. 114-322 Water Infrastructure Improvements for the Nation Act of 2016 (Title III, Subtitle G).

Montana Water Rights Protection Act

Pub.L. 116-260 The Consolidated Appropriations Act, 2021 (Division DD).

Navajo-Utah Water Rights Settlement

Pub.L. 116-260 The Consolidated Appropriations Act, 2021 (Division FF, Title XI, SEC. 1102).

Indian Water Rights Settlement Completion Fund

Public Law 117-58 Infrastructure Investment and Jobs Act, November 15, 2021 (Division G, Title I- Indian Water Right Settlement Completion Fund)

#### MISCELLANEOUS PERMANENT APPROPRIATIONS & TRUST FUNDS

Claims and Treaty Obligations

Act of February 19, 1831.

Treaty of November 11, 1794.

Treaty of September 24, 1857.

Acts of March 2, 1889; June 10, 1896; June 21, 1906.

Pub.L. 93-197, Menominee Restoration Act, 87 Stat. 770.

O & M, Indian Irrigation

Section 4 of the Permanent Appropriation Repeal Act (48 Stat. 1227), Systems signed June 26, 1934.

25 U.S.C. 162a, The Act of November 4, 1983, 60 Stat. 895, Pub.L. 98 146.

#### **Authorizing Statutes**

Power Systems, Indian Irrigation Projects

Section 4 of the Permanent Appropriation Repeal Act (48 Stat. 1227), signed June 26, 1934.

25 U.S.C. 162a (The Act of November 4, 1983), 60 Stat. 895, Pub.L. 98 146, 65 Stat. 254

Alaska Resupply Program

Act of February 20, 1942, 56 Stat. 95, Pub.L. 77-457.

Indian Water Rights and Habitat Acquisition Program

Pub.L. 106-263 Shivwits Band of the Paiute Indian Tribe of Utah Water Rights Settlement Act.

#### **OPERATION AND MAINTENANCE OF QUARTERS**

O & M Quarters

5 U.S.C. 5911, Federal Employees Quarters and Facilities Act of August 20, 1964, Pub.L. 88-459, Pub.L. 98-473; Pub.L. 100-446.

\_\_\_\_\_\_

#### LOAN ACCOUNTS

INDIAN GUARANTEED LOAN PROGRAM ACCOUNT

INDIAN GUARANTEED LOAN FINANCING ACCOUNT

INDIAN LOAN GUARANTY AND INSURANCE FUND LIQUIDATING ACCOUNT


INDIAN DIRECT LOAN FINANCING ACCOUNT

REVOLVING FUND FOR LOANS LOAN LIQUIDATING ACCOUNT

The credit accounts listed above include those authorized under the Indian Financing Act or newly authorized under the Credit Reform Act of 1990. These statutes are:

25 U.S.C. 1451 et seq. (The Indian Financing Act of April 12, 1974), Pub.L. 93-262, as amended by Pub.L. 98-449, Pub.L. 100-442, and Pub.L. 107-331, 116 Stat. 2834; Ceiling on Guaranteed Loans of \$500 million and raises the limitation on the loan amounts from \$100,000 to \$250,000; Pub.L. 109-221, Aggregate loans or surety bonds limitation of \$500,000,000 is increased to \$1,500,000,000 (Section 217(b) of the Indian Financing Act of 1974) (25 U.S.C. 1497(b)).

2 U.S.C. 661 (Budget Enforcement Act of 1990, Title V - The Federal Credit Reform Act of 1990), Pub.L. 101-508, Section 1320.



# Administrative Provisions

# Appropriation Language DEPARTMENT OF THE INTERIOR BUREAU OF INDIAN AFFAIRS

#### ADMINISTRATIVE PROVISIONS

The Bureau of Indian Affairs and the Bureau of Indian Education may carry out the operation of Indian programs by direct expenditure, contracts, cooperative agreements, compacts, and grants, either directly or in cooperation with States and other organizations.

Notwithstanding Public Law 87–279 (25 U.S.C. 15), the Bureau of Indian Affairs may contract for services in support of the management, operation, and maintenance of the Power Division of the San Carlos Irrigation Project.

Notwithstanding any other provision of law, no funds available to the Bureau of Indian Affairs or the Bureau of Indian Education for central office oversight and Executive Direction and Administrative Services (except Executive Direction and Administrative Services funding for Tribal Priority Allocations, regional offices, and facilities operations and maintenance) shall be available for contracts, grants, compacts, or cooperative agreements with the Bureau of Indian Affairs or the Bureau of Indian Education under the provisions of the Indian Self-Determination Act or the Tribal Self-Governance Act of 1994 (Public Law 103–413).

In the event any tribe returns appropriations made available by this Act to the Bureau of Indian Affairs or the Bureau of Indian Education, this action shall not diminish the Federal Government's trust responsibility to that tribe, or the government-to-government relationship between the United States and that tribe, or that tribe's ability to access future appropriations.

Notwithstanding any other provision of law, no funds available to the Bureau of Indian Education, other than the amounts provided herein for assistance to public schools under 25 U.S.C. 452 et seq., shall be available to support the operation of any elementary or secondary school in the State of Alaska.

No funds available to the Bureau of Indian Education shall be used to support expanded grades for any school or dormitory beyond the grade structure in place or approved by the Secretary of the Interior at each school in the Bureau of Indian Education school system as of October 1, 1995, except that the Secretary of the Interior may waive this prohibition to support expansion of up to one additional grade when the Secretary determines such waiver is needed to support accomplishment of the mission of the Bureau of Indian Education, or more than one grade to expand the elementary grade structure for Bureau-funded schools with a K-2 or K-4 grade structure on October 1, 1996. Appropriations made available in this or any prior Act for schools funded by the Bureau shall be available, in accordance with the Bureau's funding formula, only to the schools in the Bureau school system as of September 1, 1996, and to any school or school program that was reinstated in fiscal year 2012. Funds made available under this Act may not be used to establish a charter school at a Bureau-funded school (as that term is defined in section 1141 of the Education Amendments of 1978 (25 U.S.C. 2021)), except that a charter school that is in existence on the date of the enactment of this Act and that has operated at a Bureau-funded school before September 1, 1999, may continue to operate during that period, but only if the charter school pays to the Bureau a pro rata share of funds to reimburse the Bureau for the use of the real and personal property (including buses and vans), the funds of the charter school are kept separate and apart from Bureau funds, and the Bureau does not assume any obligation for charter school programs of the State in which the school is located if the charter school loses such funding. Employees of Bureau-funded schools

sharing a campus with a charter school and performing functions related to the charter school's operation and employees of a charter school shall not be treated as Federal employees for purposes of chapter 171 of title 28. United States Code.

Notwithstanding any other provision of law, including section 113 of title I of appendix C of Public Law 106–113, if in fiscal year 2003 or 2004 a grantee received indirect and administrative costs pursuant to a distribution formula based on section 5(f) of Public Law 101–301, the Secretary shall continue to distribute indirect and administrative cost funds to such grantee using the section 5(f) distribution formula.

Funds available under this Act may not be used to establish satellite locations of schools in the Bureau school system as of September 1, 1996, except that the Secretary may waive this prohibition in order for an Indian tribe to provide language and cultural immersion educational programs for non-public schools located within the jurisdictional area of the tribal government which exclusively serve tribal members, do not include grades beyond those currently served at the existing Bureau-funded school, provide an educational environment with educator presence and academic facilities comparable to the Bureau-funded school, comply with all applicable Tribal, Federal, or State health and safety standards, and the Americans with Disabilities Act, and demonstrate the benefits of establishing operations at a satellite location in lieu of incurring extraordinary costs, such as for transportation or other impacts to students such as those caused by busing students extended distances: *Provided*, That no funds available under this Act may be used to fund operations, maintenance, rehabilitation, construction, or other facilities-related costs for such assets that are not owned by the Bureau: *Provided further*, That the term "satellite school" means a school location physically separated from the existing Bureau school by more than 50 miles but that forms part of the existing school in all other respects.

Funds made available for Tribal Priority Allocations within Operation of Indian Programs and Operation of Indian Education Programs may be used to execute requested adjustments in tribal priority allocations initiated by an Indian Tribe.

BIE Justification of Proposed Language Changes


#### **Administrative Provisions**

1. Addition of the following wording: or K-4

...except that the Secretary of the Interior may waive this prohibition to support expansion of up to one additional grade when the Secretary determines such waiver is needed to support accomplishment of the mission of the Bureau of Indian Education, or more than one grade to expand the elementary grade structure for Bureau-funded schools with a K-2 or K-4 grade structure on October 1, 1996.

Justification of change: Current annual appropriations language for the Bureau of Indian Education (BIE) limits the expansion of more than one grade to BIE-funded schools with a kindergarten through second grade (K-2) structure. The proposed language (in bold) would authorize the expansion of more than one grade to BIE-funded schools with a K-2 or K-4 structure. Tribal communities have requested this change in BIE's Administrative Provisions language to accommodate K-4 schools' intent to serve additional Indian students and support their local communities. This proposal will improve BIE's capability to deliver educational

services to the Tribal communities it serves. The expansion authority provided by this change will alleviate reported hardships in some communities where current grade limitations results in families needing to seek alternate educational services not available in immediate Tribal communities.





#### DEPARTMENT OF THE INTERIOR

#### **BUREAU OF INDIAN AFFAIRS**

#### **Operation of Indian Programs**

(INCLUDING TRANSFERS OF FUNDS)

For expenses necessary for the operation of Indian programs, as authorized by law, including the Snyder Act of November 2, 1921 (25 U.S.C. 13) and the Indian Self-Determination and Education Assistance Act of 1975 (25 U.S.C. 5301 et seq.), [\$1,906,998,000] \$2,257,637,000, to remain available until September 30, [2024] 2025, except as otherwise provided herein; of which not to exceed [\$8,500] \$15,000 may be for official reception and representation expenses; of which not to exceed \$78,494,000 shall be for welfare assistance payments: Provided, That in cases of designated Federal disasters, the Secretary of the Interior may exceed such cap for welfare payments from the amounts provided herein, to provide for disaster relief to Indian communities affected by the disaster: Provided further, That federally recognized Indian tribes and tribal organizations of federally recognized Indian tribes may use their tribal priority allocations for unmet welfare assistance costs: Provided further, That not to exceed [\$63,586,000]\$100,298,000 shall remain available until expended for housing improvement, road maintenance, land acquisition, attorney fees, litigation support, land records improvement, hearings and appeals, and the Navajo-Hopi Settlement Program [: Provided further, That of the amount appropriated under this heading, \$4,240,000 shall be for projects specified for Special Initiatives (CDS) in the table titled "Interior and Environment Incorporation of Community Project Funding Items/Congressionally Directed Spending Items" included for this division in the explanatory statement described in section 4 (in the matter preceding division A of this consolidated Act)]: Provided further, That any forestry funds allocated to a federally recognized tribe which remain unobligated as of September 30, [2024] 2025, may be transferred during fiscal year [2025]2026 to an Indian forest land assistance account established for the benefit of the holder of the funds within the holder's trust fund account: Provided further, That any such unobligated balances not so transferred shall expire on September 30, [2025] 2026: Provided further, That in order to enhance the safety of Bureau field employees, the Bureau may use funds to purchase uniforms or other identifying articles of clothing for personnel: Provided further, That funds for trust, probate, and administrative functions may, as needed, be transferred to the Office of the Secretary, "Departmental Operations" account: Provided further, That up to \$4,535,000 is available for operation and maintenance, including the purchase of electric power, for the power system of the San Carlos Irrigation Project: Provided further, That the amounts provided in the preceding proviso are in addition to amounts otherwise available and shall not be considered by the Bureau of Indian Affairs in establishing the electric power rates for the Power Division of the San Carlos Irrigation Project: Provided further, That the Bureau of Indian Affairs may accept transfers of funds from United States Customs and Border Protection to supplement any other funding available for reconstruction or repair of roads owned by the Bureau of Indian Affairs as identified on the National Tribal Transportation Facility Inventory, 23 U.S.C. 202(b)(1): Provided further, That section 5 of the Indian Reorganization Act of June 18, 1934 (25 U.S.C. 5108) shall be applied by substituting "\$12,000,000" for "\$2,000,000". (Department of the Interior, Environment, and Related Agencies Appropriations Act, 2023.)

#### OPERATION OF INDIAN PROGRAMS

[For an additional amount for "Operation of Indian Programs", \$44,500,000, to remain available until expended, for necessary expenses related to the consequences of wildfires, hurricanes, and other natural disasters occurring in and prior to calendar year 2023.] (Disaster Relief Supplemental Appropriations Act, 2023.)

#### Justification of Proposed Language Changes Operation of Indian Programs (OIP)

1. Revised the reception and representation amount from \$8,500 to \$15,000.

of which not to exceed [\$8,500] \$15,000 may be for official reception and representation expenses;

Justification of change: The 2024 budget proposes to increase the amount of funding BIA can use for reception and representation from appropriated amounts from \$8,500 to \$15,000. This funding is used for courtesy and social responsibilities associated with official duties, primarily outreach, engagement, and consultation with Tribal partners to honor traditions.

2. Addition of language to allow for the transfer of Office of Hearings and Appeals funding the of Office of Secretary

Provided further, That funds for trust, probate, and administrative functions may, as needed, be transferred to the Office of the Secretary, "Departmental Operations" account:

Justification of changes: The budget proposes to transfer the originating entity for the pass-through funding the DOI Office of Hearings and Appeals (OHA) receives from BTFA to BIA. OHA is located in the Office of the Secretary, and this language will allow the funding to be transferred from Indian Affairs to the Office of the Secretary for use.

3. Addition of Hearings and Appeals to the No-year section of OIP.

That not to exceed [\$63,586,000] \$100,298,000 shall remain available until expended for housing improvement, road maintenance, land acquisition, attorney fees, litigation support, land records improvement, *hearings and appeals*, and the Navajo-Hopi Settlement Program.

Justification of change: The budget proposes to transfer the originating entity for the pass-through funding the DOI Office of Hearings and Appeals (OHA) receives from BTFA to BIA. With the above addition, IA is requesting that funding to support OHA's adjudication services be classified as "no year" funds, i.e., that these resources remain available until expended. Given a lengthy adjudication process, fluctuations in incoming cases, and complicated legal staffing, the no year funding status will allow OHA to better meet the fluctuations of case processing and to keep pace in holding hearings and issuing

decisions on rightful heirs and devisees of decedents who owned trust or restricted property.

4. Addition of the following wording to OIP for the San Carlos Irrigation Project.

Provided further, That up to \$4,535,000 is available for operation and maintenance, including the purchase of electric power, for the power system of the San Carlos Irrigation Project: Provided further, That the amounts provided in the preceding proviso are in addition to amounts otherwise available and shall not be considered by the Bureau of Indian Affairs in establishing the electric power rates for the Power Division of the San Carlos Irrigation Project: Provided further....

Justification of change: Indian Affairs is requesting an additional \$4.535 million in funding for operation and maintenance, including purchase of electric power, for the power system of the San Carlos Irrigation Project, on a non-reimbursable basis.

5. Statement to increase cap for land acquisition from \$2,000,000 to \$12,000,000.

Provided further, That section 5 of the Indian Reorganization Act of June 18, 1934 (25 U.S.C. 5108) shall be applied by substituting "\$12,000,000" for "\$2,000,000".

Justification of change: BIA is requesting additional land acquisition authority and funding to restore lands to new and landless Tribes, at regional authority levels, for the development of conservation practices, law enforcement, applicable regulatory policies, and sustainable Tribal communities and economic development. \$2 million does not allow for the necessary levels of purchase authority needed to assist one Tribe annually from the pool of Tribes that fall into the "new" and "landless" category. In order to properly implement the program, the acquisition cap should be increased.

# Summary of Requirements Bureau of Indian Affairs OPERATION OF INDIAN PROGRAMS Dollars in Thousands (8000)

CCOUNT CTIVITY			Dollars in Th	ousands (	\$000)							
	2022	2	2023		2024 Request	2024 Req Intern		2024 Rec		2024 B		2024 Request TOTAL
ab Activity	Enact	ed	Enact	ed	Fixed Costs (+/-)	Transfe	ers	Program C (+/-)		2024 Rec	luest	Change from 2023
Program Element	Amount	ETE	Amount	ETE		(+/-)	ETE		FTE	Amount	ETE	(+/-)
PERATION OF INDIAN PROGRAMS	Amount	FTE	Amount	FTE	Amount	Amount	FTE	Amount	FIE	Amount	FTE	Amount
RIBAL GOVERNMENT												
id to Tribal Government (TPA)	27,812	51	29,037	51	+1,240	-114	-	-	-	30,163	51	+1,126
onsolidated Tribal Gov't Program (TPA)	84,821	-	82,467	-	+2,761	+948	-	-	-	86,176	-	+3,709
elf Governance Compacts (TPA)	187,813	-	200,398	-	+10,789	+29,610	-	-		240,797	-	+40,399
ew Tribes (TPA)	480	-	480	-	-	-480	-				-	-480
nall & Needy Tribes (TPA)	7,000	- 700	7,002	-	- 1.000	-	-	+16,000	-	23,002	-	+16,000
oad Maintenance (TPA) ribal Government Program Oversight	37,400 10,098	100 54	39,190 10,414	100 54	+1,088 +410	+141		+11,000 +2,000	+12	51,278 12,965	100	+12,088 +2,551
Total, TRIBAL GOVERNMEN		205	368,988	205	+16,288	+30,105	_	+29,000	+12	444,381	217	+75,393
					,	,		,		,		
UMAN SERVICES												
ocial Services (TPA)	53,292	88	54,934	88	+1,352	-1,980	-	+25,200	+3	79,506	91	+24,572
elfare Assistance (TPA)	78,494	-	78,494	-	-	-	-		-	78,494	-	-
dian Child Welfare Act (TPA) ousing Program (TPA)	17,313 11,736	-	17,848 12,219	-	+460	-945 -280		+8,480 +6,000		25,843 17,960		+7,995 +5,741
uman Services Tribal Design (TPA)	290		218	-	+4	-200		+0,000	-	222		+4
uman Services Program Oversight	3,185	16	3,272	16	+122	-	-	-		3,394	16	+122
Total, HUMAN SERVICE		104	166,985	104	+1,959	-3,205	-	+39,680	+3	205,419	107	+38,434
RUST - NATURAL RESOURCES MANAGEMENT												
atural Resources (TPA)	14,250	48	16,903	43	+456	-1,918	-1	+2,000	-	17,441	42	+538
rigation Operations & Maintenance	14,169	3	15,269	3	+158	-	-	+10,035	+6	25,462	9	+10,193
ghts Protection Implementation	45,687	- 2	49,200	- 2	+342	-	-	-	-	49,542	- 2	+342
ribal Management/Development Program ndangered Species	14,459 5,219	2	18,544 6,243	2	+114	-	-	-	-	18,658 6,265	2	+114
ribal Climate Resilience	31,971	-	34,991	5	+49	-		+13,000		48,040	15	+13,049
tegrated Resource Info Program	2,998	16	3,077	16	+122		- :	+2,000	+1	5,199	17	+2,122
griculture & Range	37,827	110	39,438	110	+1,107	-	-	+1,500	+12	42,045	122	+2,607
prestry	60,277	144	66,017	144	+1,460	-911	-	+2,000	-	68,566	144	+2,549
ater Resources	15,802	11	18,426	11	+214	-15	-	+1,000	-	19,625	11	+1,199
sh, Wildlife & Parks	20,506	2	23,699	2	+184	+52	-	+1,000	+4	24,935	6	+1,236
nergy & Minerals	31,814	54	33,011	54	+411	-	-	+14,230	+12	47,652	66	+14,641
esource Management Program Oversight	7,948	34	8,301	34	+258	2.502	-	+3,868	+10	12,427	44	+4,126
Total, TRUST - NATURAL RESOURCES MANAGEMEN	302,927	426	333,119	426	+4,897	-2,792	-1	+50,633	+55	385,857	480	+52,738
RUST - REAL ESTATE SERVICES												
rust Services (TPA)	9,503	36	10,218	36	+282	+1	-	-	-	10,501	36	+283
avajo-Hopi Settlement Program	1,256	5	1,303	5	+53	-	-	-	-	1,356	5	+53
obate (TPA)	13,529	113	14,140	113	+859	-	-	+1,400	+12	16,399	125	+2,259
ffice of Hearings & Appeals	-	-	-	-	+387	+7,096	-	+1,181	-	8,664	-	+8,664
and Title & Records Offices	15,735	121	16,425	121	+918	-		- 40.000	- :	17,343	121	+918
and Acquisitions	20.726	260	41 122	260	- 12.121	+2,000	+1	+10,000	+5	12,000	6	+12,000
eal Estate Services and Records Improvement	39,736 6,990	269 22	41,133 7,074	269 22	+2,131 +166	-135		-	-	43,129 7,240	269 22	+1,996 +166
nvironmental Quality	29,677	47	32,907	47	+378	-		+10,624	+8	43,909	55	+11,002
laskan Native Programs	1,499	5	1,521	5	+39		_	- 10,021	-	1,560	5	+39
ghts Protection	17,361	26	17,531	26	+233	+53	-	-	-	17,817	26	+286
rust - Real Estate Services Oversight	14,904	76	16,751	88	+576	+135	-	+3,850	+17	21,312	105	+4,561
Total, TRUST - REAL ESTATE SERVICE	5 150,190	720	159,003	732	+6,022	+9,150	+1	+27,055	+42	201,230	775	+42,227
IDLIC CAPPENT A HISTOR												
JBLIC SAFETY & JUSTICE aw Enforcement	501,479	760	506,290	770	+11,919	+555	-	+54,374	+135	573,138	905	+66,848
ribal Courts (TPA)	43,169	15	71,770	15	+956	-24,669		+18,909	+133	66,966	15	-4,804
re Protection (TPA)	1,632	-	1,665	-	+67	-52		- 10,707	-	1,680	- 13	+15
Total, PUBLIC SAFETY & JUSTIC		775	579,725	785	+12,942	-24,166	-	+73,283	+135	641,784	920	+62,059
												, , , , , , , , , , , , , , , , , , ,
OMMUNITY & ECONOMIC DEVELOPMENT										,		
b Placement & Training (TPA)	13,401	12	13,759	12	+148	-77	-	+2,000	+2	15,830	14	+2,071
	5,218	-	5,855	-	+87	-3,000	-	+5,000	-	7,942	-	+2,087
conomic Development (TPA)	-	-	11,558	-	+83	+13,724		+37,000 +2,176	-	50,724 3,093		+50,724 -8,465
conomic Development Projects	10.724							+46,176		77,589	14	+46,417
conomic Development Projects ommunity Development Oversight	10,734 C 29,353	12		12	+318					,005	• • •	. 10,117
conomic Development Projects		12	31,172	12	+318	-77		,				
conomic Development Projects ommunity Development Oversight				12	+318	-77						
conomic Development Projects ommunity Development Oversight Total, COMMUNITY & ECONOMIC DEVELOPMEN  XECUTIVE DIRECTION & ADMINISTRATIVE SERVICES ssistant Secretary Support				12	+417	-	-	+3,387	-	23,213	-	+3,804
conomic Development Projects ommunity Development Oversight Total, COMMUNITY & ECONOMIC DEVELOPMEN  XECUTIVE DIRECTION & ADMINISTRATIVE SERVICES ssistant Secretary Support  ffice of Subsistence Management	29,353 19,409		31,172 19,409	-	+417 +294	+10,789	+36	+3,387 +2,500	-	13,583	36	+13,583
conomic Development Projects ommunity Development Oversight Total, COMMUNITY & ECONOMIC DEVELOPMEN  EXECUTIVE DIRECTION & ADMINISTRATIVE SERVICES ssistant Secretary Support fifee of Subsistence Management secutive Direction	19,409 - 21,166	- - 102	31,172 19,409 - 22,002	- - 102	+417 +294 +774	+10,789 +18	+36	+3,387 +2,500 +3,150	+18	13,583 25,944	36 120	+13,583 +3,942
conomic Development Projects ommunity Development Oversight Total, COMMUNITY & ECONOMIC DEVELOPMEN  XECUTIVE DIRECTION & ADMINISTRATIVE SERVICES ssistant Secretary Support frice of Subsistence Management keeutive Direction dministrative Services	19,409 - 21,166 52,840	- - 102 207	19,409 - 22,002 53,207	- 102 207	+417 +294 +774 +2,132	+10,789	+36	+3,387 +2,500	+18	13,583 25,944 64,825	36 120 207	+13,583 +3,942 +11,618
conomic Development Projects ommunity Development Oversight Total, COMMUNITY & ECONOMIC DEVELOPMEN  XECUTIVE DIRECTION & ADMINISTRATIVE SERVICES ssistant Secretary Support ffice of Subsistence Management eceutive Direction dministrative Services fety & Risk Management	19,409 - 21,166 52,840 3,124	12 - 102 207 15	19,409 	- - 102 207 15	+417 +294 +774 +2,132 +113	+10,789 +18	+36	+3,387 +2,500 +3,150 +9,488	+18 -	13,583 25,944 64,825 3,317	36 120 207 15	+13,583 +3,942 +11,618 +113
conomic Development Projects ommunity Development Oversight Total, COMMUNITY & ECONOMIC DEVELOPMEN  EXECUTIVE DIRECTION & ADMINISTRATIVE SERVICES ssistant Secretary Support ffice of Subsistence Management kecutive Direction dministrative Services diffety & Risk Management formation Resources Technology	19,409 - 21,166 52,840 3,124 51,947	- - 102 207 15 61	19,409 - 22,002 53,207 3,204 52,337	102 207 15 61	+417 +294 +774 +2,132 +113 +739	+10,789 +18 -2	+36	+3,387 +2,500 +3,150 +9,488 - +745	+18	13,583 25,944 64,825 3,317 53,821	36 120 207 15 61	+13,583 +3,942 +11,618 +113 +1,484
conomic Development Projects  mmunity Development Oversight  Total, COMMUNITY & ECONOMIC DEVELOPMEN  XECUTIVE DIRECTION & ADMINISTRATIVE SERVICES ssistant Secretary Support ffice of Subsistence Management (accutive Direction  dministrative Services ufety & Risk Management formation Resources Technology  uman Capital Management	19,409 - 21,166 52,840 3,124 51,947 26,158	12 - 102 207 15	19,409 	- - 102 207 15	+417 +294 +774 +2,132 +113	+10,789 +18	+36	+3,387 +2,500 +3,150 +9,488	+18 -	13,583 25,944 64,825 3,317	36 120 207 15	+13,583 +3,942 +11,618 +113
conomic Development Projects ommunity Development Oversight Total, COMMUNITY & ECONOMIC DEVELOPMEN  EXECUTIVE DIRECTION & ADMINISTRATIVE SERVICES ssistant Secretary Support ffice of Subsistence Management kecutive Direction dministrative Services diffety & Risk Management formation Resources Technology	19,409 - 21,166 52,840 3,124 51,947	- - 102 207 15 61 74	19,409 - 22,002 53,207 3,204 52,337 25,187	102 207 15 61 74	+417 +294 +774 +2,132 +113 +739	- +10,789 +18 -2 -	+36	+3,387 +2,500 +3,150 +9,488 - +745	+18 - - -	13,583 25,944 64,825 3,317 53,821 25,747	36 120 207 15 61 74	+13,583 +3,942 +11,618 +113 +1,484 +560
conomic Development Projects  ommunity Development Oversight  Total, COMMUNITY & ECONOMIC DEVELOPMEN  XECUTIVE DIRECTION & ADMINISTRATIVE SERVICES  ssistant Secretary Support  ffice of Subsistence Management  eccutive Direction  dministrative Services  afety & Risk Management  formation Resources Technology  uman Capital Management  icilities Management	19,409 - 21,166 52,840 3,124 51,947 26,158 18,877	12 	31,172 19,409 	- 102 207 15 61 74 87	+417 +294 +774 +2,132 +113 +739 -440 +659	- +10,789 +18 -2 -	+36	+3,387 +2,500 +3,150 +9,488 - +745	+18 - - - -	13,583 25,944 64,825 3,317 53,821 25,747 20,038	36 120 207 15 61 74 87	+13,583 +3,942 +11,618 +113 +1,484 +560 +659
conomic Development Projects ommunity Development Oversight Total, COMMUNITY & ECONOMIC DEVELOPMEN  XECUTIVE DIRECTION & ADMINISTRATIVE SERVICES ssistant Secretary Support ffice of Subsistence Management eccutive Direction dministrative Services fetty & Risk Management formation Resources Technology uman Capital Management clifties Management tra-Governmental Payments	19,409 21,166 52,840 3,124 51,947 26,158 18,877 24,211 52,868	102 207 15 61 74 87	31,172 19,409 - 22,002 53,207 3,204 52,337 25,187 19,379 23,577	- 102 207 15 61 74 87	+417 +294 +774 +2,132 +113 +739 -440 +659 +1,839	- +10,789 +18 -2 -	+36	+3,387 +2,500 +3,150 +9,488 - +745 +1,000	+18 - - - - - -	13,583 25,944 64,825 3,317 53,821 25,747 20,038 25,416	36 120 207 15 61 74 87	+13,583 +3,942 +11,618 +113 +1,484 +560 +659 +1,839
conomic Development Projects  mmunity Development Oversight  Total, COMMUNITY & ECONOMIC DEVELOPMEN  XECUTIVE DIRECTION & ADMINISTRATIVE SERVICES  ssistant Secretary Support  ffice of Subsistence Management  scentive Direction  dministrative Services  fety & Risk Management  formation Resources Technology  uman Capital Management  citities Management  tra-Governmental Payments  entals [GSA/Direct]  Total, EXECUTIVE DIRECTION & ADMINISTRATIVE SERVICE	19,409 21,166 52,840 3,124 51,947 26,158 18,877 24,211 52,868	12 	31,172 19,409 - 22,002 53,207 3,204 52,337 25,187 19,379 23,577 45,464	- 102 207 15 61 74 87	+417 +294 +774 +2,132 +113 +739 -440 +659 +1,839 +9	+10,789 +18 -2 - - -	+36	+3,387 +2,500 +3,150 +9,488 +745 +1,000	+18 - - - - - -	13,583 25,944 64,825 3,317 53,821 25,747 20,038 25,416 45,473	36 120 207 15 61 74 87	+13,583 +3,942 +11,618 +113 +1,484 +560 +659 +1,839
conomic Development Projects ommunity Development Oversight  Total, COMMUNITY & ECONOMIC DEVELOPMEN  XECUTIVE DIRECTION & ADMINISTRATIVE SERVICES ssistant Secretary Support  ffice of Subsistence Management (cecutive Direction dministrative Services ffety & Risk Management formation Resources Technology uman Capital Management icilities Management tra-Governmental Payments entals [GSA/Direct]  Total, EXECUTIVE DIRECTION & ADMINISTRATIVE SERVICE  PECIAL INITIATIVES	19,409 21,166 52,840 3,124 51,947 26,158 18,877 24,211 52,868 270,600	12 	31,172 19,409 - 22,002 53,207 3,204 52,337 25,187 19,379 23,577 45,464 263,766	- 102 207 15 61 74 87 - 546	+417 +294 +774 +2,132 +113 +739 -440 +659 +1,839 +9	+10,789 +18 -2 - - - - - +10,805	+36	+3,387 +2,500 +3,150 +9,488 - +745 +1,000 - - - +20,270	- +18 +18	13,583 25,944 64,825 3,317 53,821 25,747 20,038 25,416 45,473	36 120 207 15 61 74 87 -	+13,583 +3,942 +11,618 +113 +1,484 +560 +659 +1,839 +9
conomic Development Projects  ommunity Development Oversight  Total, COMMUNITY & ECONOMIC DEVELOPMEN  XECUTIVE DIRECTION & ADMINISTRATIVE SERVICES  ssistant Secretary Support  ffice of Subsistence Management  (cecutive Direction  dministrative Services  fiety & Risk Management  formation Resources Technology  uman Capital Management  icilities Management  tra-Governmental Payments  entals [GSA/Direct]  Total, EXECUTIVE DIRECTION & ADMINISTRATIVE SERVICE  PECIAL INITIATIVES  JS-AK Native Justice Center	19,409 - 21,166 52,840 3,124 51,947 26,158 18,877 24,211 52,868 270,600	12 - - 102 207 15 61 74 87 - - 546	31,172 19,409 - 22,002 53,207 3,204 52,337 25,187 19,379 23,577 45,464	- 102 207 15 61 74 87	+417 +294 +774 +2,132 +113 +739 -440 +659 +1,839 +9	+10,789 +18 -2 - - -	+36	+3,387 +2,500 +3,150 +9,488 +745 +1,000	+18 - - - - - -	13,583 25,944 64,825 3,317 53,821 25,747 20,038 25,416 45,473	36 120 207 15 61 74 87 -	+13,583 +3,942 +11,618 +113 +1,484 +560 +659 +1,839
conomic Development Projects ommunity Development Oversight  Total, COMMUNITY & ECONOMIC DEVELOPMEN  XECUTIVE DIRECTION & ADMINISTRATIVE SERVICES ssistant Secretary Support  ffice of Subsistence Management (cecutive Direction dministrative Services  aftery & Risk Management formation Resources Technology uman Capital Management ucilities Management tra-Governmental Payments entals [GSA/Direct]  Total, EXECUTIVE DIRECTION & ADMINISTRATIVE SERVICE  PECIAL INITIATIVES  JS-AK Native Justice Center IS-AK Women's Resource Center	19,409 21,166 52,840 3,124 51,947 26,158 18,877 24,211 52,868 270,600	12	31,172 19,409 22,002 53,207 3,204 52,337 25,187 19,379 23,577 45,464 263,766		+417 +294 +774 +2,132 +113 +739 -440 +659 +1,839 +9	+10,789 +18 -2 - - - - - +10,805	+36	+3,387 +2,500 +3,150 +9,488 - +745 +1,000 - - +20,270	- +18 	13,583 25,944 64,825 3,317 53,821 25,747 20,038 25,416 45,473	36 120 207 15 61 74 87 -	+13,583 +3,942 +11,618 +113 +1,484 +560 +659 +1,839 +9 +37,611
conomic Development Projects  ommunity Development Oversight  Total, COMMUNITY & ECONOMIC DEVELOPMEN  XECUTIVE DIRECTION & ADMINISTRATIVE SERVICES  ssistant Secretary Support  ffice of Subsistence Management  (cecutive Direction  dministrative Services  fiety & Risk Management  formation Resources Technology  uman Capital Management  icilities Management  tra-Governmental Payments  entals [GSA/Direct]  Total, EXECUTIVE DIRECTION & ADMINISTRATIVE SERVICE  PECIAL INITIATIVES  JS-AK Native Justice Center	19,409 - 21,166 52,840 3,124 51,947 26,158 18,877 24,211 52,868 270,600	12 	31,172 19,409 - 22,002 53,207 3,204 52,337 25,187 19,379 23,577 45,464 263,766	- 102 207 15 61 74 87 546	+417 +294 +774 +2,132 +113 +739 -440 +659 +1,839 +9 +6,536	+10,789 +18 -2 - - - - - +10,805	+36	+3,387 +2,500 +3,150 +9,488 - +745 +1,000 - - - +20,270	- +18 - - - - - - - - +18	13,583 25,944 64,825 3,317 53,821 25,747 20,038 25,416 45,473 <b>301,377</b>	36 120 207 15 61 74 87 -	+13,583 +3,942 +11,618 +113 +1,484 +560 +659 +1,839 +9 +37,611

TOTAL, OPERATION OF INDIAN PROGRAMS	1.820.334	2,788	1,906,998	2.810	+48,962	+19.820	+36	+281.857	+267	2,257,637	3,113	+350,639
TOTAL, OF EKATION OF INDIANT KOGKAMS	1,020,334	2,700	1,700,770	2,010	140,702	117,020	130	1201,037	1207	2,237,037	3,113	1330,039
Disaster Relief Act, 2023 (P.L. 117-328)	-	-	44,500	-	-	-	-	-44,500	-	-	-	-44,500
Bipartisan Infrastructure Law (P.L. 117-58)	43,200		43,200							43,200		-
Transfer to OIG (P.L. 117-58)	-216		-216							-216		-
Other Transfers	52,235	-	-	-	-		-	-	-	-	-	-
TOTAL, OPERATION OF INDIAN PROGRAMS w/ Supplemental	1,915,553	2,788	1,994,482	2,810	+48,962	+19,820	+36	+237,357	+267	2,300,621	3,113	+306,139

#### **Bureau of Indian Affairs**

#### **OPERATION OF INDIAN PROGRAMS**

#### **Justification of Fixed Costs Changes**

(Dollars In Thousands)

	2022 F	2023 Enacted	
	2023 Enacted Total or	to 2024 Request	
Fixed Cost Element	Change	Change	Description
Change in Number of Paid Days	-3,201	+3,516	This column reflects changes in pay associated with the change in the number of paid days between 2023 and 2024. 2024 has one day more than 2023.
Pay Raise	+33,273	+44,324	The President's Budget for 2024 includes one quarter of the 4.6% pay raise for 2023 and three quarters of a planned 5.2% pay raise for 2024.
Employer Share of Federal Employee Retirement System (FI	0	+312	This column reflects no budgeted increase to the employer contribution to the Federal Employee Retirement System and a 0.6% increase to the employer contribution for the Law Enforcement Federal Employees Retirement System.
Departmental Working Capital Fund (WCF)	-634	+1,839	The change reflects the final 2024 Central Bill approved by the Working Capital Fund Consortium.
Workers' Compensation Payments	-1,131	-1,038	The amounts reflect final chargeback costs of compensating injured employees and dependents of employees who suffer accidental deaths while on duty. Costs for 2024 will reimburse the Department of Labor, Federal Employees Compensation Fund, pursuant to 5 U.S.C. 8147(b) as amended by Public Law 94-273.
Unemployment Compensation Payments	0	0	The amounts reflect projected changes in the costs of unemployment compensation claims to be paid to the Department of Labor, Federal Employees Compensation Account, in the Unemployment Trust Fund, pursuant to Public Law 96-499.
Rental Payments	-7,404	+9	The amounts reflect changes in the costs payable to General Services Administration (GSA) and others for office and non-office space as estimated by GSA, as well as the rental costs of other currently occupied space. These costs include building security. Costs of mandatory office relocations, i.e. relocations in cases where due to external events there is no alternative but to vacate the currently occupied space, are also included.
Operation of Indian Programs Total Fixed Cost		+48,962	

#### **Bureau of Indian Affairs**

#### **OPERATION OF INDIAN PROGRAMS**

## Justification of Internal Realignments Dollars in Thousands (\$000)

Internal Realignments and Non-Policy/Program Changes	2024 (Net)	Description
Tribal Transfers	+1,380	Net Tribal transfers from OIEP to OIP. These reflect Tribal reprioritization and subsequent redistribution of base funding as directed by Tribes and regional field sites as a result of Indian Self-Determination and the associated authority to spend base funds to best meet the specific needs of individual Tribal organizations.
Transfer of the Juvenile Detention Center Education program from BIE to BIA	+555	Transfers the Juvenile Detention Education program from BIE to BIA. By transferring these funds directly to the Office of Justice Services, it will reduce the time it takes to make these funds available for use at the juvenile detention centers.
Transfer of the Office of Subsistence Management from FWS to BIA	+10,789	The budget proposes to transfer management of the Office of Subsistence Management (OSM) from the Fish and Wildlife Service to the Assistant Secretary for Indian Affairs. Shifting OSM will maintain important expertise while facilitating expanded Tribal co-management partnerships and the incorporation of indigenous knowledge into subsistence management.
Transfer of funding for the Office of Hearing and Appeals from BTFA to BIA.	+7,096	The budget also proposes to shift funding for the DOI Office of Hearings and Appeals Probate Hearings Division to BIA from the Bureau of Trust Funds Administration. This transfer will align OHA's Probate Hearings Division function with BIA's Probate Real Estate function, allowing DOI to more efficiently process probate cases to completion by improving coordination between BIA and OHA.
Transfer of funding from the Natural Resources (TPA) program to the Trust Real Estate Services program	-2,000	The budget proposes to shift funding for land acquisition from the Natural Resources (TPA) budget subactivity in Trust – Natural Resources to a separate line within the Trust – Real Estate Services activity. The land acquisition efforts to restore lands to landless and land limited Tribes, at Regional authority levels, will expand beyond just land conservation efforts to include law enforcement, economic development, and sustainable community purposes.
Transfer of funding from the Natural Resources (TPA) program to the Trust Real Estate Services program	+2,000	The budget proposes to shift funding for land acquisition from the Natural Resources (TPA) budget subactivity in Trust – Natural Resources to a separate line within the Trust – Real Estate Services activity. The land acquisition efforts to restore lands to landless and land limited Tribes, at Regional authority levels, will expand beyond just land conservation efforts to include law enforcement, economic development, and sustainable community purposes
Transfer of funding from the Economic Development (TPA) program to the new Economic Development Projects program	-3,000	IA proposes to move all project-based funding from the Economic Development (TPA) program and the Community Development Oversight program into a newly proposed Economic Development Projects budget line to enhance program management and accountability of these funds. The Economic Development Projects subactivity consolidates OIED grant programs into one budget subactivity.
Transfer of funding from the Community Development Oversight program to the new Economic Development Projects program	-10,724	IA proposes to move all project-based funding from the Economic Development (TPA) program and the Community Development Oversight program into a newly proposed Economic Development Projects budget line to enhance program management and accountability of these funds. The Economic Development Projects subactivity consolidates OIED grant programs into one budget subactivity.
Transfer of funding from the Community Development Oversight program and the Economic Development (TPA) program to the new Economic Development Projects program	+13,724	IA proposes to move all project-based funding from the Economic Development (TPA) program and the Community Development Oversight program into a newly proposed Economic Development Projects budget line to enhance program management and accountability of these funds. The Economic Development Projects subactivity consolidates OIED grant programs into one budget subactivity.
Net Operation of Indian Programs Total, Internal Transfers	+19,820	





# TRIBAL GOVERNMENT

(Dollars in Thousands)

Subactivity Program Element	2022 Enacted	2023 Enacted	2024 Fixed Costs	2024 Internal Transfers	2024 Program Change	2024 Request	Change from 2023 (+/-)
Aid to Tribal							
Government (TPA)	27,812	29,037	+1,240	-114		30,163	+1,126
FTE	51	51				51	
Consolidated Tribal							
Gov't Program (TPA)	84,821	82,467	+2,761	+948		86,176	+3,709
FTE							
Self Governance							
Compacts (TPA)	187,813	200,398	+10,789	+29,610		240,797	+40,399
FTE							
New Tribes (TPA)	480	480		-480			-480
FTE							
Small Tribes Supplement (TPA)	7,000	7,002			+16,000	23,002	+16,000
FTE							
Road Maintenance							
(TPA)	37,400	39,190	+1,088		+11,000	51,278	+12,088
FTE	100	100				100	
Tribal Government Program Oversight	10,098	10,414	+410	+141	+2,000	12,965	+2,551
Central Oversight	2,688	2,742	+76			2,818	+76
FTE	10	10	. 70			10	. 70
			1224	+1/1	12.000		12.475
Regional Oversight	7,410	7,672	+334	+141	+2,000	10,147	+2,475
FTE	44	44			+12	56	+12
Total Requirements	355,424	368,988	+16,288	+30,105	+29,000	444,381	+75,393
FTE	205	205			+12	217	+12

# **Summary of 2024 Program Changes**

Request Component	Amount	FTE
Program Changes		
Small Tribes Supplement (TPA)	+16,000	
Road Maintenance (TPA)	+11,000	
Tribal Government Program Oversight		
Regional Oversight	+2,000	+12
TOTAL, Program Changes	+29,000	

# **Program Description:**

The BIA Tribal Government activity assists Tribes and Alaska Native entities to strengthen and sustain Tribal government systems and support Tribal self-governance through the Indian Self-Determination and Education Assistance Act (ISDEAA) Public Law 93-638 contracting and self-governance compacting process.

### 2024 Activities:

The FY 2024 request supports:

- Tribal government activities including monitoring compliance with governing documents.
- The opportunity to recruit additional personnel, purchase equipment, and more supplies/materials to help alleviate the current deferred maintenance backlog for the Road Maintenance Program.
- The routine, preventative, and safety maintenance activities on 29,210 miles of roads and 1,098 bridges/structures that are considered part of the public transportation network in Indian Country.
- Funding to self-governance Tribes via compacts.
- Funding all eligible small Tribes to the newly established level of base funding for small Tribes throughout the United States.
- Adding additional awarding officials to manage contracts and provide technical assistance.

# **Justification of 2024 Program Changes:**

The FY 2024 budget request for the Tribal Government activity is \$444,381,000 and 217 FTE, a program change of +\$29,000,000 and +12 FTE from the 2023 Enacted.

# Small Tribes Supplement (TPA) (+\$16,000,000):

The 2024 budget increase of \$16 million will support bringing all known, eligible small Tribes up to a newly established minimum funding level of \$300,000. The proposed increase is requested to allow the program to raise the minimum TPA base threshold from \$200,000 in Alaska and \$160,000 in the lower 48 states to \$300,000 for all eligible Tribes, regardless of geographic location. The current base amounts were established in 1994 and are no longer sufficient for small Tribes to run viable Tribal governmental operations. This level of funding would cover the increase for already-known Tribes to be brought up to the \$300,000 level; however, raising the threshold for minimum base will likely result in additional Tribes qualifying and, in turn, may alter the full level of need. In June 2022, the BIA worked with Tribes through Tribal consultation to update the parameters of the program. The primary areas of focus were to determine what types of funding would be considered in the minimum funding level calculation, how the 2021 Tribal enrollment levels submitted by Tribes to the BIA would be factored into eligibility determinations, and what an appropriate level of base funding should be included. The FY 2024 distribution of Small Tribes Supplement funding and all future distributions will take these issues into consideration.

# **Road Maintenance (TPA) (+\$11,000,000):**

In FY 2024, the program increase will support maintenance on 29,210 miles of roads and 1,098 bridges/structures. The 2024 budget will increase routine, preventive, and safety inspections on roads and

bridges, especially on critical roads providing access to health care, schools, and goods and services. This request will allow for increased routine maintenance on 6,000 more miles of roads, including safety inservice inspections of 250 bridges, and address the rising deferred maintenance backlog. Funding will also be used for additional staff, and equipment servicing and replacement. The request will allow BIA to continue to address public safety and commercial activity concerns that affect Tribal communities and surrounding areas.

#### Regional Oversight (+\$2,000,000; +12 FTE):

The 2024 request will allow BIA to hire additional Awarding Officials (AOs) and support staff at regional BIA field site in the regions to address the growing number of complex contracts that involve multiple and diverse programs. The 2024 budget will also continue to provide front line support and expertise of Pub.L. 93-638 contracts to Tribes through a dedicated workforce of field personnel. The BIA has more than 9,500 open Title I, ISDEAA contracts being administered throughout the Nation. The contracts cover a multitude of programs that require oversight and monitoring by the field to ensure not only a successful program for the Tribes but also to ensure adequate Federal Government program operations and sound financial management of Federal funds. Increased personnel will also help ensure timely Tribal payments, which is an area that has been and continues to be reviewed by the Government Accountability Office.

This function is dedicated to ensuring the Federal responsibilities for Federal funds in Pub.L. 93-638 contracts are properly accounted for as well as providing crucial daily support to Tribes in the proper exercise of their respective Pub.L. 93-638 contracted programs. This assistance is crucial not only to uphold Federal responsibilities, but to help the Tribe to successfully accomplish the requirements of a Pub.L. 93-638 contract, which includes those defined in the negotiated Scope of Work, segregation of Federal funds, programmatic and financial requirement reports, and compliance with Federal law. These funds fully support the Administration's Memorandum on Tribal Consultation and Strengthening Nationto-Nation Relationships, dated January 26, 2021, by providing Tribes with this specialized technical assistance from the Government to fulfil the Administration's commitment to empower Tribes to lead their communities. This empowerment includes the determination by Tribes to decide which Federal programs/functions to contract/compact and operate on behalf of the US Government. The 2024 budget will support additional AOs at the various BIA Regions in order to meet the workload required for existing Pub.L. 93-638 contracts. IA also proposes additional Indian self-determination support staff where needed to not only support the workload but also to be trained/tutored into taking on a Senior AO position. The Senior AOs need the additional support to ensure there is someone ready and able to step into their roles to continue supporting the Tribes and also to uphold the Government's contractual responsibilities ranging from programmatic oversight to financial management. This fully supports the Administration's commitment to supporting Tribal sovereignty.

#### **Tribal Government Overview:**

Subactivity - Aid to Tribal Government (TPA) (FY 2024: \$30,163,000; FTE: 51):

#### Program Overview:

The Aid to Tribal Government (ATG) subactivity provides assistance to federally recognized Tribes to achieve and maintain stable government program and operational services, helping Tribes ensure

adherence and compliance with their own governing documents. The line item assists Tribal government systems by providing baseline funding for Tribal government programs and operational services to this effect.

#### Subactivity - Consolidated Tribal Gov't Program (TPA) (FY 2024: \$86,176,000):

#### Program Overview:

The Consolidated Tribal Government Program (CTGP) seeks to promote Indian self-determination and improve the quality of life of Tribal communities by allowing approximately 275 Tribal entities to combine various contracted programs and grants of a similar or compatible nature under one funding vehicle line item. When a Tribe chooses to consolidate programs into a CTGP program, a base transfer request is implemented to move their funding from its appropriated line to the CTGP line. Other than pay cost increases, funding on this line is the result of tribally requested transfers of existing base funds.

The activities funded by this program range from natural resources to real estate services to job placement and training programs and education. By merging and consolidating several programs into a single contract activity, Tribes are able to engage in a simpler and more flexible method for setting priorities, goals, and objectives. Tribes can also realize savings while still meeting the unique needs of their communities. The combination of activities of similar character gives Tribes the most effective means of setting priorities and operating programs consistent with Tribal goals and objectives, as well as with Federal laws and regulations.

#### Subactivity – Self-Governance Compacts (TPA) (FY 2024: \$240,797,000):

#### Program Overview:

Self-governance compacts implement the Tribal Self Governance Act of 1994 (Pub.L. 103-413), by providing resources to new and existing self-governance Tribes, enabling them to plan, conduct, consolidate, and administer programs, services, functions, and activities for Tribal citizens. Under Tribal self-governance compacts, Tribes have control and flexibility in the use of these funds and reduced reporting requirements compared to Tribes that have the Indian Self-Determination and Education Assistance Act (ISDEAA), Pub.L. 93-638, contracting and self-governance compacting process. Self-governance Tribes are also subject to annual trust evaluations to monitor the performance of the trust functions they perform and are subject to annual audits pursuant to the Single Audit Act Amendments (Pub.L. 104-156). The Office of Self Governance, a component office under Assistant Secretary Support, manages Self Governance Compacts funding.

Tribal Self Governance funding is negotiated on the same basis as funding provided to Tribes via the Pub.L. 93-638 contracting and self-governance compacting process. Self-governance Tribes are subject to the same incremental adjustments of base funding as self-determination Tribes. Also, included in self-governance funding agreements are funds from other Federal programs allocated or awarded to self-governance Tribes such as funds from the Department of Transportation, Federal Highway Administration, Tribal Transportation Program, Bureau of Land Management, the Department of Labor, and the Department of Health and Human Services under the Employment, Training, and Related Services Demonstration Act (Pub.L. 102-477).

In FY 2024, the budget shows a substantial internal transfer into this activity. The majority of this transfer is due to one new Tribe, and its associated funding, moving to Self-Governance and to four transfers of Tribal Courts (TPA) funding requested by four of the Oklahoma Tribes that were impacted by the Supreme Court's decision in *McGirt v. Oklahoma* (591 U.S. \_\_\_\_\_\_, 140 S. Ct. 2452 (2020)). These four Tribes were already ISDEAA Title IV Tribes and requested a base transfer of this funding from the Tribal Courts activity to the Self-Governance line. In reviewing the budget tables, please note that these shifts in funding will appear in the "Internal Transfer" column, whereas actual increases or decreases to program lines would appear in the "Program Change" column.

# Subactivity - New Tribes (TPA) (FY 2024: \$0):

#### Program Overview:

The New Tribes line item provides funding to support new federally recognized Tribes and the BIA Regions or Agencies servicing them in their respective administrative area.

The New Tribes line item helps foster strong and stable Tribal governments by providing a stable base of funding. This line item provides TPA base funding for a newly recognized Tribe to establish and carry out the day-to-day responsibilities of a Tribal government. Once a Tribe has been acknowledged as a federally recognized Tribe, its designated funding remains in the New Tribes line item for three fiscal years at which time the funding is then base transferred for the Tribe to the Aid to Tribal Government line item.

In FY 2024, no Tribes are expected to fit the criteria for the New Tribes funding. Funding for the Little Shell Tribe of Chippewa Indians of Montana has been base transferred for the Tribe to the Aid to Tribal Government line.

#### **Subactivity – Small Tribes Supplement (TPA) (FY 2024: \$23,002,000):**

#### **Program Overview:**

The Small Tribes Supplement (TPA) program provides a minimum base level by which eligible small Tribes can run viable Tribal governments as many small Tribes lack resources to support the governmental capacity required to develop their respective communities. The initiative began in FY 1995 by Tribes in an attempt to bring some equity in TPA base funding. There are 574 federally recognized Tribes, of which an estimated 200 fall into the Small Tribes category. Threshold criteria established in 1994 specified: 1) \$160,000 in TPA base funding for Tribes in the lower 48 States with a population of 1,600 or less; 2) \$200,000 for Tribes in Alaska with a population of 1,600 or less; and 3) case-by-case evaluation of those Tribes which had a population of over but near 1,600. The population criteria was updated to 1,700 with the re-establishment of the program in FY 2012.

In August 2022, Indian Affairs held consultation on the Small Tribes Supplement Program. The consultation focused on these framing questions: 1) What type of funding should be considered within the base funding calculation?; 2) Should there be specific TPA lines excluded?; 3) Should the 2021 enrollment levels submitted by Tribes be the used for the "small tribe" eligibility criteria and should these be updated annually?; 4) Should the threshold for small Tribes remain at 1,700?; 5) What if any changes should be made to the minimum base level of funding? Based on consultation feedback, the final decisions regarding implementation of the Small Tribes program are as follows: 1) Indian Affairs will

include all TPA program funding lines in determining Tribal base eligibility. 2) Indian Affairs will continue using the 1,700 maximum enrollment level and will use the self-certified enrollment data collected from Tribes to determine enrollment eligibility. 3) Indian Affairs will maintain a level playing field of building to a common funding level of \$300,000 for all Tribes.

In FY 2024, BIA again proposes to bring all known, eligible small Tribes up to the newly established minimum funding level of \$300,000. The current base amounts were established in 1994 and are no longer sufficient for small Tribes to run viable Tribal governmental operations.

#### **Subactivity - Road Maintenance (TPA) (FY 2024: \$51,278,000; FTE: 100):**

#### Program Overview:

The Road Maintenance Program subactivity allows the BIA to maintain BIA transportation facilities (roads and bridges) on Tribal lands through the following functions: road maintenance, routine maintenance, bridge maintenance, snow and ice removal, emergency maintenance, ferry boat operation, and program management. The program supports the Tribal communities with public access to critical functions/activities in the lives of the traveling public and Tribal members. Access to schools, jobs, and economic and resource development are a few of the critical areas impacted by safe and well-maintained roads and bridges.

The BIA has maintenance responsibility for 29,210 miles of BIA roads and 1,098 bridges. The road mileage consists of approximately 7,400 miles of paved, 4,800 miles of gravel, and 16,900 miles of unimproved and earth surface roads. The total public road network serving Indian Country is over 146,000 miles according to the National Tribal Transportation Facility Inventory. The Department of Transportation's Tribal Transportation Program, which the BIA jointly administers, addresses eligible public roads in Indian Country.

The BIA provides oversight and distributes funding for the Road Maintenance program. The maintenance funds are allocated by formula to BIA Regions, which then distributes the funding to the BIA agencies in that Region or provides funding to Tribes under ISDEAA, as amended. Over 90% of the eligible Tribal governments contract the Road Maintenance program, which allows their priorities to be addressed but also provides jobs to Tribal members and capacity building.

The major work components for roads maintenance in the Great Plains, Rocky Mountain, and Northwest Regions include snow and ice control, interior pavement sealing, pavement maintenance, gravel maintenance, and remedial work on improved earth roads. In some severe winter seasons, the snow and ice control activities have consumed the majority of maintenance funds.

In FY 2022, 12% of BIA roads and 70% of BIA bridges were in acceptable condition. In FY 2023, 12% of BIA roads and 69% of BIA bridges are estimated to be in acceptable condition. In FY 2024 12% of BIA roads and 70% of BIA bridges are estimated to be in acceptable condition.

Subactivity - Tribal Government Program Oversight (FY 2024: \$12,965,000; FTE: 66):

# Program Overview:


This subactivity supports and maintains the staff responsible for fulfilling the BIA Tribal government duties at both the Headquarters and Regional offices. The staff is responsible for developing and implementing policies and initiatives strengthening a Tribe's capacity to effectively administer Federal programs funded by the BIA, as well as negotiating, monitoring, and providing technical assistance to nearly 3,200 contracts and/or compacts as authorized by ISDEAA, as amended. Other duties include the responsibilities of administering Secretarial Elections, facilitating a resolution to Tribal leadership disputes, managing judgment fund distributions, and aiding Tribal governments to develop or modify governing documents.

#### Central Oversight [FY 2024: \$2,818,000; FTE: 10]:

Central Oversight provides the headquarters direction, management, and coordination of the Office of Indian Services activities necessary for the Director of the BIA to carry out Indian Affairs' mission in meeting program responsibilities ranging from Indian self-determination services/technical assistance, to interpretation of Tribes' organic documents, to Secretarial elections, to 477 Plans which requires working with 11 other Federal agencies, to maintenance of the Federally Recognized Tribal list. The Central Oversight subactivity allows Office of Indian Services leadership and staff to provide leadership and guidance on the wide range of Tribal government activities among Human Services, Workforce Development, Tribal Government Services, Indian Self Determination, and Transportation programs, including establishing and effecting policies and procedures for each program area to be administered on a nationwide basis.

# Regional Oversight [FY 2024: \$10,147,000; FTE: 56]:

Regional Oversight provides front line support on a daily basis to Tribes exercising their Tribal sovereignty through the administration of Pub.L. 93-638 contracts. Awarding Officials ensure 638 contracts are issued timely and are properly accounted for and meet Federal reporting requirements, such as the submission of the annual Single Audit. This, in turn, ensures good administration and operation of the programs themselves. This activity also funds BIA regional and agency offices (front line field personnel) to provide Tribal government services with technical assistance and advice, examine Tribal resolutions, ordinances, and other government documents, and support Secretarial elections. Regional Oversight ensures Tribal governments have the necessary technical advice, expertise, and assistance to maintain a functioning stable government.



**Human Services** 

# **HUMAN SERVICES**

(Dollars in thousands)

Subactivity Program Element	2022 Enacted	2023 Enacted	2024 Fixed Costs	2024 Internal Transfers	2024 Program Change	2024 Request	Change from 2023 (+/-)
Social Services (TPA)	53,292	54,934	+1,352	-1,980	+25,200	79,506	+24,572
FTE	88	88			+3	91	+3
Welfare Assistance (TPA)	78,494	78,494				78,494	
FTE							
Indian Child Welfare Act (TPA)	17,313	17,848	+460	-945	+8,480	25,843	+7,995
FTE							
Housing Program (TPA)	11,736	12,219	+21	-280	+6,000	17,960	+5,741
FTE							
Human Services Tribal Design (TPA)	290	218	+4			222	+4
FTE							
Human Services Program Oversight	3,185	3,272	+122			3,394	+122
Central Oversight	959	986	+39			1,025	+39
FTE	5	5				5	
Regional Oversight	2,226	2,286	+83			2,369	+83
FTE	11	11				11	
Total Requirements	164,310	166,985	+1,959	-3,205	+39,680	205,419	+38,434
FTE	104	104			+3	107	+3

# **Summary of 2024 Program Changes:**

Request Component	Amount	FTE
Program Changes		
Social Services (TPA)	+25,200	+3
Indian Child Welfare Act (TPA)	+8,480	
Housing Program (TPA)	+6,000	
TOTAL, Program Changes	+39,680	

# **Program Description:**

To advance equity and empower underserved communities, the Bureau of Indian Affairs (BIA) Office of Indian Services (OIS) supports a community-based approach to financial assistance, child welfare, child protection, family stability, housing assistance, and supervised Individual Indian Monies (IIM) accountholders, which fully supports the Administration's commitment to advance equity across the

entire Federal Government, including those in underserved communities that have been historically denied fair, just, and equitable treatment.

# **2024 Program Activities:**

The FY 2024 request for Human Services will support:

- Supporting Tribal sovereignty by providing the resources for Tribal programs needed to allow Tribes the flexibility to shape their own destiny, reduce dependency, and foster a sustainable workforce.
- Implementing strategies to help Tribes meet the requirements under the Native American Children's Safety Act (NACSA), Pub.L. 114-165.
- Supporting the Indian Child Protection and Family Violence Prevention Act (ICPFVPA), Pub. L. 101-630 (1991) implementation Sections 3209 & 3210.
- Expanding the Tiwahe Initiative, an integrated model of service delivery, which focuses on the development of prosperous and resilient Tribal communities. The Tiwahe Initiative is Tribally driven and Tribes are incorporating their traditional values, customs, and traditions into the services provided to children and families.
- Expanding the Tiwahe component of the ICWA program and providing assistance to Tribes in better categorizing and tracking Indian Child Welfare Act (ICWA) compliance.
- Providing financial assistance through the Housing Program to eligible applicants for housing assistance to address overcrowding, homelessness, and dilapidated conditions.
- Continuing to exercise the Department's responsibility to supervised IIM accountholders.
- Continuing OIS' participation in the Tribal Access Program for National Crime Information (TAP) Kiosk Project, which helps Tribes and programs comply with the Native American Child Safety Act (NACSA) with fingerprint-based background checks in the vetting of foster parents and name-based checks in child abuse cases during child protection investigations. These activities support the joint effort with the Department of Justice (DOJ) to address the crisis of Missing and Murdered Indigenous Persons across the United States through crime prevention in the foster care systems and facilitating care for dependents of missing persons.

# **Justification of 2024 Program Changes:**

The FY 2024 budget request for the Human Services activity is \$205,419,000 and 107 FTE, a program change of +\$39,680,000 and +3 FTE from the 2023 Enacted.

#### Social Services (TPA) (+\$25,200,000; FTE: +3):

In FY 2024, an increase of \$8.0 million will support implementation of the Indian Child Protection and Family Violence Prevention Act (ICPFVPA) and \$17.2 million is targeted to expand the Tiwahe Initiative.

A request of \$8.0 million will support the ICPFVPA implementation of Section 3209 and 3210, as outlined in 25 CFR Part 63, Subpart C. This law focuses on filling the gaps in Tribal child welfare services – specifically child protection and child abuse treatment – and on ensuring better coordination

between child welfare and domestic violence programs. The BIA will continue to work with Tribes through Tribal consultation on this implementation and strengthening their support/enactment of the law specific to Tribal self-determination on what addresses the needs for their Tribal members.

The FY 2024 budget supports an expanded Tiwahe program. Tiwahe is an extensive and bold approach to furthering Indian self-determination. It allows flexibility in the administration of key Tribal programs, supports Tribal economic self-sufficiency, and strengthens Tribal cultural connections. Tiwahe fosters systemic change in the delivery of services to children and families through the integration of Tribal practices, customs, values, and traditions into the covered programs. The Tiwahe program offers Tribes the flexibility to design programming and services to address the gaps and needs of their communities. Tiwahe focuses on improving collaboration and coordination across core programs like Social Services, ICWA, Tribal Courts, Recidivism reduction, housing, and job placement and training. Funding in the FY 2024 budget will sustain the existing Tiwahe sites and expand the initiative so additional Tribes can participate across several programs. This includes a \$17.2 million increase to bolster the Social Services Tiwahe funding. The funding also will provide for three (3) new FTEs and support a National Tiwahe Program Office to allow for stronger coordination and reporting.

Across BIA programs, Tiwahe funding will continue to sustain and support the existing Tiwahe activities, such as Women and Children's Shelters, Tribal and BIA Child Protective Services and Child Welfare Workers, employment and training, housing, Tribal courts, recidivism reduction, and the Center for Excellence. New funding will allow for the expansion of the program and flexibility in the administration of additional key programs within the Tribal Justice System and Victim Advocates. This funding, in addition to the funding requested in the other Tiwahe program lines, will support adding an estimated 10 new Tiwahe sites in an effort to afford more Tribes this opportunity to exercise self-determination in addressing their community needs. The Initiative is Tribally driven, and Tribes are incorporating their traditional values, customs and traditions into the services provided to children and families.

The overall Tiwahe related funding increase in FY 2024 is \$33.5 million which includes increases in funding to the Human Services Tiwahe subactivities of Social Services \$17.2 million, ICWA \$7.5 million, and Housing Program (HP) \$2 million, as well as Tribal Justice support \$1.9 million, and Economic Development \$5 million. These increases will allow Indian Affairs (IA) to further fund the new Tribes from FY 2022 and FY 2023 for their Social Services, ICWA, and HP needs, along with bringing the 10 new sites into the program. The expansion will incorporate a stronger focus on Economic Development and Tribal Justice activities in Tribal community planning.

# Indian Child Welfare Act (TPA) (+\$8,480,000):

The ICWA increase will provide continued funding to off-reservation ICWA grants. An additional \$1 million is requested to support ICWA Tribal non-profit off-reservation grants to assist Tribes, American Indians, and Alaska Natives (AI/AN) to assert their sovereignty under ICWA to protect the rights of AI/AN children in State welfare and judicial systems. These grants also provide child protective services and case management services related to their clients in the foster care system. The Bureau will continue to distribute funds based on a competitive grant process.

The FY 2024 budget will support an expanded ICWA component of the Tiwahe Initiative. The \$7.5 million ICWA increase will be used to provide ICWA funding to the expanded Tiwahe sites outlined in the Social Services language above.

This ICWA funding will extend the capacity of the new Tiwahe sites to intervene in involuntary child custody proceedings and help prevent the removal of Indian children from their communities and families. The Tribal ICWA programs are the central contact point for Tribes and AI/AN families seeking assistance for temporary and permanent placement of Indian children, including foster care. The program supports Tribal economic self-sufficiency by providing support to families, promoting the safe and healthy development of young people, and strengthening Tribal cultural connections.

# Housing Program (TPA) (+\$6,000,000):

Of the FY 2024 budget request increase, \$2 million will support an expanded Tiwahe Housing Program. This additional funding is requested to expand the initiative to the additional Tiwahe sites outlined in the Social Services section above. The funding will give these new Tiwahe sites the leverage to develop housing assistance to single families and veterans; build energy-efficient homes and emergency shelters; address the substandard housing conditions; and collaborate with other Federal housing programs, such as those in the Department of Agriculture, the Department of Housing and Urban Development (HUD), and the Department of Veterans Affairs.

The remaining \$4.0 million of the FY 2024 request is for a general program increase to the Housing Program. This will support additional housing units by allowing for a greater number of applicants to be funded by the BIA Housing Program. This will help address overcrowded conditions and combat substandard housing conditions by serving eligible applicants needing replacement housing (Category C-1), new housing (C-2), and Category D (Down Payment Assistance). The additional funding will allow Tribes to renovate and build energy-efficient homes that include, but are not limited to, a well-constructed and tightly sealed thermal envelope (any structure that separates inside and outside air); controlled ventilation; properly sized, high-efficiency heating and cooling systems; and energy-efficient doors, windows, and appliances.

The BIA program will continue to provide housing assistance through the current methodology and serve the elderly and disabled households. In addition, Housing Program funding will offer Tribal communities the opportunity to address overcrowding, homelessness, and dilapidated conditions. It will also further leverage mortgage financing for very low-income, program eligible families and Native American Veterans.

The 2024 budget will provide additional financial assistance to American Indians/Alaska Natives (AI/AN) who cannot receive immediate housing assistance from the HUD, Native American Housing and Self Determination Act assistance program. It is BIA's policy that the Housing Program is a secondary resource for Federal financial housing assistance.

In addition, the increased Housing Program funding will help sustain housing construction projects started in FY 2021 with the monies received under the American Recovery and Reinvestment Act.

### **Human Services Overview:**

The Human Services activity consists of the following subactivities to support a variety of social programs throughout Indian Country. In addition, certain administrative costs are assessed in this activity to support government-wide, Department-wide, and BIA-wide functions performed at the BIA Central and Regional offices. Within the Social Services subactivity, services are provided in the areas of family and domestic violence, child abuse and neglect, and protective services to IIM supervised account holders who are considered to be at higher risk for exploitation, including minors, adults in need of assistance, under legal disability, or found not to be of sound mind.

## Subactivity - Social Services (TPA) (FY 2024: \$79,506,000; FTE: 91):

#### Program Overview:

Social Services (TPA) funding supports a number of activities for Tribally operated social services programs and BIA staff at the Regional field levels. Social Services funding is provided annually to approximately 300 Tribes and/or BIA field sites across the Nation. Under the umbrella of Social Services, Tribes operate a multitude of programs, including Financial Assistance and Social Services, Child Protection Services and Child Welfare (CPS/CW), Adult Protection Services (APS), supervised IIM Services, and Family and Domestic Violence. These funds provide the support for front line responders handling the child and domestic violence in Indian Country.

Social Services (TPA) funding also supports the Tiwahe Initiative, Tribal Access Program, Center for Excellence, Child Protection, and Individual Indian Monies program.

Tiwahe: Tiwahe (ti-wah-hay) means family in the Lakota language and symbolizes the interconnectedness of all living things and one's personal responsibility to protect family, community, and the environment. To empower federally recognized Tribes to realize this potential, Indian Affairs (IA) launched the Tiwahe initiative in FY 2015. Tiwahe is an extensive and bold approach to furthering Indian self-determination, because it fosters systemic change in the delivery of services to children and families through the integration of Tribal practices, customs, values, and traditions. The Tiwahe plan offers Tribes the flexibility to design programming and services to address the gaps and needs of its communities. IA currently funds Tiwahe sites (representing 61 Tribes and Alaska Native villages) including the Association of Village Council Presidents, the Fort Belknap Indian Community of the Fort Belknap Reservation of Montana (Fort Belknap Indian Community), the Pascua Yaqui Tribe of Arizona (Pascua Yaqui Tribe), the Red Lake Band of Chippewa Indians, Minnesota (Red Lake Nation), the Spirit Lake Tribe, North Dakota (Spirit Lake Tribe), and the Ute Mountain Ute Tribe. Together, the sites focus on designing and testing holistic models of integrated services that fosters collaboration among Tribal programs and with State and Federal partners.

On September 12, 2022, Indian Affairs (IA) conducted Tribal Consultation on further implementation of additional Tribal involvement and other criteria relative to the expansion of participants. The consultation was attended by 273 participants and interest in Tiwahe has been high. The Tiwahe Pilot Organizations, with assistance from IA, developed a selection framework. This framework was released on October 31, 2022, via a Dear Tribal Leader Letter that also included a request for Letters of Interest (LOIs). Thirty-five Tribal organizations submitted LOIs that provided information on the Tribe's background, issues, and how participation in the Tiwahe program would help them address those issues. The Tiwahe Pilot

Organizations and IA began reviewing the LOIs in January 2023 and will announce the new Tiwahe organizations in March 2023.

Any further expansion of Tiwahe will use this same framework, and due to the level of interest and support of Tiwahe by Tribes and Tribal organizations, IA is working to develop and implement a Tiwahe incubator. The incubator will assist Tribes and Tribal organizations in performing needs assessments and developing Tiwahe plans so, with additional Tiwahe expansion funding, there are Tribal Organizations that are ready to onboard immediately.

*TAP Kiosk Project:* The BIA and DOJ's TAP Kiosk Project provides federally recognized Tribes the ability to access and exchange data with national crime information databases for both civil and criminal purposes. The Project has a five-year plan for BIA agencies to work with Tribes to explore and offer access to kiosks to each Tribe's foster care licensing program for purposes of the Native American Child Safety Act (NACSA), Pub.L. 114-165.

Before an Indian child is placed into foster care, NACSA requires: 1) a criminal records check, including a fingerprint-based check of national crime databases of all adults in the home, and 2) a check of Tribal and State abuse and neglect registries (this includes a check of all States where the individual has lived in the past five years). The TAP Kiosk helps Tribes and the BIA Agencies meet these requirements. The TAP Kiosk Project provided social service program offices and BIA Office of Justice Services (OJS) field offices the ability to conduct federally required fingerprint-based background checks in the vetting of foster parents per the NACSA and to run name-based checks in child abuse cases during child protection investigations, the additional duties under NACSA.

*Center for Excellence:* The Center for Excellence is a comprehensive program that offers onsite, virtual, and simulated training in areas such as, but not limited to, differential response, trauma-informed care, self-care, and working with Tribal courts. The BIA funding is used to sustain and train existing staff and employ professional and other trained personnel to assist in areas such as domestic relations, family violence, alcohol and substance abuse, and incarceration.

*Child Protection:* The Child Protection Program supports implementation of the Indian Child Protection and Family Violence Prevention Act (ICPFVPA), which focuses on filling the gaps in Tribal child welfare services, specifically child protection and child abuse treatment, and ensuring better coordination between child welfare and domestic violence programs.

*Individual Monies Program:* The Individual Indian Monies Program supports Social Workers to fulfill the Secretary's responsibility to supervised IIM account holders. The BIA field IIM social workers are responsible for managing and conducting more than 750 onsite or remote annual reviews of IIM trust accounts for minors, adults in need of assistance, and adults under legal disability.

# Subactivity - Welfare Assistance (TPA) (FY 2024: \$78,494,000):

#### Program Overview:

The Welfare Assistance program offers five types of secondary assistance: General Assistance, Child Care Assistance, Non-Medical Institutional or Custodial Care of Adults, Burial Assistance, and Emergency Assistance. Eligible AI/AN are assessed, screened, and referred to primary public assistance

programs for possible assistance, such as Supplemental Security Insurance, Social Security Disability Insurance, and State-operated general assistance programs. The Welfare Assistance program in FY 2024 will continue to focus on providing funding to participating eligible members of federally recognized Tribes.

## Subactivity - Indian Child Welfare Act (TPA) (FY 2024: \$25,843,000):

#### Program Overview:

The Indian Child Welfare Act (ICWA) program is provided to Tribes as authorized under Pub. L. 95-608, the Indian Child Welfare Act of 1978. All BIA-funded ICWA programs are Tribally operated. Tribes receive ICWA TPA funding to prevent the separation of Indian families and provide assistance for family reunification. Funded ICWA activities include intervening in involuntary child custody proceedings and providing reunification and prevention services to Indian families. Tribal ICWA programs are the central contact point for Tribes and AI/AN families seeking assistance for temporary and permanent placement of Indian children, including foster care. Tribal ICWA staff also serve as the liaison between State and Tribal court systems and are the first responders to incidences of child endangerment, neglect, and abuse. The activities and work of Tribal ICWA staff have resulted in improved coordination and compliance with the law.

## The ICWA program will also continue to:

- Ensure the placement of AI/AN children in Indian foster or adoptive homes reflecting the unique values of Indian culture.
- Sustain Tribal intervention and prevention services that strengthen Indian families and communities.
- Build Tribal capacity to intervene in involuntary court proceedings and ensure Indian children are not separated from their cultural base.
- Address the gaps that exist in Tribal ICWA programs and offer resources towards the licensing of Indian foster homes, which will ensure Indian children are placed in ICWA compliance Indian foster homes when an out-of-home placement is needed.
- Provide front line support for children caught up in heartbreaking situations in their home life.
- Support the Tiwahe initiative by providing ICWA funding to expand the initiative so additional Tribes can participate.

#### Subactivity - Housing Program (TPA) (FY 2024: \$17,960,000):

#### Program Overview:

The Housing Program seeks to enhance the quality of life of qualified individuals by addressing substandard housing and homelessness for members of federally recognized Tribes. The program provides funding for housing repairs and renovations of existing homes, construction of modest replacement homes, housing down payments to use in conjunction with other Federal and State programs, or construction of modest homes for families who do not own a home but have ownership or lease of sufficient land suitable for housing. Program funding is available to federally recognized Tribes for use in providing program services to Tribal applicants who meet the eligibility criteria in 25 CFR § 256. The Housing Program targets eligible applicants and is based upon a priority ranking that includes factors such as income, age, veterans, disability, and dependent children.

The FY 2024 budget supports an expanded Tiwahe Housing Program to give new Tiwahe sites the leverage to develop housing assistance to single families and veterans; build energy-efficient homes and emergency shelters; address the substandard housing conditions; and collaborate with other Federal housing programs, such as those in the Department of Agriculture, the Department of Housing and Urban Development, and the Department of Veterans Affairs.

#### Subactivity - Human Services Tribal Design (TPA) (FY 2024: \$222,000):

#### **Program Overview:**

The Tribal Design program supports AI/AN by allowing Tribes flexibility to redesign their Social Services program delivery as authorized under the Snyder Act of 1924. This funding gives Tribes the ability to design Social Services programs that are both cost effective and fit the needs of their communities. Funding is prioritized by Tribes to this line item and is distributed directly to Tribes as base funding.

Tribes will continue developing or redesigning the line item to support the cultural and historic priorities of the Tribe to address the needs of their Tribal communities in the exercise of Tribal sovereignty.

## Subactivity - Human Services Program Oversight (FY 2024: \$3,394,000; FTE: 16):

#### **Program Overview:**

Human Services staff, in working relationships with Tribes, strive to ensure individual Indians residing on or near reservations receive emergency assistance for essential items such as food, clothing, shelter, and utility payment assistance. The long-term goal of this program is to improve the living conditions of AI/AN individuals and families.

Program Oversight staff manage and distribute program funds, which requires monitoring and working with Tribal and BIA Regional and Agency staff on a regular basis. BIA Regional social workers have combined efforts with Headquarters staff in the development of an automated database that tracks both applications for Social Services and the number of applicants receiving assistance, called the Financial Assistance and Social Services – Case Management Cloud System (FASS-CMS Cloud). Social workers provide expert assistance to Tribes and field agencies in the operation of their programs on a day-to-day basis and they interact with other Federal agencies that provide social and mental health services to Indian communities to ensure that services are coordinated. Social workers also monitor supervised IIM accounts at the field level in compliance with 25 CFR § 20 and 25 CFR § 115 in coordination with BTFA. Human Services staff are also responsible for inspecting Tribal and Federal compliance with regulations and policies by providing oversight and monitoring during the various phases/components of contracts, project activities, and inspections. These staff are one the few key responders available on Tribal lands and in remote areas servicing Tribes.

#### Central Oversight [FY 2024: \$1,025,000; FTE: 5]:

Central Oversight funding provides for staff and costs associated with the services that are performed at the headquarters level. Funds also support the annual operational and maintenance costs of the FASS-CMS Cloud is a comprehensive case management system for Social Service caseworkers. It improves Social Service workers' productivity and decision-making process by providing comprehensive case information and enabling better resource management. The system automates the application process for

services and case workflow, provides adequate tracking and records management, supports the processing of financial payments to eligible Indian clientele, and provides management reporting for performance and compliance management.

#### The program will continue to:


- Support the annual operational and maintenance costs of the FASS-CMS Cloud, including the costs associated with the FASS-CMS Helpdesk Support contract and licensing and software.
- Provide expert staff assistance in providing technical assistance and advice to field staff.
- Conduct annual OMB Circular A-123 Audits on selected BIA Agency and Regional operations.
- Update policies and procedures. An emphasis will be made to update policies and procedures to address case management duties using virtual and remote practices.
- Provide executive oversight of allocation of funds, such as Welfare Assistance, and for approval
  of withdrawals from supervised IIM accounts for big ticket requests for purchases (i.e., home,
  vehicle) as recommended by the Regions.
- Participate as a member of the Tiwahe Coordinating Team to support the National Tiwahe Coordinator and Tiwahe sites.

#### Regional Oversight [FY 2024: \$2,369,000; FTE: 11]:

Regional Oversight funding provides for Regional staff and costs associated with the technical assistance, training, and monitoring performed at the Regional Office level. The program provides oversight on the various social services programs operated by Tribes and Tribal consortia, and by BIA agency programs within each respective Region. The Regional staff is responsible for the various administrative activities associated with these programs, including managing Performance Reporting/GPRA, budgeting, Awarding Official Technical Representative (AOTR) monitoring responsibilities on Social Services contracts, and providing social workers to complement the front-line responders at the Tribal and BIA field level, many of which are solely at the Regional level.

# The program will continue to:

- Support Tribal programs geared towards Tribal culture, offer the resources needed to allow Tribes flexibility to meet their own unique needs, and foster a sustainable workforce.
- Augment or provide the front-line response in child endangerment situations and/or adults in need of care situations.
- Work with State and local communities and officials on implementation of ICWA and other Federal laws which address the protection of children and adults in need of care situations.
- Provide technical assistance, training, and monitoring performed at the BIA Field level.



# Trust – Natural Resources Management

# TRUST - NATURAL RESOURCES MANAGEMENT

(Dollars in thousands)

			2024 Fixed	2024 Internal	2024 Program		Change from
Subactivity	2022	2023	Costs	Transfers	Changes	2024	2023
Program Element	Enacted	Enacted	(+/-)	(+/-)	(+/-)	Request	(+/-)
Natural Resources (TPA)	14,250	16,903	+456	-1,918	+2,000	17,441	+538
[Land Acquisition]	[2,000]	[2,000]		[-2,000]	2,000	17,1.12	[-2,000]
FTE	48	43		-1		42	-1
[Land Acquisition FTE]	[1]	[1]		[-1]			[-1]
Irrigation Operations and Maintenance	14,169	15,269	+158		+10,035	25,462	+10,193
FTE		3			+6	9	+6
Rights Protection Implementation	45,687	49,200	+342			49,542	+342
FTE							
Tribal Management/Development							
Program	14,459	18,544	+114			18,658	+114
FTE	2	2				2	
Endangered Species	5,219	6,243	+22			6,265	+22
FTE		2				2	
Tribal Climate Resilience	31,971	34,991	+49		+13,000	48,040	+13,049
FTE		5			+10	15	+10
Integrated Resource Info Program	2,998	3,077	+122		+2,000	5,199	+2,122
FTE		16			+1	17	+1
Agriculture & Range	37,827	39,438			+1,500	42,045	+2,607
Agriculture Program (TPA)	26,046	27,147	+1,091		+1,500	29,738	+2,591
FTE	110	110			+12	122	+12
Invasive Species	11,781	12,291	+16			12,307	+16
FTE							
Forestry	60,277	66,017	+1,460	-911	+2,000	68,566	+2,549
Forestry Program (TPA)	31,062	35,539	+1,083	-911		35,711	+172
FTE		114				114	
Forestry Projects	29,215	30,478	+377		+2,000	32,855	+2,377
FTE		30				30	
Water Resources	15,802	18,426	+214	-15	+1,000	19,625	+1,199
Water Resources Program (TPA)	6,210	8,284	+116	-15		8,385	+101
FTE	2	2				2	
Water Mgmt., Planning &							
Pre-development	9,592	10,142	+98		+1,000	11,240	+1,098
FTE	9	9				9	
Fish, Wildlife and Parks	20,506	23,699	+184	+52	+1,000	24,935	+1,236
Wildlife & Parks Program (TPA)	8,550	10,731	+164	+52		10,947	+216
FTE		2				2	
Fish, Wildlife & Parks Projects	11,956	12,968	+20		+1,000	13,988	+1,020
FTE					+4	4	+4

Subactivity	2022	2023	2024 Fixed Costs	2024 Internal Transfers	2024 Program Changes	2024	Change from 2023 Enacted
Program Element	Enacted	Enacted	(+/-)	(+/-)	(+/-)	Request	(+/-)
Energy and Minerals*	31,814	33,011	+411	(1,)	+14,230	47,652	+14,641
Energy & Minerals Program (TPA)	4,298	4,426	+185		+2,000		+2,185
FTE	24	24			+6	30	+6
Energy & Minerals Projects	20,990	22,039	+128		+12,230	34,397	+12,358
FTE	17	17			+6	23	+6
Energy & Minerals Central Oversight	5,537	5,622	+83			5,705	+83
[Energy Service Center]	[4,587]	[4,672]	[+83]			[4,755]	[+83]
FTE	11	11				11	
Energy & Minerals Regional Oversight	989	924	+15			939	+15
FTE	2	2				2	
Resource Management Program							
Oversight	7,948	8,301	+258		+3,868	12,427	+4,126
Central Oversight	3,443	3,507	+83		+1,868	5,458	+1,951
FTE	11	11			+10	21	+10
Regional Oversight	4,505	4,794	+175		+2,000	6,969	+2,175
FTE	23	23				23	
<b>Total Requirements</b>	302,927	333,119	+4,897	-2,792	+50,633	385,857	+52,738
FTE	426	426		-1	+55	480	+54

# **Summary of 2024 Program Changes**

Request Component	Amount	FTE
Program Changes		
Natural Resources (TPA)	+2,000	
Irrigation Operations and Maintenance	+10,035	+6
Tribal Climate Resilience	+13,000	+10
Integrated Resource Info Program	+2,000	+1
Agriculture & Range		
Agriculture Program (TPA)	+1,500	+12
Forestry		
Forestry Projects	+2,000	
Water Resources		
Water Mgmt., Planning & Pre-development	+1,000	
Fish, Wildlife and Parks		
Fish, Wildlife & Parks Projects	+1,000	+4
Energy and Minerals*		
Energy & Minerals Program (TPA)	+2,000	+6
Energy & Minerals Projects	+12,230	+6
Resource Management Program Oversight		
Central Oversight	+1,868	+10
Regional Oversight	+2,000	
TOTAL, Program Changes	+50,633	+55

# **Program Description:**

The Indian Affairs (IA) Trust-Natural Resources Management activity supports the stewardship of trust lands in Indian Country. Natural resource programs assist Tribes in the management, development, and protection of Indian trust land and natural resources on 56 million surface acres and 59 million acres of subsurface mineral estates. These programs enable Tribal trust landowners to optimize use and conservation of resources, providing benefits such as revenue, jobs, and the protection of cultural, spiritual, and traditional resources.

IA, working in partnership with Tribes and Alaska Native Villages, is committed to the President's priority to both support Tribal Nations as they address the climate crisis and implement climate adaptation actions. Impacts of the climate crisis are unique, far-reaching, and are often felt disproportionately by American Indian and Alaska Native peoples. Vulnerabilities are particularly high across Alaska where the rate of change has been the highest in the country, but extreme weather events and other climate impacts outside Alaska are also disruptive for Tribes, Tribal economies, and subsistence lifeways. IA's direct support for adaptation planning, science access partnerships, and training opportunities enable Tribal leaders and staff to focus on adaptation planning in order to identify threats and prioritize resources to address those threats. Adaptation plans incorporate Indigenous Knowledge systems and science findings to develop robust climate adaptation strategies. IA leadership is expanding many natural resource efforts to ensure programs support and address climate adaptation through resilience planning and appropriate management plans. In addition, IA is increasing Tribal mitigation efforts such as renewable and clean energy projects and restoration efforts all while honoring self-determination, the government-to-government relationship, and environmental justice principles.

#### **2024 Activities:**

The 2024 request supports:

- Natural resources management that assists Tribes in the oversight, development, assignment and protection of Indian trust land and natural resource assets.
- Agriculture and rangeland management that promotes multiple use and sustained-yield management on over 46 million acres of trust Indian land dedicated to crop and livestock agriculture.
- Forestry management on Indian forest land in accordance with sustained yield principles in an effort to develop, maintain, and enhance forest resources.
- Reducing the inventory of forestry acres in need, improving forest health and climate adaptation, reducing the risk of resource loss to wildfires, and better supporting Tribal communities.
- The development of science, tools, and climate resilience assessment and planning, as well as adaptation grants and activities to respond to current and projected impacts of climate change to Tribal communities.
- Water resource activities including operation, maintenance, and rehabilitation of irrigation infrastructures in accordance with accepted industry standards.
- American Indian/Alaska Native Youth Initiatives.

• Providing economic opportunities to Tribes that incorporate clean energy solutions for their existing and anticipated energy and mineral demands to contribute to a sustainable future.

# **Justification of 2024 Program Changes:**

The FY 2024 budget request for the Trust-Natural Resources program is \$385,857,000 and 480 FTE, a program change of +\$50,633,000 and +55 FTE from the 2023 Enacted.

## **Natural Resources (TPA) (+\$2,000,000):**

The increase supports self-determination on Tribal trust land and natural resources and enhances Tribal authority to further Co-Management activities with federal partners for improved management, protection, and development of trust natural resource assets.

Land Acquisition [Internal Transfer: -\$2,000,000 / -1 FTE] – IA proposes the \$2 million Land Acquisition program be shifted from Trust – Natural Resources to Trust – Real Estate Services. The land acquisition funding within the Natural Resources (TPA) budget subactivity in Trust – Natural Resources (TPA) required an ecosystem, natural resource, or climate connection. Factors other than conservation need to be considered for Tribes to grow their land base. Within the Trust – Real Estate Services program, the budget includes a proposed increase of \$10 million, for a total of \$12 million targeted for landless and land limited Tribes, supporting Tribal self-determination in areas beyond the conservation requirement. There may be some cases where BIA may purchase lands, but this would often be to then place lands into trust for the Tribes. Most of the funds would be provided to Tribes for land acquisition. In addition, the budget includes a separate request of \$12 million for a Tribal Land and Water Conservation Fund (LWCF) Land Acquisition program, that will focus on land acquisition activities for conservation and outdoor recreation purposes consistent with the LWCF.

#### Irrigation Operations and Maintenance (+\$10,035,000 / +6 FTE):

This program increase includes \$5.5 million to support mandatory payments associated with Operations and Maintenance (O&M) activities across the portfolio of Indian Irrigation Projects. These costs have increased over time primarily due to price increases of labor and materials. Within this funding, the irrigation program will increase FTE by five (5) to enhance existing project management and to aid in supporting the President's priority to both support Tribal Nations as they address the climate crisis and implement climate adaptation actions for IA to continue the services provided by Indian Irrigation Projects. Funds will address O&M needs, with consideration given to Tribal input on ways to improve the O&M process.

The increase will also provide for one (1) FTE dedicated to the National Irrigation Information Management System (NIIMS) and support replacement of the NIIMS, which provides billing and collection support to 16 Indian irrigation projects at no cost to the Tribes or water users. The NIIMS legacy application was implemented in 1992. Although NIIMS V1.9 extended the useful asset life due to upgrading to the Windows Server 2016 platform, the system now is obsolete and there is an unacceptable risk in continuing to extend the use of the current system.

IA is requesting an additional \$4.535 million in funding for operation and maintenance, including purchase of electric power, for the power system of the San Carlos Irrigation Project, on a non-reimbursable basis. This funding will be used primarily to purchase electric power. Recent and severe fluctuations in the power purchase market have resulted in increased power supply costs for San Carlos Irrigation Project and depleted the reserve fund necessary to ensure continuous operation of the power system. This funding increase is a one-time investment. Additional requests may become necessary in the future, depending primarily on future power purchase costs at any of the three BIA-owned power utilities.

#### **Tribal Climate Resilience (+\$13,000,000 / +10 FTE):**

Of the \$13 million increase, \$6.0 million will support improving the long-term resilience of communities through the Community Directed Relocation, Managed Retreat, and Protect-in-Place Awards program. Seven (7) additional FTE are needed to provide planning and implementation support to those Tribal communities that are ready to develop Relocation, Managed Retreat and Protect-in-Place plans and for those needing support in implementing those activities. The funding will provide the support needed for critically vulnerable coastal communities to help sustain ecosystems that support fish, wildlife, forest, and other natural resources for critical subsistence and cultural resource needs. The funding will provide planning and design tools needed for efficient relocation, managed retreat, and protect-in-place planning and implementation. The increase will also enable coordination of Federal and non-Federal partners to improve outcomes and implement a Relocation Framework and Hazard Mitigation Framework that will assist Tribes in decision-making on whether or not they should implement full relocation, partial managed retreat, or other options. Based on recent meetings with the Tribes selected for the planning demonstration projects, funds are necessary to conduct protect-in-place activities in conjunction with the formal planning to prepare for implementation. The \$6.0 million allocated to this part of the program would be divided among twelve communities for an equal distribution amount of \$500,000.

Another component of the increase to the Tribal Climate Resilience programs is an additional \$7.0 million for the Tribal Youth Corps. This will be done through BIA's Pathways Internship Program within the BIA Office of Trust Services (OTS). Three (3) FTE will be added to stand up and implement the Tribal Youth Corps program which will bolster Tribal climate resilience efforts across Indian Country. The Pathways Internship Program targets American Indian and Alaska Native students for internships across seven different goals. This Tribal Youth Corps program will mobilize the next generation of conservation and resilience workers and maximize the creation of accessible training opportunities and good jobs. The increased funding will support additional youth participation and Youth Corps Initiatives to enhance current activities and partnerships.

#### **Integrated Resource Info Program (+\$2,000,000 / +1 FTE):**

The Integrated Resource Info Program supports the Presidential initiative to invest in Tribal climate resilience by enabling Tribes and trust managers to incorporate climate projections into their program's decision-making, to modernize the handling of Indian trust-related information and enhance data to optimize the efficacy of Indian trust assets. The increase will support the development and implementation of an IA Spatial Data Strategy Plan to support geospatial activities, including the development and use of geospatial data, providing structure and leadership to ensure secure, coordinated and effective curation, sharing and innovation for all of Indian Country. The plan will identify IA-enterprise side applications for scalable and replicable geospatial data creation and maintenance and

establish integration plans with incremental adoption. This will allow IA geospatial data to become a strategic asset and ensure it is current, accurate, open, interoperable, high quality, and shared through conscious design like storytelling with maps (web, 3D and 4D models) to communicate with Tribes.

The Integrated Resource Info Program will expand efforts to address climate adaptation through the mapping of impacted areas to support resilience planning and relocation efforts, in keeping with self-determination, the government-to-government relationship, and environmental justice principles.

#### **Agriculture & Range (+\$1,500,000 / +12 FTE):**

#### **Agriculture Program (TPA) (+\$1,500,000 / +12 FTE):**

The increase will provide for 12 new positions located at the Regional level to promote co-stewardship, conservation, multiple use, and sustained yield management carried out by IA personnel or by Tribes under Indian self-determination agreements. Climate change exacerbates the spread of noxious weeds and the related impacts on soil and vegetation inventories. This program promotes healthy environments and native species that are resilient to the impacts from climate change. Activities center on these principal responsibilities: inventory, programmatic and conservation planning, farm and rangeland improvement, monitoring of vegetation, recruitment and placement of natural resource agriculture student interns, lease and permit administration, and rangeland protection. Services are provided to Tribal programs and individual Indian landowners and land users. The increase fosters Tribal community income, employment, and economic development of Indian and Native Alaskan communities. Under the authority of the American Indian Agricultural Resource Management Act, Pub.L. 103-177, the program participates with the beneficial owners in the management of over 46 million acres of Indian land used for grazing and crop agriculture.

#### Forestry (+\$2,000,000):

#### **Forestry Projects (+\$2,000,000):**

Forestry Projects funds forest development (reforestation and stand improvement), inventory and planning, woodlands management, and the timber harvest initiative. The Portable Infrastructure Projects Initiative provides infrastructure needed to accomplish on the ground forestry and fuels work to improve forest health, improve markets for Indian Forest Products, reduce the threat of wildfire, and support local Tribal communities through the creation of jobs. This work reduces density in overstocked timber stands, creates resilience against insect, disease and threat of wildfire. Portable infrastructure such as fuelwood processors, portable sawmills, portable pelletizers, and chippers produce products such as firewood, wood pellets, dimensional lumber, and charcoal that can be used in the local community or in biomass conversion projects. Additionally, the Indian Energy Act amended the Tribal Forest Protection Act on December 18, 2018, to establish five Tribal Biomass Demonstration Projects each year, for a period of five years through December 2023. The Bureau of Land Management (BLM) was tasked with implementing the biomass projects. Increased funding will continue to support portable infrastructure that provides BIA and Tribes an opportunity to work with the BLM to develop and implement biomass projects across Tribal and government boundaries to generate renewable energy.

This increase demonstrates the Biden-Harris Administration's commitment to advance Indigenous Knowledge and science-based collaborative efforts and technical assistance. The increase provides funding that will be used to spatially illustrate the effectiveness of forestry and fuels projects, and to deliver geospatial capacity, tools, training, and technical support to forest managers for climate change vulnerability analysis, and adaptation planning tools.

#### Water Resources (+\$1,000,000):

#### Water Management, Planning & Pre-Development (+\$1,000,000):

The Water Resources program, in full partnership with Tribes, is committed to the President's priority to both support Tribal Nations and address water resources issues affecting Tribal lands caused by climate change. Funds will be used to provide technical studies to assist Tribes in data gathering of surface and sub-surface hydrology, technical studies to determine "best practice" methods for Tribes to use water, provide drought management plans for developing water conservation techniques, research water conditions that may impede healthy fish populations and undertake projects to support Indian water rights and rights protection activities for water rights claims.

The increase will provide additional support for annual water projects awards. The proposed increase will contribute to Ecosystems and Landscape Scale Conservation, a Department Priority initiative. The additional funding will empower more Indian Tribes and Alaskan Natives with the opportunity to effectively and efficiently manage their water resources. The BIA is working with the Indian Tribes and Alaskan Natives, and other agencies to provide scientific tools for strategic decision making in support of restoring clean water, restoring habitats for fish and wildlife, adapting to climate change and providing the necessary studies to deal with drought on native lands. The program awards funding for projects using BIA's published process (Notice of Revised Instructions for Preparing and Prioritizing Water Program Funding Requests, Federal Register, Vol 70, No. 201, October 19, 2005).

Additionally, this increase will support expansion of the Water Resources Technician Training program, which provides internships for native youth interested in the water sciences. Qualified students are placed in Water Resources Internship programs throughout the country with Federal and Tribal water agencies. They also become eligible as AmeriCorps Interns to work towards acquiring an AmeriCorps Education Stipend. This program develops a future workforce able to provide informed water resources management of reservation water resources.

#### Fish, Wildlife and Parks (+\$1,000,000 / +4 FTE):

#### Fish, Wildlife & Parks Projects (+\$1,000,000 / +4 FTE):

The budget includes an increase for additional staff to provide the scientific expertise required to enhance current program activities, which provide fish-producing Tribes support for associated hatching, rearing, and stocking programs. Program operations and production is a critical component to comprehensive landscape conservation with close considerations to environmental health and safety, water quality, economic benefits, rights protection, and habitat enhancement. Several future climatic scenarios could drastically affect water availability and usage at hatcheries. Altered hydrological regimes can have numerous impacts to hatchery operations that are dependent on these water sources as well as the streams

in which fish are released. Hatcheries will also face ongoing challenges as air and water temperatures increase during rearing cycles. The additional positions also will enable Tribes to modify and engage efforts measured to emerging micro- and macroclimate issues, and ensure resilience in planning, development, and operations with climate management considerations. The new positions will coordinate with regional managers, conduct outreach, track Tribal hatchery production, prepare reports and analysis linking funding to larger DOI initiatives and funding streams. This will allow better coordination with DOI initiatives and bureau counterparts to participate in crosscutting initiatives for the benefit of Tribes.

#### **Energy and Minerals (+\$14,230,000 / +12 FTE):**

#### **Energy & Minerals Program (TPA) (+\$2,000,000 / +6 FTE):**

The increase will support six (6) additional FTE for the Energy Strike Team to provide centralized Indian renewable energy expertise and expedite renewable energy resource development on Indian lands to the Regions, Agencies and Tribes. The Team will prioritize supporting case work and assisting in the advancement of long-standing pending applications. They will analyze report data, review data call responses, and determine the best approach for progress, including considerations to drafting streamlining processes.

#### **Energy & Minerals Projects (+\$12,230,000 / +6 FTE):**

The Division of Energy and Minerals Development (DEMD) provides direct technical assistance and administers two competitive grant programs for Tribes seeking to develop, market, and regulate their energy and mineral resources. DEMD is active in over 225 energy and mineral projects on 217 reservations. FTE will be added to the program to reduce the number of contracted personnel and extend the expertise of federal personnel to advance renewable energy to Indian Country.

IA will continue to engage with Tribal authorities regarding the development and management of renewable energy resources on Tribal lands. This program increase will invest in Tribal clean energy programs and provide DEMD with additional resources for both technical assistance and document processing, providing grant funding to aid Tribes in high energy cost areas to evaluate their renewable energy resources, and funding an anticipated 160 renewable and distributed power projects at various Tribes averaging \$250,000 per project. These renewable energy projects encompass solar, waste to energy, hydroelectric, geothermal, biomass, and wind resources. More than half of these are small, community-scale projects, where Tribes are seeking opportunities to reduce local energy costs and enhance energy security. One such effort is to develop and further define and quantify Tribal energy sources for industrial scale energy production. The primary purpose is to provide a reliable energy resource that could be utilized in manufacturing and industrial processes. DEMD will focus on energy using high-capacity factor (reliable and uninterrupted) such as hydroelectric, geothermal, biomass, and waste-to-energy.

These smaller renewable energy projects, where the produced energy is used locally, can have a great economic impact on the local Tribal community through job creation and energy cost savings. Smaller projects can also be easier to finance, easier for a Tribe to solely own, and easier to connect into the existing transmission system. The DEMD will enhance Tribal exploration efforts in order to develop renewable energy opportunities that facilitate Tribal economic development goals. Technical assistance

is provided through a team of engineers, geologists, economists, and business development specialists.

## Resources Management Program (+\$3,868,000 / +10 FTE):

#### **Central Oversight (+\$1,868,000 / +10 FTE):**

The increase will provide for four (4) additional FTE who are subject matter experts in the sciences, engineering, environmental science, natural resource management, forest management, or other affiliated areas with the regulatory and technical background to mitigate the environmental impact of sources of pollution, ensure compliance with regulations, and manage and preserve natural ecosystems. The funding will support enhancement of current climate resilience and adaptation initiatives that integrate resource management actions applied to a Tribe's natural resources and other resources of value.

The increase will also provide for six (6) FTE and startup costs for BIA to work towards restoration of wild and healthy populations of American Bison and the prairie grassland ecosystem through collaboration among DOI Bureaus and partners such as other federal agencies, states, Tribes, and landowners using the best available science and Indigenous Knowledge. BIA will use the increase to support the Bison conservation activities to include Tribal herd development, to support Tribes in establishing large bison herds and restoring grassland ecosystems on Tribal lands and provide for Tribes to expand their bison herds and enter into co-stewardship agreements for bison management.

#### **Regional Oversight (+\$2,000,000):**

The increase will provide for additional resources to each Region to advance co-stewardship and natural resources management at the field level. The increase will also support technical assistance and management of program activities within the relevant Regions for the restoration of wild and healthy populations of American Bison and the prairie grassland ecosystem through collaboration among DOI Bureaus and partners such as other federal agencies, states, Tribes, and landowners using the best available science and Indigenous Knowledge. BIA Regions will use the increase to support the Bison conservation activities to include the collection and management of inventory and other data related to the development of Tribal herds, to support Tribes in establishing large bison herds and restoring grassland ecosystems on Tribal lands and provide for Tribes to expand their bison herds and enter into costewardship agreements.

# **Trust – Natural Resources Management Overview:**

The Trust-Natural Resources Management program assists Tribes in the management, development, and protection of Indian trust land and natural resource assets. The resource management activities provide many benefits to the landowner such as revenue, jobs, the protection of cultural, spiritual, and traditional resources, and the advancement of environmental justice.

While a significant part of the Trust-Natural Resources Management activity is executed under contracts and compacts with Tribes, some Tribes still rely on direct services from IA in order to execute Trust programs. Trust-Natural Resources Management is comprised of the following subactivities: Natural Resources; Irrigation O&M; Rights Protection Implementation; Tribal Management/Development Program; Endangered Species; Tribal Climate Resilience, Integrated Resource Information Program;

Agriculture and Range; Forestry; Water Resources; Fish, Wildlife, and Parks; Energy and Minerals, and Program Oversight.

In addition, certain administrative costs are assessed in this activity to support government-wide, Departmental, and IA-wide functions performed at regional or central offices.

# **Subactivity - Natural Resources (TPA) (FY 2024: \$17,441,000; FTE: 42):**

#### **Program Overview:**

The overall Trust-Natural Resources Management program fulfills Indian trust responsibilities through the improved management, protection, and development of Indian land and natural resource assets. The Tribal programs manage their own natural resources in compliance with Federal regulatory requirements and operate under contract or compact. The FTE outlined within this budget subactivity are located at the agency level to provide direct service to Tribes that do not have Pub.L. 93-638 contracts or compacts.

In FY 2024, IA is proposing a \$2.0 million increase to this program to support co-management activities in coordination with Federal partners for improved management, protection, and development of Indian lands and natural resource assets.

# Subactivity - Irrigation Operations and Maintenance (FY 2024: \$25,462,000; FTE: 9):

#### Program Overview:

The Irrigation Operations and Maintenance program manages water resources on Indian lands. Activities include operation, maintenance, and rehabilitation of irrigation infrastructures in accordance with accepted industry standards. A substantial portion of the budget request is comprised of payments required by established legal directives. These payments are made to both revenue-generating irrigation projects and to a number of smaller irrigation systems. The program also provides reimbursement to the Bureau of Reclamation (BOR) for water storage costs on behalf of the Tribes served; continued delivery of water by and to irrigation systems as required by law, court order, or contractual agreement; and proportionate cost-share payments legally required to be made to Indian projects that are a part of, or adjacent to, non-Indian irrigation facilities.

The program also provides funding for operation and maintenance needs on the Navajo Indian Irrigation Project (NIIP) for the Gallegos Pumping Plant, the three minor pumping plants, the Pinabete substation, and four major pumping plants and associated lateral facilities. The program maintains basic operations.

Funding is now included to address operations and maintenance, including purchase of electric power, for the power system of the San Carlos Irrigation Project. This funding increase will be used primarily to purchase electric power. Recent and severe fluctuations in the power purchase market have resulted in increased power supply costs for San Carlos Irrigation Project and depleted the reserve fund necessary to ensure continuous operation of the power system.

The following table illustrates the allocation of funding dollars in thousands for the noted fiscal years, and an estimated allocation of funds for FY 2024:

	FY	FY	FY
Irrigation O&M Funding Distribution	2022	2023	2024
	Actuals	Enacted	Request
Court Orders and Legislated Requirements			
Ft. Hall Indian Irrigation Project, Idaho	748	748	750
Ft. Hall - Michaud & Minor Units, Idaho	386	386	390
San Carlos Irrigation Project - Indian Works, Arizona	4,561	4,561	5,000
Gila River Water Commissioner, Arizona	0	0	0
Navajo Indian Irrigation Project, Arizona	5,500	5,500	6,696
Uintah Indian Irrigation Project, Utah	277	277	350
Middle Rio Grande Pueblos, New Mexico	851	851	1,100
Middle Rio Grande Designated Engineer	150	150	150
Total Court Orders and Legislated Requirements	12,473	12,473	14,436
Water Storage (Bureau of Reclamation)			
Wapato Indian Irrigation Project, Washington	442	442	700
Fresno Dam for Fort Belknap Indian Irrigation Project, Montana	34	34	40
Total Water Storage (Bureau of Reclamation)	476	476	740
Contracts (Contractual Carriage and OM&R Agreements)			
Tongue River Water Users Association, Montana	56	56	56
Two Leggins/Bozeman Trail Drainage Assn., Montana	9	9	9
Newlands/Fallon Irrigation District, Nevada	293	293	320
Coachella Valley Water District, California	43	43	43
Pojoaque Valley Water District, New Mexico	37	37	37
Pine River Irrigation District, Colorado	47	47	50
Total Contracts (Contractual Carriage and OM&R)	485	485	515
Total Irrigation O&M Mandatory Payments	13,434	13,434	15,691
Irrigation O&M Support Contracts and Rehabilitation			
Irrigation O&M Support Contracts and Rehabilitation	732	1,832	5,158
Last Chance Ditch Company, City of Escondido	3	3	3,136
Walker River Irrigation Project	0	0	75
Power System of San Carlos Irrigation Project	0	0	4,535
Total Irrigation O&M Support Contracts & Rehabilitation	735	1,835	
		,	,
Total Costs	14,169	15,269	25,462

In FY 2024, this increase supports mandatory payments associated with Operations and Maintenance (O&M) activities across the portfolio of Indian Irrigation Projects. These costs have increased over time primarily due to price increases of labor and materials. The irrigation program, in full partnership with Tribes, is committed to the President's priority to both support Tribal Nations as they address the climate crisis and implement climate adaptation actions for IA. Funds will address O&M needs, with consideration given to Tribal input on ways to improve the O&M process.

The increase will also support replacement of the National Irrigation Information Management System (NIIMS) which provides billing and collection support to 16 Indian irrigation projects at no cost to the Tribes or water users. The NIIMS legacy application was implemented in 1992. Although NIIMS V1.9 extended the useful asset life due to upgrading to the Windows Server 2016 platform, the system now is obsolete and there is an unacceptable risk in continuing to extend the use of the current system.

# **Subactivity - Rights Protection Implementation (FY 2024: \$49,542,000):**

#### Program Overview:

The Rights Protection Implementation (RPI) program supports the implementation of Federal court actions. These cases recognize and protect court decisions and orders implemented through this program including *United States v. Washington, United States v. Michigan, Lac Courte Oreilles v. Voigt, United States v. Oregon, Minnesota v. Mille Lacs,* and *Grand Portage v. Minnesota*. In addition, this program supports the implementation of the US/Canada Pacific Salmon Treaty (PST) and reserved treaty rights to hunt, fish, and gather within and without reservation territories. These rights apply beyond particular reservation boundaries and are shared among multiple Tribes. Therefore, they have intertribal comanagement implications as well as implications for management with other jurisdictions.

The goal of this program is to ensure compliance with Federal court orders by assisting in implementing effective Tribal self-regulatory and co-management systems. Contract agreements are designed to assure proper regulation and management of off-reservation fish, wildlife, shellfish, and plant gathering activities, provide conservation enforcement, and perform the necessary assessment and habitat protection activities that help ensure abundant and healthy populations of ceded territory resources. The benefits of these programs accrue not only to Tribes, but also to the wider communities as well, because protection and enhancement of ceded territory natural resources and habitats benefit all users of those resources. In particular, there are 49 Tribes whose off-reservation hunting, fishing, and gathering rights in the Pacific Northwest and Great Lakes regions are supported by this program. Five umbrella intertribal organizations assist the Tribes in implementing relevant court orders and carrying out co-management responsibilities.

Rights Protection Implementation Distributions					
_	FY	FY	FY		
Program	2022 Actuals	2023 Enacted	2024 Request		
Western Washington (Boldt Decision)	11,047	11,603	11,689		
Washington State Timber Fish & Wildlife	3,541	3,720	3,748		
Columbia River Fisheries Mgmt	5,942	6,241	6,287		
Columbia River-In Lieu Sites Law Enforcement	1,500	1,575	1,587		
Columbia River-In Lieu Sites Construction	0	1,300	1,300		
Columbia River-Fishing Access Site Operations	1,700	1,700	1,700		
U.S. Canada Pacific Salmon Treaty	6,467	6,792	6,842		
Salmon Marking	1,383	1,452	1,463		
Great Lakes Area Resource Mgmt	7,268	7,633	7,689		
Chippewa/Ottawa Resource Authority	5,245	5,509	5,550		
Chippewa/Ottawa Treaty Fisheries	[3,147]	[3,305]	[3,330]		
Chippewa/Ottawa Inland Consent Decree	[2,098]	[2,204]	[2,220]		
1854 Treaty Authority	1,071	1,125	1,133		
Youth Program Initiatives	523	550	554		
Total	45,687	49,200	49,542		

The RPI program supports the implementation of Federal court orders that resulted from decisions in complex, off-reservation treaty rights litigation. IA monitors and provides technical assistance annually for 49 rights protection contracts and compacts. This program ensures compliance by implementing treaty-related effective Tribal self-regulatory and co-management systems.

This program is carried out by Tribes and Tribal organizations according to individual needs in fulfilling their treaty rights. This varies from Tribe to Tribe, so there are no across-the-board performance measures for the program. Below is information regarding results from the various activities carried out by these organizations.

The Rights Protection Implementation (RPI) program provides base funding for affected Tribes to meet Federal court litigation and mitigation responsibilities in the conservation and management of fish and wildlife resources which directly ties to the Administration's efforts to honor commitment to Indian Country. The RPI funding has helped Tribes to produce professional Tribal fish and wildlife management programs that are achieving high results for their communities. Climate change is affecting and will continue to affect every type of natural resource. The distributions of plant, fish, and animal species will continue to change as altered climatic conditions impact ecosystems and amplify existing environmental concerns. As species distributions change, the conservation of wildlife will require similar shifts in protected natural areas, and accommodations in land use and development will become necessary.

# **Rights Protection Implementation Core Programs**

Great Lakes Area Resources Management Program - This program is contracted through a longstanding contract with the Great Lakes Indian Fish and Wildlife Commission (GLIFWC) and its eleven member Tribes in Wisconsin, Minnesota, and Michigan. For over 25 years, Rights Protection Implementation funding has been provided to the GLIFWC to fulfill treaty obligations and associated Federal court orders. Funding for this program fulfills a portion of the United States' obligations as a signatory to the Treaties of 1836, 1837, 1842, and 1854 and furthers the United States' policy to foster and support Tribal self-governance and self-determination.

Great Lakes Intertribal Fish and Wildlife Commission (GLIFWC) - Omashkooz co-management results in a new harvest opportunity for Wisconsin State and Tribal hunters. Omashkooz [Ojibwe] (Eastern elk, Cervus elaphus canadensis) is a native species and was regularly hunted in portions of the 1837 and 1842 Chippewa ceded territories. It is estimated that the last elk in Wisconsin disappeared around 1868.

As part of the restoration effort, GLIFWC worked with the Wisconsin Department of Natural Resources (WIDNR) to complete and publish a Wisconsin Elk Habitat Suitability Analysis. That analysis used Geographic Information Systems (GIS) to analyze biological and social factors to provide guidelines for elk reintroduction and co-management strategies. It provided guidance to the various agencies to locate translocated elk from Michigan.

In 1995, 25 elk were released into the Chequamegon National Forest. The WIDNR, US Forest Service (USFS) and GLIFWC have collaborated over the ensuing years to foster and enhance the elk population. Populations were monitored, augmented with elk from Kentucky and moved around the elk range in order to increase the size and genetic diversity of the elk population. Now, a quarter century after those first wild elk were reintroduced, and after the extensive efforts of the elk team, the herd has grown to a level that allows a bull-only hunting season.

GLIFWC expands waabezheshi (American Marten) research with partners in the Apostle Islands National Park - American marten (Martes americana, or waabezheshi [Ojibwe]) were present in Wisconsin prior to European settlement and distributed throughout the 1836, 1837, 1842 and 1854 Chippewa ceded territories. Unregulated trapping and habitat destruction reduced marten numbers by the early 1900's and the last native marten disappeared from Wisconsin by 1925. Martens were classified as a Wisconsin State-endangered species in 1972 and classified as a Tribally endangered species in 1990. Waabezheshi is a clan animal for the Ojibwe people, the village protectors and providers. Martens are identified by the USFS as a management indicator species. For all of these reasons, martens are worthy of protection and enhancement.

GLIFWC is collaborating with Federal, State, and Tribal natural resource agencies along with educational institutions to monitor marten distribution and collect and analyze DNA samples. There are several monitoring projects underway and project partners include the Apostle Island National Lakeshore, Wisconsin Department of Natural Resources, Red Cliff Treaty Natural Resource Office, Bayfield High School, Northland College and University of Wisconsin-Madison.

Columbia River Inter-Tribal Fish Commission (CRITFC) - CRITFC, formed in 1977, is recognized as a global leader in protecting and restoring treaty-based fisheries and implementing cost-effective management strategies. CRITFC is committed to the comprehensive management plan, Wy-Kan-Ush-Mi Wa-Kish-Wit "The Spirit of the Salmon" oriented to these long-term goals: restore anadromous fishes to the rivers and streams that support the historical, cultural, and economic practices of the Tribes; emphasize strategies that rely on natural production and healthy river systems to achieve this goal; protect Tribal sovereignty and treaty rights; and reclaim the anadromous fish resource and the environment on which it depends for future generations.

<u>Fisheries Management & Science Departments</u> - The CRITFC Tribes are leaders in fisheries restoration and management working with State, Federal and private entities to halt the decline of salmon, lamprey and sturgeon populations and rebuild them to levels that support ceremonial, subsistence, and commercial harvests. To achieve these objectives, the Tribes' actions emphasize "gravel-to-gravel" management including supplementation of natural stocks, healthy watersheds and collaborative efforts.

Columbia River-In Lieu Sites Law Enforcement - CRITFC's Enforcement Department (CRITFE) patrols 150 miles of the Columbia River, including its shorelines in Oregon and Washington. In this area, CRITFC is the primary provider of enforcement services at 31 In-lieu and Treaty Fishing Access Sites (IL-TFAS) developed pursuant to Pub.L.87-14 and Pub.L.100-581 for use by treaty fishers from the Commission's four member Tribes: the Confederated Tribes and Bands of the Yakama Nation, the Confederated Tribes of the Umatilla Indian Reservation, the Confederated Tribes of the Warm Springs Reservation of Oregon, and the Nez Perce Tribe. CRITFC's officers have obtained BIA Special Law Enforcement Commissions to aid their efforts protecting and serving Tribal members and Federal trust properties along the Columbia River.

<u>Columbia River-In Lieu Sites O&M</u> – The FY 2024 budget includes funding for Operations and Maintenance (O&M) of the 31 In-lieu and Treaty Fishing Access Sites (IL-TFAS) CRITFC manages on the Columbia River.

Chippewa-Ottawa Resource Authority (CORA) - CORA and its member Tribes in Michigan have contracts to implement two Consent Decrees in *United States v. Michigan*. Both decrees were negotiated by CORA's member Tribes, the United States, the State of Michigan, and amicus groups.

The 2000 Consent Decree delineates the regulatory, management, and harvest allocation framework for the fishery resources reserved by the Tribes in Article Thirteen of the Treaty of March 28, 1836 (7 Stat. 491), as judicially recognized in *United States v. Michigan*, 471 F. Supp. 192 (W.D. Mich. 1979). The 2000 Decree is the second allocation agreement ordered by the Court, succeeding the 15-year Consent Decree issued in May 1985. It provides for the allocation of harvest opportunity in the treaty waters of Lakes Superior, Michigan, and Huron; a fisheries enhancement program; expanded conservation enforcement; and other resource programs for a term of 20 years.

The *United States v. Michigan* litigation was expanded in 2003 to include delineation of the inland rights reserved by the Tribes in Article Thirteen of the Treaty of March 28, 1836. Until 2003, only the rights to

fish in the ceded portions of the Great Lakes under Article Thirteen had been litigated. After engaging in substantial discovery, the parties determined in 2006 to seek settlement of several harvesting issues. A Consent Decree was entered on November 2, 2007, in *United States v. Michigan* (Inland Consent Decree), covering the approximately 14 million acres of land and inland bodies of water of the 1836 Treaty. Unlike the Great Lakes allocation Consent Decrees of 1985 and 2000, the Inland Consent Decree has no end date.

The Inland Consent Decree clearly outlines the Tribes' obligations and responsibilities to protect and enhance the inland natural resources; to establish appropriate regulations of member harvesting activities; to provide adequate law enforcement personnel to ensure that such harvesting is conducted in compliance with applicable law; to provide judicial forums for the adjudication of any alleged violations; and to establish, implement, and maintain joint information and management activities through CORA.

The five Tribes that make up CORA are Bay Mills Indian Community, Grand Traverse Band of Ottawa and Chippewa Indians, Little River Band of Ottawa Indians, Little Traverse Bay Bands of Odawa Indians, and Sault Ste. Marie Tribe of Chippewa Indians. Through CORA, these five member Tribes engage in a total of 45 inter-agency and/or inter-governmental memberships involving fisheries or environmental management.

In order to sustain the Great Lakes fisheries, CORA Tribes produce approximately 1.6 million fingerlings annually in their fish hatcheries. Most of the fish produced from these hatcheries are Walleye but Lake Herring and Lake Sturgeon are also produced.

Western Washington Fisheries Management - This is a cooperative program with the State of Washington and private timber companies to improve forest practices on State and private lands with the result of providing protection for fish, wildlife, water quality, and other natural resources while providing long-term stability for the timber industry. The Timber, Fish and Wildlife (TFW) agreement was a landmark event between Tribes, State agencies, the timber industry and environmental groups. The agreement laid the framework for improved cooperation and working relations between the parties to maintain a viable timber industry and at the same time provide protection for public and Tribal resources including fish, wildlife and water, as well as the cultural/archaeological resources of Tribes. The TFW agreement has been the cornerstone for resolving resource issues on forestlands. The project is contracted by the Northwest Indian Fisheries Commission and individual Tribes in the State of Washington. Tribes coordinate continuing treaty harvest management, population assessment, habitat protection, stock enhancement, and data gathering programs involving fish, wildlife, and shellfish resources to which Indian treaty rights were reaffirmed in *United States v. Washington* (Boldt Decision).

Northwest Indian Fisheries Commission (NWIFC) - The Northwest Indian Fisheries Commission (NWIFC) is a natural resources management support organization for the western Washington Indian Tribes with treaty-reserved fishing, hunting and gathering rights. The NWIFC receives its policy and programmatic direction from its 20 member Tribes. Below is more detailed information on the NWIFC's programs supported in large part by the Western Washington program.

<u>Fisheries Services</u> - The NWIFC Fisheries Services provides a wide array of programs and services that directly assist Tribal participation in numerous fishery management planning and implementation processes.

<u>NWIFC Hatchery Program</u> - The NWIFC Hatchery Program is designed to support the member Tribes' hatchery operations. The NWIFC provides technical assistance and other direct services to ensure Tribal hatcheries operate as effectively and efficiently as possible.

<u>NWIFC Tribal Fish Health Center</u> - The Tribal Fish Health Center (TFHC) provides fish health services to the western Washington treaty Tribes.

<u>NWIFC Information and Education Services</u> - Information and Education Services (IES) is an information clearinghouse on natural resource issues important to western Washington treaty Tribes. IES also works with State and Federal agencies, organizations and the public in cooperative information and education efforts regarding natural resource issues important to Tribes.

<u>NWIFC Habitat Services</u> - The NWIFC Habitat Services supports Tribal habitat recovery and protection priorities by providing Tribes with policy assistance and technical support on a wide array of issues and through numerous venues.

<u>NWIFC Wildlife Program</u> - The NWIFC wildlife program provides coordination and support services to its member Tribes on a variety of wildlife management issues and projects.



The Skokomish Tribe's fisheries staff seines the restored estuary to determine which fish species are using the side channel while migrating to and from Hood Canal.

Washington State Timber-Fish-Wildlife Project - This is a cooperative program with the State of Washington and private timber companies to improve forest practices on State and private lands with the result of providing protection for fish, wildlife, water quality, and other natural resources while providing long-term stability for the timber industry.

Salmon Marking - Beginning in 2003, Congress directed all salmon released from federally funded hatcheries be marked so they could be identified for conservation purposes. In response, the Tribes developed an extensive program to mass mark hatchery production. Mass marking enables certain sport fisheries to be a "mark selective" fishery so anglers can distinguish between abundant hatchery salmon and their naturally produced counterparts. Mass marking also provides additional tools for evaluating and managing hatchery programs. The Tribes annually mass mark more than 5.5 million fish. Millions more are mass marked by the State, U.S. Fish and Wildlife Service, and the Canadian Government.

1854 Treaty Authority - Contract agreements with the 1854 Treaty Authority and its member Tribes in Minnesota facilitate resource management activities required by Federal court rulings and associated Tribal-State agreements resulting from *Grand Portage* v. *Minnesota*.

The 1854 Treaty Authority is an inter-Tribal natural resource management organization that manages the off-reservation hunting, fishing, and gathering rights of the Bois Forte and Grand Portage Bands of the Minnesota Chippewa Tribe in the territory ceded under the Treaty of 1854. The 1854 ceded territory contains approximately 6,400,000 total acres. The land and water base includes: 4,000,000 forested acres; 500,000 lake acres; 75,000 wetland acres; Lake Superior, 1,400,000 acres; and 425,000 acres for other uses.

Pacific Salmon Treaty (PST) - The Pacific Salmon Treaty (PST) of 1985 establishes fishing regimes from Southeast Alaska to the Oregon Coast. Regimes are set consistent with the allocation and conservation principles of Federal treaty fishing right cases (*United States v. Washington* and *United States v. Oregon*). Tribal policy representatives sit on the Pacific Salmon Commission (PSC) and the Southern and Fraser panels. Tribal representatives serve on the technical committees, which provide information to the panels and the PSC.

In 2018, the PSC completed negotiations for revised fishing regimes for Chinook, Coho, and Chum salmon. The revised fishing regimes will be in place until 2028. RPI funding allows the 25 Tribes named in the Pacific Salmon Treaty Act of 1985 to participate in the policy and technical processes associated with the negotiation and implementation of the Annex Chapters of the PST. These activities include the PSC Tribal Caucus, which provides a forum for policy and technical input to the Tribal Commissioners and Panel Members. RPI funding also assists the Tribes in collecting the field data necessary to implement the PST.

# Subactivity - Tribal Management/Development Program (FY 2024: \$18,658,000; FTE: 2):

#### Program Overview:

Individual Tribes have jurisdiction over hunting and fishing activities on trust lands, and the Tribal Management/Development Program (TMDP) supports Tribal self-determination by allowing Tribal management of fish and game programs on Indian reservations. The program activities implemented under TMDP are not court ordered but provide a means for Tribes to prioritize and implement natural resource management activities for their communities.

Contract agreements are executed with individual fish and wildlife resource Tribes to accomplish management objectives. Tribes administer programs that contribute significantly towards economic development and meet the growing national demand for outdoor recreation and tourism. These programs ensure the protection of millions of acres of habitat necessary for the conservation of fish, wildlife, and plant resources.

All management objectives are set by the respective Tribal governments; IA monitors contract agreements for each Tribe to ensure program compliance and the appropriate use of funds. The established Tribal programs funded through the Tribal Management Development Program are listed as follows:

#### **TMDP Core Programs**

Alaska Native Subsistence Program - The Alaska Subsistence program funding supports subsistence hunting, fishing, and gathering plus use of all wild resources (birds, mammals, fish, and plants) from the tundra, forests, streams, rivers, lakes, seashore, and ocean environments of Alaska. Subsistence practices are closely bound to the lifestyle of Alaska Natives, who have long relied upon the land to not only provide physical sustenance, but also to continue rich and diverse cultural traditions. Funds will support and expand projects in targeted areas across Alaska that involve Tribal cooperative management of fish and wildlife, to improve Tribal access to subsistence resources, and to also support IA's role in the Federal Subsistence Management Program in implementing Title VIII of the Alaska National Interest Land Conservation Act (ANILCA).



Nelchina Caribou as they migrate through the Ahtna Traditional Territory

Tribal Fish & Game Projects - This program provides base funding for 26 Tribal fish and game management programs and enforcement of Tribal fish and wildlife codes through acquisition of conservation law enforcement officers. The development and enforcement of fish and game codes is the cornerstone of fish and wildlife management, and Tribal lands provide an important component of fish and wildlife habitats across the larger landscape. These funds allow Tribes to manage habitat and fish and wildlife resources while also collaborating with adjoining land managers to accomplish landscape-level management needs.



Nez Perce youth planting willow stands to recover beaver populations.

Native American Fish & Wildlife Society - For more than 35 years, the Native American Fish & Wildlife Society (NAFWS), a non-profit, has addressed needs of its 227 member Tribes directly, through conferences, training, and youth education; and indirectly through ongoing support of, and providing venues for government consultations, discussions, and by participating with innovative projects and initiatives in Indian Country. Through its years of assisting Tribal efforts to build capacity and services, the NAFWS enriches Tribes through its mission: assisting Native American and Alaska Native Tribes with conserving, protecting, and enhancing their fish, wildlife, habitat, and cultural resources.



Conservation Law Enforcement officer training provided by NAFWS

Lake Roosevelt - Provides funds for the Confederated Tribes of the Colville Reservation and the Spokane Tribe of the Spokane Reservation as part of an MOU to conduct law enforcement and safety patrols along over 150 miles of the shoreline of Lake Roosevelt, in north central Washington State.



Lake Roosevelt Northern Pike Suppression and Monitoring Project

Upper Columbia United Tribes (UCUT) - The UCUT is comprised of the Coeur d'Alene Tribe, Confederated Tribes of the Colville Reservation, Kalispel Indian Community of the Kalispel Reservation, Kootenai Tribe of Idaho, and the Spokane Tribe of the Spokane Reservation. The UCUT continues its mission to serve its member Tribes' needs and interests by coordinating and uniting fish and wildlife mitigation and restoration work, and developing and participating in efficient local, regional, national, and international partnerships and cooperative relationships that result in direct on-the-ground implementation of efficient and cost-effective projects. The UCUT perform essential government functions to facilitate Federal trust responsibilities concerning the use, protection, and restoration of public resources, with significant benefits provided to regional economies across the Northwest.



Upper Columbia United Tribes release salmon into Tribal waters.

Lake Superior Co-management of Wisconsin Waters (LSCMWW) - Tribal commercial fishing in Wisconsin waters of Lake Superior under the Treaty of 1842 (7 Stat. 591) and Treaty of 1854 (10 Stat. 1109) with the Chippewa was affirmed in State v. Gurnoe, 53 Wis. 2d 390 (1972), which dismissed State prosecution against Tribal fishermen and initiated the current system of Tribal self-regulation. The US District Court for the Western District of Wisconsin also dismissed allegations from State prosecutors

against Tribal fishermen in *United States v. Peterson*, 82CR7OU (1984), in light of the regulatory provisions contained in the Lake Superior Fishing Agreement, first adopted in 1981, between the Red Cliff and Bad River Bands of Lake Superior Chippewa Indians of Wisconsin and the State of WI. Prior to and since the Federal court's decision in *US v. Peterson*, the Tribes have maintained sovereign rights to regulate Treaty harvest and cooperatively manage the Lake Superior fishery through subsequent renditions of the agreement in 1991, 1995, 2005, and 2018.

*Inter-Tribal Buffalo Council (ITBC)* - The Inter-Tribal Buffalo Council (ITBC), was established in 1992 to return buffalo to Indian Country in order to preserve the historical, cultural, traditional, and spiritual relationship between buffalo and Native Americans for future generations. Since its inception nearly 30 years ago, ITBC's membership has grown to 69 Tribes in 19 States, representing nearly one-million enrolled Tribal members on 32 million acres of Tribal land.



The efforts and commitments of our Tribes recognizes the need and support for food sovereignty, economic development, and opportunities for establishing a healthy food source to improve health-related issues.

National Bison Range – Confederated Salish and Kootenai Tribe - The aboriginal homeland of the Confederated Salish and Kootenai Tribes (CSKT or Tribes) is located in present-day western Montana, northern Idaho and north into Canada. In 1855, the Tribes and the United States entered into the Hellgate Treaty, in which the Tribes ceded to the United States a significant portion of their aboriginal territory and reserved to themselves the Flathead Indian Reservation (Reservation) in northwestern Montana. The Hellgate Treaty expressly reserved to the Tribes the rights to hunt, fish and gather on and off Reservation. In addition, the Treaty recognized the Tribes' right to an agrarian lifestyle based on extensive, economically viable agricultural lands within the Reservation. On December 28, 2020, the Montana Water Rights Protection Act (Act) became law. The Act directed the National Bison Range to be relinquished from the U.S. Fish and Wildlife Service and be taken into trust and managed by the CSKT. This funding provides support for the CSKT to carry out the oversight and management of that bison range.

Wetlands/Waterfowl Management (Circle of Flight) - The Circle of Flight program is the Midwest Region's waterfowl and wetland enhancement program. Up to 39 federally recognized Tribal entities are eligible to participate in this program including the Great Lakes Indian Fish and Wildlife Commission and the 1854 Treaty Authority. Tribes in the Midwest Region have a land base of almost 62 million acres comprising of reservations and treaty-ceded territories including almost five million acres of wetlands.

The Circle of Flight program supports Tribal wetland rehabilitation, waterfowl habitat enhancement, and wild rice production projects on Indian Lands and ceded territories in the States of Minnesota, Wisconsin, and Michigan. Improved Tribal wetland habitats support local wildlife populations, increased habitat availability for tens of thousands of additional ducks and geese in spring and fall migrations, expanded hunting opportunities for Tribal members and the general public, economic development possibilities for Tribes, and enhanced wild rice gathering opportunities that are essential for maintaining Tribal lifeways. Wild rice is a cornerstone resource that strengthens Tribal culture and wildlife habitat. Tribes effectively manage over 200,000 acres of natural wild rice beds and, in the process, provide significant waterfowl feeding and nesting areas that are unique to the Midwest Region.

Chugach Regional Resource Commission (CRRC) - CRRC is a Tribal non-profit consortium comprised of seven Alaska Tribal governments and non-profit organizations located within Alaska's Chugach Native Region in south central Alaska. CRRC has been working with its member Tribes for over 30 years in natural resource management and development. These include the Native Villages of Nanwalek, Port Graham, Chenega, Tatitlek, Eyak, and the Qutekcak Native Tribe and Valdez Native Tribe non-profit organizations. The success of these programs from both an economic and a social standpoint has made them an integral part of overall Tribal development.

Salmon and Steelhead Habitat Inventory and Assessment Program (SSHIAP) - In 1995, the Northwest Indian Fisheries Commission (NWIFC) and the State of Washington established the SSHIAP as a partnership-based information sharing project. SSHIAP provides data management, sharing, and analysis on freshwater, marine, and nearshore habitat, and salmonid stock distributions within western Washington State. The goal of SSHIAP is to advance the understanding of fish and wildlife habitat by promoting the development, acquisition, dissemination, and delivery of key habitat information to resource managers, researchers, and policy makers. SSHIAP organizes data using a geographic information system (GIS) that allows for local watershed and regional scale analysis. This analysis assists the State of Washington and Tribes by identifying salmonid habitat protection and restoration needs, and tracking status and trends in habitat conditions over time. GIS enhances the ability of SSHIAP to integrate and analyze habitat information acquired from a wide variety of sources.

SSHIAP uses a web-based interactive map service, which enables managers, scientists and the general public to access information about their individual watersheds and the region which surrounds them. Objectives are to document past and present habitat conditions, build a consistent approach to storing and analyzing habitat and monitoring data, assess habitat quantity and quality, assess relationships between stocks and habitat, and recommend integrated protection and restoration strategies.

TMDP Funding Allocations						
	FY	FY	FY			
Region/Tribe	2022	2023	2024			
	Actuals	Enacted	Request			
Fort Hall	336	509	509			
Nez Perce	309	468	468			
Yakama	635	963	963			
Lake Roosevelt	662	724	724			
Upper Columbia United Tribes	589	644	644			
Salmon and Steelhead Habitat Inventory and Assessment Program	830	907	907			
National Bison Range – Confederated Salish and Kootenai Tribes	1,000	2,093	2,093			
Ute Mountain	69	106	106			
Zuni	91	137	137			
Bad River	187	284	284			
Great Lakes Tribes	34	52	52			
Lac Courte Oreilles	101	154	154			
Lac Du Flambeau	213	323	323			
Mole Lake	85	129	129			
Red Cliff	264	400	400			
St Croix	97	147	147			
Stockbridge-Munsee	34	52	52			
Circle of Flight	707	773	773			
Lake Superior Co-management of Wisconsin Waters	350	383	383			
Blackfeet	267	405	405			
Crow	38	57	57			
Fort Belknap	64	96	96			
Fort Peck	198	301	301			
Northern Cheyenne	42	64	64			
Wind River	108	164	164			
Hualapai	369	559	559			
Colorado River Tribes	67	102	102			
White Mountain Apache	133	202	202			
San Carlos Apache	73	111	111			
Summit Lake	97	147	147			
Uintah Ouray	36	55	55			
Intertribal Buffalo Council	1,393	1,523	1,523			
ITBC Projects (Yellowstone Bison)	740	809	809			
Native Amer. Fish & Wildlife Society	391	427	427			

Total TMDP	14,459	18,544	18,658
General Increase Funding-Special Projects	0	0	0
Central Office F&W Projects	166	251	365
Alaska Subsistence Projects	2,700	2,951	2,951
Alaska Subsistence	542	592	592
Chugach Regional Resource Com	410	448	448
Regional Office Support – Great Plains	16	16	16
Regional Office Support - Midwest	16	16	16

# Subactivity - Endangered Species (FY 2024: \$6,265,000; FTE: 2):

# Program Overview:

This program coordinates IA and Tribal responsibilities regarding compliance with the Endangered Species Act (ESA), Pub.L. 93-205, and the related protection and preservation of trust lands and resources. Due to IA oversight authority, Tribal projects are subject to Section 7 of the ESA, which causes Tribal activities to have more restrictions than would be required of private landowners, corporations, or States. For many Tribes, trust resources such as timber, water, and fisheries represent their only stable source of income. Funding for the ESA program has enabled IA to defray the costs associated with meeting the mandates of Section 7 of the ESA on Tribal lands, while also allowing Tribes to protect, recover, and manage important species, whether afforded protections by Federal or Tribal listing processes. The FY 2022 budget funded 55 projects across 42 Tribes. An example of ESA program funding successes is the Yurok Tribes' condor reintroduction project achieving a historic reintroduction of Prey-go-neesh (California Condor) in Yurok Country.







Pictured above is the Yurok Condor flight pen and observation blind where the Tribe monitors, studies, and cares for Prey-go-neesh until they can be released into Ancestral Territory. Once released, the Tribe continues to monitor the flock, and the health of individual birds, using carrion to lure them to an area where they can be safely observed.

# Subactivity – Tribal Climate Resilience (FY 2024: \$48,040,000; FTE: 15):

## Program Overview:

IA has a trust responsibility to American Indian Tribes and Alaska Natives Villages to protect trust lands and trust resources and maintain fish and wildlife needed for subsistence harvests. Protecting and enhancing healthy and resilient ecosystems that are particularly vulnerable to climate change is integral to the fabric of Indian cultures and ways of life.

Funding requested in this program supports improving the long-term resilience of communities through the Relocation, Managed Retreat, and Protect-in-Place Awards program. The funding provides the support needed for critically vulnerable coastal communities to help sustain ecosystems that support fish, wildlife, forest, and other natural resources for critical subsistence and cultural resource needs. The funding will provide planning and design tools needed for efficient relocation, managed retreat, and

protect-in-place planning and implementation. The funding will also enable coordination of Federal and non-Federal partners to improve outcomes and implement a Relocation Framework and Hazard Mitigation Framework that will assist Tribes in decision-making on whether or not they should implement full relocation, partial managed retreat, or other options.

The Tribal Climate Resilience Program (TCRP) further focuses on climate preparedness and provides grants through the Tribal Climate Adaptation Grants. These grants assist Tribal governments with climate adaptation and preparedness. Tribes also use the funding to prioritize climate resilience due to concerns about availability of subsistence food resources, water, and other necessities. The program supports Tribal governments and trust land managers with training, data, tools, and access to technical experts in order to understand community vulnerabilities to landscape-level change and identify risk management strategies. The TCRP coordinates with other Federal, Tribal, and State partners to invest in the information and tools to support managers, thereby enabling Tribal and trust managers to implement strategies for resilient communities and to encourage cooperative solutions.

The 2024 budget also proposes \$7 million to support the BIA Tribal Youth Corps to help tackle the issues of the 21st Century and work towards the goals set out by the President: 1) conserving and restoring public lands and waters, 2) bolstering community resilience, 3) increasing reforestation, 4) increasing carbon sequestration in the agricultural sector, 5) protecting biodiversity, 6) improving access to recreation, and 7) addressing the changing climate.

The BIA currently operates or participates in multiple programs dedicated to hiring young adults to accomplish several of these goals. With this additional investment, the BIA intends to expand its capacity to host Tribal Youth Corps teams, recruit diverse candidates, establish a living wage requirement for the program, and expand program administration in order to streamline financial assistance and increase ability to operationalize performance data.

# Subactivity - Integrated Resource Info Program (FY 2024: \$5,199,000; FTE: 17):

#### Program Overview:

The Branch of Geospatial Services (BOGS) is the single geospatial technical center for the BIA which operates under the Office of Trust Services to deliver accurate, timely, and cost-effective Federal land title services and natural resources data to Indian beneficiaries and Tribes. This program provides Geographic Information Services (GIS) software, training, technical support including geospatial database management, and programming and project support. This work is required for land status title mapping and sound management of natural resources on over 10 million acres belonging to individual Indians and 50 million acres held in trust or restricted status for Indian Tribes. BOGS is developing new authoritative National Trust Land Boundary data to be shared across DOI, with Tribes, and other Federal and State agencies through a new IA Spatial Data Strategy Plan. Partnerships and delivery of this information avoids duplication of efforts between agencies, establishes one authoritative source, eliminates the distribution of inaccurate and misinformation, and improves and increases the delivery of professional trust services. GIS can accurately and rapidly translate and graphically display land ownership and encumbrance information from alphanumeric Trust Asset Accounting Management System (TAAMS)

data. This data is used to create land status maps, conduct analysis, modeling, reporting, and monitoring to support future web mapping applications.

This funding provides support for three main program areas: Geospatial Helpdesk Extended Technical Support and Services, GIS Software and Resources, and Geospatial Training.

Geospatial helpdesk for extended Support and Services - Under the ESRI Enterprise License Agreement (ELA) with DOI, BOGS is required to provide Tier 1 technical support for software instillations and issues, support for best practices, geospatial workflows, and guidance on enterprise processes, analysis, modeling, and data management.

GIS software and resources - This funding provides 7,250 Tribal and 2,000 IA GIS software licenses and access to the National Agriculture Imagery Program (NAIP) and other GIS-related resources. These resources strengthen Tribal governments, support Tribes in exercising their authority as sovereign nations, enhance the quality of life in Tribal communities, and protect and preserve trust lands and trust resources. Through BOGS support, many Tribes have been able to expand their use of GIS to the enterprise level and use GIS as a tool to improve decision making and develop sustainable Tribal GIS programs.

*Geospatial Training* - This funding provides 24+ GIS-certified instructor-led trainings for Tribal and IA employees.

# **Subactivity - Agriculture & Range (FY 2024: \$42,045,000; FTE: 122):**

#### Program Overview:

# Agriculture Program (TPA) [\$29,738,000; FTE: 122]:

The Agriculture and Rangeland Management Program promotes co-stewardship, conservation, multiple use and sustained-yield management on over 46 million acres of trust Indian land dedicated to crop and livestock agriculture. Program responsibilities are carried out by IA agency personnel or by individual Tribes through Indian self-determination agreements under Pub.L. 93-638.

Activities include soil and vegetation inventories and noxious weed surveys that provide data to support programmatic and lease/permit-level planning, land-use management decisions, and program review and development. IA staff provide technical assistance to and participate with Indian landowners, Tribal governments, and land users to develop, update, and amend land use plans under the principles of sustained-yield and multiple-resource management. The program supports programmatic resource management planning (Integrated and Agricultural Resource Management Plans), which incorporates reservation-level goals for resources and activities designed to meet those goals. Conservation planning for individual leases and permits is also supported where specific land-unit goals, activities, and responsibilities are described. Technical support is provided for the design, engineering, and implementation of cropland and rangeland improvements, such as drainage systems, erosion control, fencing, and livestock water sources. Staff work to secure financial assistance for the implementation of agricultural improvement projects as well. The program also supports a student intern program as required under the American Indian Agriculture Resource Management Act (AIARMA).

The program, in cooperation with Department of Agriculture, formulated and updated an MOU with the Natural Resource Conservation Service and the Farm Services Agency to improve services to Tribes. The program assists Regions and Agencies in the identification of noxious plant inventories and control projects, conducts a national agriculture agency seminar for regional range managers and soil conservationists, and supports agencies in the permitting and leasing of farm and range lands in TAAMS.

Agriculture and Rangeland Management will conduct rangeland vegetation surveys, noxious weed surveys, and the development of programmatic resource management plans. The program will provide technical guidance for administration of grazing permits and provide management expertise and technical support for crop agriculture and grazing leases.

#### **Invasive Species [\$12,307,000]:**

There are two components to the Invasive Species Program, a noxious weed component and a more general component focused on the prevention, control and management of any invasive species threatening or impacting Tribal resources.

The noxious weed component of this program provides on-the-ground management and treatment of noxious weeds on trust rangelands. This component provides financial and technical assistance to Bureau Agencies, Tribes, and Tribal entities to implement weed control projects on trust rangelands. Competitive funding criteria emphasize cooperative and integrated weed management, local priority species, and Early Detection/Rapid Response. To extend the reach of program funding and to ensure cooperator commitment, funding encourages a minimum of 50 percent non-program cost-share contribution. The program also provides and supports weed awareness training and research into biological control.

The more general invasive species component of this program provides funding to assist Tribes in the prevention, control, and management of invasive species threats that occur outside the realm of agricultural operations. This component of the program protects important Tribal resources such as fisheries, recreation, wildlife, clean water, healthy ecosystems, and forest health, by providing Tribes with funding to address invasive species issues on a landscape level, through collaboration or by developing their own management strategies where ongoing efforts do not exist. This funding allows Tribes to participate in collaborative and landscape level invasive species management efforts. The FY 2022 funding provided for 77 invasive species projects with 56 Tribes and 2 intertribal organizations.



The Wind River Indian Reservation's Tribal Fish and Game Department worked in partnership with the BIA, USFWS, the State of Wyoming, Tribal Roads Department, and Fremont County to complete their Feral Horse Removal invasive species project in early 2023. An estimated 36,018 animal grazing units were recovered by removing 2,001 feral horses from Tribal lands.

## Subactivity - Forestry (FY 2024: \$68,566,000; FTE: 144):

## Program Overview:

The Forestry Program conducts management on Indian forest land in accordance with sustained yield principles in an effort to develop, maintain, and enhance forest resources. Indian Forestry has a unique standing among Federal land management programs in that Congress declared the United States has a trust responsibility toward the management of Indian forest lands pursuant to the National Indian Forest Resources Management Act of 1990 (NIFRMA) (Pub. L. 101-630, Title III, 104 Stat. 4532). This responsibility extends to the management of Indian forests covering a total of 19.2 million acres in 33 States, with a commercial timber volume of approximately 66 billion board feet with an allowable annual harvest of 732 million board feet.

BIA and Tribal forest managers recognize forest and ecosystem health does not stop at the reservation border. Creating resilient, productive forest lands within and adjacent to Indian reservations requires collaboration with Federal, State, and private landowners. The Tribal Forests Protection Act of 2004 (Pub. L. 108–278, 118 Stat. 868) was intended to protect Tribal forest assets by authorizing the Secretary of Agriculture and the Secretary of the Interior to enter into agreements or contracts with Indian Tribes to carry out projects to protect Indian forest land. Additional forest management tools such as the Tribal Biomass Demonstration Project as authorized under the Indian Energy Act are now available to Tribes. This allows Tribes to work within Indian lands and across Federal land boundaries to implement active forest management projects that extract forest biomass to provide a renewable source of energy, improve forest health and resiliency, and support Tribal communities through the creation of jobs. Current Federal efforts aimed at creating healthy, resilient forests, preventing large-scale resource loss due to wildfire, and fully implementing climate-related strategies are expected to better facilitate Tribal work with the US Forest Service and the Bureau of Land Management as larger cross-jurisdictional land management treatments are developed and implemented. Planning and executing forest land management activities,

including commercial timber sales, is the best mechanism to gain support for infrastructure investments by forest products companies who rely on a steady, dedicated supply stream to ensure economic viability.

## Forestry Program (TPA) [\$35,711,000; FTE: 114]:

The Forestry Program (TPA) subactivity funds work associated with the preparation and administration of forest products sales, and the management and technical oversight of those activities on Indian forest land to develop, maintain, and enhance forest resources in accordance with the principles of sustained yield and with the standards and objectives set forth in forest management plans. The program encompasses all elements of sale preparation, sale administration, and supervision of forest product harvesting contracts. Staff and resources funded through the Forestry Program (TPA) account are dedicated to the preparation and administration of forest product sales. This program supports the protection and enhancement of Indian forest land and natural resource assets by assisting Tribes with the management of their lands, consistent with Tribal goals and objectives identified in forest management plans or integrated resource management plans.

Continued emphasis will be placed on work associated with the preparation and administration of forest products sales, and the management and technical oversight of those activities. The sale of forest products is a principle trust responsibility and a key source of Tribal revenue, Tribal employment, and employment of others who benefit from the sale of Indian forest products. The harvesting of forest products is essential in promoting self-sustaining communities, maintaining forest health, and protecting Indian forests and communities from wildfire, insect, and disease. The ability to restore forest health and create climate-adaptive ecosystems is dependent upon IA's ability to effectively assist Tribes in the management of their forest lands.

*Indian Forest Management Assessment* - As required by NIFRMA, the Secretary must ensure Indian forest land management is independently assessed every 10 years. Discussion for the next Indian Forest Management Assessment (IFMAT) meeting has begun and work will be ongoing until scheduled completion in 2023.

NIFRMA states that IFMATs shall be national in scope and centered on eight topics of inquiry:

- a) Management practices and funding levels for Indian forest land compared with Federal and private forest lands;
- b) The health and productivity of Indian forest lands;
- c) Staffing patterns of IA and Tribal forestry organizations;
- d) Timber sale administration procedures, including accountability for proceeds;
- e) The potential for reducing IA rules and regulations consistent with Federal trust responsibility;
- f) The adequacy of Indian forest land management plans, including their ability to meet Tribal needs and priorities (such as harvesting the AAC);
- g) The feasibility of establishing minimum standards for measuring the adequacy of IA forestry programs in fulfilling trust responsibility; and
- h) Recommendations of reforms and increased funding levels.

Findings and recommendations developed by the IFMAT are used in guiding Indian forest management activities in the future and serve as a principle communication tool in explaining the challenges and opportunities of managing the Indian Timber Trust to the Department, the Office of Management and Budget, and Congress.

#### Forestry Projects [\$32,855,000; FTE: 30]:

This subactivity includes programs such as Forest Development; Forest Management, Inventory and Planning; Woodland Management; and the Timber Harvest Initiative.

Forest Development activities include pre-commercial thinning of overstocked forests, as well as tree planting—both essential post-harvest activities that provide for healthy, vigorous forests, and protect young stands from wildfire, insects, and disease. The thinning of overstocked stands also accelerates growth rates of remaining trees, increases future volume yield, and improves species composition. Post-harvest tree planting is a critical management activity. Adequate stocking levels at the time of planting ensures a healthy future forest resource capable of providing wood fiber, important habitats, clean water supply, and recreational opportunities. Frequently, tree planting strategies include planting a mix of tree species to broaden potential future market opportunities and help ensure a climate-adaptive forest in the future.

Forest Management, Inventory and Planning includes geospatial analysis, measurement of trees and other forest vegetation, determination of tree growth, and documentation of long-term trends. BIA and Tribes currently use continuous forest inventories and stand exams to develop forest-wide estimates of regeneration, growth, mortality, and forest health. The inventory data is used to calculate the allowable annual cut (annual sustained yield harvest), and to develop environmental compliance documents, forest management plans, and forest histories. Generally, inventory data is collected across forest lands held in trust status for Tribes and provides the foundation for management decisions on those lands. The program also has integrated the use of Light Detection and Ranging (LiDAR) which helps BIA and Tribal foresters attain highly accurate landscape level data across ownership boundaries in a more cost-effective manner, and in a shorter time frame. This information can be used to assess forest health, areas at risk of wildfire, areas susceptible to or impacted by climate change, identify areas where restoration projects would be beneficial, and promote collaborative efforts with other Federal land managers.

Woodland Management activities occur in forested areas where traditional logging operations are considered uneconomical. However, these areas, such as the pinyon-juniper woodlands of the Southwest, have important fuelwood, cultural, spiritual, and traditional characteristics important to Tribes. Woodland acres may also include valuable niche market products including beams, vigas, latillas, transplants, and species conducive to the manufacture of specialty woodworking lumber. Indian woodlands encompass over 10 million acres. Treatments in Tribal woodlands include density and stand composition treatments that improve resilience, water yield and water quality, control of invasive species, and preserve important plants and animals. Over the past decades, many woodlands areas have degraded due to grazing, deferral of management activities and impacts associated with a changing climate. Restoration efforts are becoming increasingly important to ensure that the woodland resources are protected and preserved for the future benefit of Tribes.

The Timber Harvest Initiative is used to improve the implementation of forest land management activities and promote the harvest of forest products on reservations where BIA and Tribal forestry staff are unable to meet their allowable annual cut. Factors that contribute to declining harvests include workforce reductions, lack of training, shifting forest products markets, and loss of local infrastructure. BIA Forestry established a Timber Team in FY 2020 to help BIA and Tribal forestry staff meet their allowable annual cut and to develop training and recruitment opportunities for BIA and Tribal foresters. The Timber Team travels to field units to provide assistance and expertise in preparing and managing timber sales and other forest management activities. This funding provides additional resources to BIA Agencies or Tribes to prepare and offer timber sales, and to administer timber sales.

# **Subactivity - Water Resources (FY 2024: \$19,625,000; FTE: 11):**

# Program Overview:

# Water Resources Program (TPA) [\$8,385,000; FTE: 2]:

The Water Resources Program allows Tribes and BIA Regional Offices to protect and manage Tribal water resources. The program assists Tribes in developing and maintaining a managerial environment which ensures water resources are conducted in a manner consistent with applicable laws and regulations. Funding supports the administration and management and use of regional water resources appurtenant to Tribal and Indian trust lands, including public domain allotments.

# Water Management, Planning & Pre-Development [\$11,240,000; FTE: 9]:

The Water Management Planning and Pre-Development (WMPPD) program supports the management, conservation, and use of reservation water resources that enhance the quality of life, environment, and economic conditions on all Indian trust lands. Funds are used for technical studies and developing sound economic and conservation principles that ensures Tribal water resource programs are conducted in a manner consistent with applicable laws and regulations. The studies and other information may also supply critical information for the Department's Indian water rights settlement negotiation teams.

The program awards funding for projects using IA's published process (Notice of Revised Instructions for Preparing and Prioritizing Water Program Funding Requests, Federal Register, Vol 70, No. 201, October 19, 2005). Each year under this process, IA solicits funding proposals for eligible projects from Tribes and regional offices. A review team evaluates, scores, and prioritizes all proposals. The program funds higher scoring proposals at various levels, subject to the constraints of available funding. Project funding is non-recuring.

Additionally, the WMPPD program supports the BIA Water Resources Technician Training Program where students compete nationally to attend a month-long concentrated academic training program in the field of hydrology. Upon successful completion of the training, the students qualify to be placed in Water Resources Internship programs throughout the country with Federal and Tribal water agencies. They also become eligible as AmeriCorps Interns to work towards acquiring an AmeriCorps Education Stipend.

## Subactivity - Fish, Wildlife and Parks (FY 2024: \$24,935,000; FTE: 6):

# Program Overview:

This program supports the BIA mission of fulfilling Indian trust responsibilities by enabling Tribes to meaningfully exercise their treaty fishing, hunting, and gathering rights. The program funds Tribal projects in the areas of fisheries management and maintenance, wildlife management, outdoor recreation management, public use management, conservation enforcement, and related fields.

#### Wildlife & Parks Program (TPA) [\$10,947,000; FTE: 2]:

This program supports the Wildlife and Parks program at the Agency or Tribal level. Funding is provided to Tribes through a local priority setting process determined by the Tribe and IA to fund Tribal activities in the areas of fisheries, wildlife, outdoor recreation, Tribal youth in natural resources, and public use management, conservation enforcement, and related fields. Activities conducted are determined by Tribes, and cover a broad array of diverse fisheries, wildlife, conservation enforcement, public use, habitat management, and related programs. Tribes, through the local priority setting process, will determine any changes in the allocation of annual funding and performance.

#### Fish, Wildlife & Parks Projects [\$13,988,000; FTE: 4]:

Fish Hatchery Operations Program - This funding is provided to fish-producing Tribes in support of associated hatching, rearing, and stocking programs. Tribal fish hatchery facilities are provided with base funding for aquaculture and enable cost share/in-kind cooperative work with neighboring Tribes, Federal agencies, and State fishery managers. This type of fish production helps achieve mandated fish recovery efforts throughout the Pacific Northwest and Great Lakes States where all Tribes in the States of Alaska, Washington, Oregon, California, Idaho, Minnesota, Wisconsin, and Michigan may benefit. The benefits of Tribal hatchery production are far-ranging and linked to benefits both locally and also to larger markets, including commercial and recreational fishing, tourism, and larger ecosystem benefits. Millions of fish are produced each year, driving Tribal employment, subsistence, nutrition of Tribal families, and preservation of cultural traditions, recreation, Tribal and non-Tribal local communities and larger markets and interdependent economies.

Tribes in the Pacific Northwest operate 45 salmon hatcheries and rearing facilities (24 hatcheries, 15 rearing ponds, 4 marine net pens, and two remote site incubators). Salmon and steelhead trout released from Tribal hatcheries in the Pacific Northwest benefit Indian and non-Indian commercial and sport fisheries in the US and Canada and help satisfy Indian subsistence and ceremonial needs. The programs at these facilities have different purposes including production for harvest, rebuilding wild stocks, education, and producing fish from wild broodstock to serve as regional indicator stocks for implementing the Pacific Salmon Treaty. These facilities spawn and rear five species of Pacific salmon and steelhead.

Fish Hatchery Maintenance Program - These funds supplement facility maintenance for 92 Tribal hatcheries across the Nation. The FY 2022 budget funded 170 projects across 47 Tribes. Maintenance is necessary to extend the life of the hatcheries and rearing facilities, so Tribes can continue their fishery programs. Funding is provided to fish-producing Tribes based on an annual ranking of maintenance project proposals received. The ranking factors use procedures and criteria in the areas of health and

safety, water quality compliance, economic benefits, rights protection, resource enhancement, and providing educational opportunities for Tribal youth. Typical projects include re-lining raceways, replacing water pumps, upgrading alarm systems, fencing, roof and ceiling repair, and rearing tank installation. Funding for projects within this program is distributed on a competitive basis.

Tribal hatcheries continue to play a vital role in supporting Tribal fisheries. Hatchery-produced salmon now contribute the majority of salmon harvested in all Washington fisheries, both treaty and non-treaty. Therefore, Tribal hatcheries are a major contributor to the economic value of Washington's commercial and recreational salmon fisheries. In several cases, the Tribal hatcheries are providing the only harvestable salmon and steelhead for the Tribe. For the Boldt Case area Tribes, these hatcheries are an essential component of the Tribes' economies. The production from Tribal hatcheries is also harvested by non-Tribal commercial and recreational fishermen. In the Great Lakes Region and throughout the rest of the country, recreational opportunities created by the stocking of trout, walleye, and other species provide for Tribal subsistence while also attracting sport fishermen to Indian reservations and assisting in the development of reservation economies.



Lac du Flambeau Walleye hatching jars at the William J. Poupart, Sr. Tribal Fish Hatchery.

All of these efforts are working to address the ongoing challenges of climate change. Hatcheries have to be able to adjust to the increasing water temperatures that impact rearing cycles. If they cannot adjust, production can be severely impacted, which in turn threatens the economic, cultural and subsistence levels of the hatchery Tribes.

In FY 2024, IA plans to enable Tribes to modify and engage efforts measured to emerging micro and macro climate issues, and ensure resilience in planning, development, and operations with climate management considerations.

# Subactivity – Energy and Minerals (FY 2024: \$47,652,000; FTE: 66):

#### Program Overview:

The Minerals and Mining program promotes and provides technical assistance for the management of renewable energy, conventional energy, and mineral resources. The Department of the Interior holds in trust 56 million surface acres and 59 million acres of subsurface mineral estates and assists Tribes and

Indian allottees to manage this land throughout Indian country. This program element represents base funding for Minerals and Mining programs that directly contributes to energy and mineral development on reservations.

The Division of Energy and Minerals Development (DEMD) offers a suite of programs and services to assist Tribes in exploring, developing, and managing their energy and mineral resources. These programs build the capacity of Tribes to manage their resources. Working closely with Indian resource managers and agency staff, DEMD helps trust landowners understand their resource potential, the likely location of these resources, potential land use impacts and environmental concerns, and the nature of the business agreements and terms offered by developers. Managerial and business training is also integrated into DEMD's programs.

# Energy & Minerals Program (TPA) [\$6,611,000; FTE: 30]:

This program provides Tribal base funding for Minerals and Mining programs that directly contribute to energy and mineral management on the reservations. This is program is administered at the Tribal organizational level. Non-base funding within this TPA line supplements the Tribal Energy Development Capacity program funded under the Energy & Minerals Projects line. This capacity-building program facilitates the development of conventional and renewable energy with a focus on self-determination opportunities for Tribes.

# Energy & Minerals Projects [\$34,397,000; FTE: 23]:

This program level encompasses the bulk of the work performed by the DEMD through technical staff and competitive project funding. The DEMD delivers projects to Tribes that incorporate solutions for their existing and anticipated energy, mineral and economic demands to contribute to a sustainable future.

Many Tribes experience ongoing power reliability, affordability, and resiliency problems, which disrupts their ability to create and maintain economic development in their communities. This is exacerbated by the threats of climate change, including droughts, wildfires, flooding and extreme weather events, that directly impact local energy systems. Thus, comprehensive energy infrastructure planning and deployment has been and continues to be a high priority for building sustainable economies on Indian land. Overall, investment in local energy development will help to mitigate climate-related risks and enhance long-term economic development opportunities that go along with access to reliable energy infrastructure. The program is intended to assist Tribes in building resilience, spurring economic growth, realizing a circular economy, and driving them towards a more sustainable economic future.

• Renewable Energy - DEMD views renewable energy as one of the many tools available to American Indians and Alaska Natives for creating sustainable economies on Indian land. Many Indian reservations are well positioned to either access or provide a stable source of competitively priced, low carbon energy. Energy security is an issue that is at the forefront of the manufacturing industry. Of the 326 American Indian reservations, in the lower 48 states, more than 200 have the energy resource potential needed to create and sustain a 1 to 25 megawatt renewable-power generation facility. Alaska Native Corporations and Villages have considerable resource potential as well. This provides a great opportunity for both Tribes and private industry to team up and take advantage of the available energy resources. A tremendous need exists to quantify these potentials on individual reservations to gain a better understanding of how to best develop these resources.

Based on the Division's frequent and highly involved interactions and collaborations with Tribes on their renewable energy projects it has been determined the primary reasons behind a Tribe's desire to develop renewable energy projects were found to involve one or more of the following motivations: sovereignty; energy independence, security, and diversification; environmental benefits and sustainability; and economic impact by strengthening and solidifying the Tribal economy.

Renewable energy systems can reduce electricity costs as well as heating costs. DEMD technical assistance and grant funding aids Tribes in high energy-cost areas to evaluate their renewable energy resources to determine if lower energy costs can be achieved through renewable energy development. These smaller renewable energy projects, where the produced energy is used locally, can have a great economic impact on the local Tribal community through job creation and energy cost savings. Smaller projects can also be easier to finance, easier for a Tribe to solely own, and easier to connect into the existing transmission system. DEMD assists Tribal exploration efforts in order to develop renewable energy opportunities that facilitate Tribal economic development goals. Technical assistance is provided through a team of engineers, geologists, economists, and business development specialists.

DEMD is seeing increased interest in small renewable energy projects, ranging from 250 kW to 3 MW. High local retail electricity rates and high heating rates can indicate an opportunity for energy savings and job creation from small renewable energy projects. Tribes in those regions often struggle to keep up with above-average annual heating costs, especially when using heating oil or propane.

The Division of Energy and Minerals Development (DEMD) provides direct technical assistance and administers two competitive grant programs for Tribes seeking to develop, market, and regulate their energy and mineral resources. DEMD is active on over 225 energy and mineral projects on 217 reservations. DEMD is active on over 265 energy and mineral projects on 152 reservations or Alaska Native Villages. Of these, five projects on five Indian land bases resulted in successful creation of Tribally operated energy and mineral business ventures reflecting advances in Tribal sovereignty and economic growth.

IA will continue to engage with Tribal authorities regarding the development and management of renewable energy resources on Tribal lands. With the increase to invest in Tribal clean energy programs, DEMD will obtain additional resources for both technical assistance and document processing, provide grant funding to aid Tribes in high energy cost areas to evaluate their renewable energy resources and fund an anticipated 160 renewable and distributed power projects at various Tribes averaging \$250,000 per project. These renewable energy projects encompass solar, waste to energy, hydroelectric, geothermal, biomass, and wind resources. More than half of these are small, community scale projects, where Tribes are seeking opportunities to reduce local energy costs and enhance energy security. One such effort is to develop and further define and quantify Tribal energy sources for Industrial Scale Energy Production. The primary purpose is to provide a reliable energy resource that could be utilized in

manufacturing and industrial processes. DEMD will focus on energy using high capacity factor (reliable and uninterrupted) such as hydroelectric, geothermal, biomass, and waste-to-energy.

These smaller renewable energy projects, where the produced energy is used locally, can have a great economic impact on the local Tribal community through job creation and energy cost savings. Smaller projects can also be easier to finance, easier for a Tribe to solely own, and easier to connect into the existing transmission system. The DEMD will enhance Tribal exploration efforts in order to develop renewable energy opportunities that facilitate Tribal economic development goals. Technical assistance is provided through a team of engineers, geologists, economists, and business development specialists.

Energy and Mineral Development Grant Program - Each year, DEMD offers Tribes the opportunity to obtain grant funding program for energy and mineral assessment projects by way of the Energy and Mineral Development Program. The Division solicits proposals from Tribes, and grantees are selected through a competitive review process based on criteria that emphasize economic stimulus, job creation, and the likelihood of the project's commercial success. The Division monitors awarded projects to ensure funds are prudently spent and offers technical assistance to grantees throughout the life of the project.

*Tribal Energy Development Capacity Grant Program* - This annual funding opportunity enables Tribes to develop or enhance their management and business environment for energy resource development.

National Indian Oil and Gas Evaluation Management System - This system provides GIS and data management support to Tribes and Federal agencies for energy development. It reads data from several sources and displays it as a map to show lease locations, leases by company, well locations, lease data, production data, and other key information. This enables users to track critical data and make prudent decisions regarding leasing, developing, and managing energy and mineral resources.

National Indian Oil and Gas Evaluation Management System (NIOGEMS) is used by Tribes and government agencies to locate energy and mineral resources using the data viewer and mapping capabilities. Currently, NIOGEMS has 50 Tribal users on eight reservations and 161 Federal users. NIOGEMS is the best tool for the necessary regulatory analysis needed for oil and gas development. It is the only platform available to Indian country that brings land ownership and lease data together with Communitization Agreements and well/production data. By bringing together BLM land data, with BIA ownership and lease data and industry well and production data, NIOGEMS allows regulators to open one application for the review of industry requests.

#### Energy & Minerals Central Oversight [\$5,705,000; FTE: 11]:

Energy & Minerals Central Oversight provides for staff to meet specific legislative requirements concerning trust responsibilities, such as those under the Linowes Commission and Indian Mineral Development Act (IMDA), including:

• Providing economic evaluations of energy and mineral resources to Indian mineral owners as requested;

- Furnishing expert technical advice on geology, mining engineering, petroleum engineering, geophysics, feasibility studies, market analyses, and mineral economics to Indian mineral owners; and
- Dispensing expert technical advice to the Indian mineral owners in negotiating IMDA agreements with respective developers.

The Division of Energy and Mineral Development assists the Federal government in meeting its trust responsibilities under the Indian Mineral Development Act. From FY 2014 to FY 2022, DEMD has worked with Tribes to negotiate 57 Indian Mineral Development Act leases for oil and gas.

Indian Energy Service Center - This subactivity includes funding for staff within the Indian Energy Service Center (IESC), who are responsible for coordinating and processing Indian energy, mineral, and renewable energy development and leasing activities across Interior's bureaus. This sub-activity supports the IESC staffed by the BIA, the DOI Office of Natural Resources Revenue (ONRR), the BLM, and the Bureau of Trust Funds Administration (BTFA). The IESC facilitates energy, mineral, and renewable energy development in Indian Country. The IESC upholds the Department's fiduciary trust responsibility by expediting leasing, permitting, and reporting for conventional and renewable energy on Indian lands, and importantly, provides resources to ensure development occurs safely, protects the environment, and manages risks appropriately by providing funding and technical assistance to support assessment of the social and environmental impacts of mineral, energy and renewable energy management, leasing and development on behalf of individual trust beneficiaries and federally recognized Tribes.

IESC serves as a multi-agency processing center through formal agreement for certain nationwide trust functions in support of energy production, where this service can be more efficiently provided by an off-site work team. IESC supports BIA Agencies and Regional Offices, BLM Field Offices and State Offices, ONRR outreach and accounting functions, and BTFA beneficiary services.

The IESC's focus on processing activities related to leasing, permitting, revenue accounting, and beneficiary account management provides a critical augmentation to the activities of the Federal partners listed above. For example, as offices like the Department of Energy's Office of Indian Energy Policy and Programs and BIA's DEMD work with Tribes to develop organizational capacity and grant funding to develop renewable and other clean energy projects, the IESC supports those efforts by providing processing support to generate the needed grants for easement of right-of-way (ROW), leases, permits, and coordination necessary to support critical project features like solar or wind facility business leases, and ROW processing for renewable energy distribution and transmission lines. The IESC also provides critical coordination for the numerous offices involved with project activities and the various Tribes pursuing the projects. The IESC provides this critical processing augmentation and processing necessary to streamline implementation of renewable and clean energy projects.

An estimated 700 new oil and gas leases and agreements and an anticipated 160 renewable and distributed power projects will be entered and managed in the TAAMS system for monitoring and tracking timelines in the review and approval of energy related agreement documents in FY 2024. By the enactment of the Energy Policy Act of 2005 as amended, Tribal Energy Resource Agreements (TERAs) have been an available opportunity for Tribes for economic development and energy development. In the same effort,

the inception of Tribal Energy Development Organizations (TEDOs) also assists Tribes to have opportunities for Tribal control in energy related agreements. Furthermore, under the Indian Mineral Development Act (IMDA), Tribes always have the opportunity to negotiate contracts with a company of their choice for mineral development.

The Service Center provides direct support, expert technical advice and contractual services to:

- Address high priority and backlog workloads restricting the timely development of mineral, energy and renewable energy leasing and management resources;
- Provide technical expert advice and direct services in support of mineral and energy development, leasing, and management;
- Develop statements (scope of work) and provide funding for contracts to provide short term and long-term assistance for field level work to expedite leasing and development;
- Identify and assist with the implementation of best practices for deployment throughout the appropriate bureau or office;
- Help formulate and develop consistent and streamlined business processes, and support their enforcement;
- Provide resources to help assess social and environmental impacts of mineral and energy development; and
- Conduct risk assessments to address management concerns and develop recommendations for improvement.

## Energy & Minerals Regional Oversight [\$939,000; FTE: 2:]

This program represents funding to the BIA regional staff to assist Tribes in the permitting and management of energy and mineral resources in Indian Country. BIA regional staff provide realty and administrative functions for energy and mineral lease development. This is administered at the BIA Central Office and BIA Regional Office levels. This funding enables DEMD to provide technical support for renewable and conventional energy. Division staff furnish technical and administrative assistance to Tribes under the IMDA outreach and trust responsibility tracking services. This facilitates key energy and mineral resource development opportunities on Indian lands while assuring consistency with the execution of Federal trust responsibilities.

## Subactivity - Resource Management Program Oversight (FY 2024: \$12,427,000; FTE: 44):

# Program Overview:

Natural Resources oversight funds the proper management and administration of the Natural Resources program. Functions include enhancing Tribal management of Indian natural resources through the use of resource management plans, conducting annual program reviews, and ensuring compliance with various regulations and requirements related to the management of Indian natural resource trust assets. Emphasis is also focused on carrying out the reforms outlined in the American Indian Agricultural Resources Management Act, 25 U.S.C. 3701 et seq. (1994) and the implementation of regulations, 25 CFR §§ 162, 166.

# Central Oversight [\$5,458,000; FTE: 21]:

This funds the coordination at the BIA Central Office level of all of the natural resources services outlined within this section. It supports a Natural Resources Youth Program Coordination Office to ensure the development and continued efficient operation of the various youth programs outlined within the Natural Resources program lines.


In addition, funds support subject matter expertise in the sciences, engineering, environmental science, natural resource management, forest management, or other affiliated areas with the regulatory and technical background to mitigate the environmental impact of sources of pollution, ensure compliance with regulations, and manage and preserve natural ecosystems. It also supports enhancement of current climate resilience and adaptation initiatives that integrate resource management actions applied to a Tribe's natural resources and other resources of value.

One of the activities the additional FY 2024 funding will support is Bison conservation activities at the headquarters level to ensure proper oversight of activities surrounding Tribal herd development, supporting the establishment of large bison herds, restoring grassland ecosystems on Tribal lands and entering into co-stewardship agreements for bison management.

#### Regional Oversight [\$6,969,000; FTE: 23]:

This program funds the coordination of and services performed at the regional office level which support the natural resources services outlined in this section. Funds are used to support Natural Resource programs, including to provide travel funds to ensure Tribal participation at national conferences, provide support for field biologists to assist Tribal programs, and support Endangered Species compliance work.

One of the activities the additional FY 2024 funding will support is Bison conservation activities at the field level to include the collection and management of inventory and other data related to the development of Tribal herds and providing technical support to Tribes in restoring grassland ecosystems on Tribal lands to assist Tribes in expanding their bison herds.



Trust – Real Estate Services

# TRUST – REAL ESTATE SERVICES

(Dollars in thousands)

Subactivity	2022	2023	2024 Fixed Costs	2024 Internal Transfers	2024 Program Changes	2024	Change from 2023 Enacted
Program Element	Enacted	Enacted	(+/-)	(+/-)	(+/ <b>-</b> )	Request	(+/-)
Trust Services (TPA)	9,503	10,218	+282	+1	(11)	10,501	+283
FTE		36				36	
Navajo-Hopi Settlement Program	1,256	1,303	+53			1,356	+53
FTE	5	5				5	
Probate (TPA)	13,529	14,140	+859		+1,400	16,399	+2,259
FTE	113	113			+12	125	+12
Office of Hearing and Appeals			+387	+7,096	+1,181	8,664	+8,664
FTE							
Land Title & Records Offices	15,735	16,425	+918			17,343	+918
FTE	121	121				121	
Land Acquisitions				+2,000	+10,000	12,000	+12,000
FTE				+1	+5	6	+6
Real Estate Services	39,736	41,133		-135		43,129	+1,996
RES Program (TPA)	36,934	38,331	+2,130	-135		40,326	+1,995
FTE		269				269	
RES Projects	2,802	2,802	+1			2,803	+1
FTE							
Land Records Improvement	6,990	7,074	+166			7,240	+166
LRI – Central	4,506	4,511	+60			4,571	+60
FTE		8				8	
LRI – Regional	2,484	2,563	+106			2,669	+106
FTE		14				14	
Environmental Quality	29,677	32,907	+378		+10,624	43,909	
EQ Program (TPA)	4,932	5,007	+105			5,112	+105
FTE		12				12	
EQ Projects	24,745	27,900	+273		+10,624	38,797	+10,897
FTE	35	35			+8	43	+8
Alaskan Native Programs (TPA)	1,499	1,521	+39			1,560	+39
FTE	5	5				5	
Rights Protection	17,361	17,531	+233	+53		17,817	+286
Rights Protection (TPA)	4,180	4,281	+134	-32		4,383	+102
FTE	14	14				14	
Water Rights Negotiations/Litigation	11,204	11,268	+91			11,359	+91
FTE	11	11				11	
Litigation Support/Attny Fees	1,800	1,800				1,800	
FTE	'						
Other Indian Rights Protection	177	182	+8	+85		275	+93
FTE	1	1				1	

Subactivity	2022	2023	2024 Fixed Costs	2024 Internal Transfers	2024 Program Changes	2024	Change from 2023 Enacted
Program Element	Enacted	Enacted	(+/-)	(+/-)	(+/-)	Request	(+/-)
Trust - Real Estate Services Oversight	14,904	16,751	+576	+135	+3,850	21,312	+4,561
Central Oversight	3,389	3,501	+144		+1,874	5,519	+2,018
FTE	19	19			+5	24	+5
Regional Oversight	11,515	13,250	+432	+135	+1,976	15,793	+2,543
FTE	57	69			+12	81	+12
<b>Total Requirements</b>	150,190	159,003	+6,022	+9,150	+27,055	201,230	+42,227
FTE	720	732		+1	+42	775	+43

# **Summary of 2024 Program Changes**

Request Component	Amount	FTE	
Program Changes			
• Probate (TPA)	+1,400	+12	
Office of Hearing and Appeals	+1,181		
Land Acquisition	+10,000	+5	
Environmental Quality			
EQ Projects	+10,624	+8	
Trust - Real Estate Services Oversight			
Central Oversight	+1,874	+5	
Regional Oversight	+1,976	+12	
TOTAL, Program Changes	+27,055	+42	

#### **Program Description:**

The Trust Real Estate Services activities helps to meet the U.S.'s trust responsibility to Tribal Nations, an Administration priority, through the effective management of Indian trust assets, including the protection, restoration, and preservation of environmental and cultural resources. The Trust Real Estate Services activity also supports the Administration's commitment to help Tribal Nations address the climate crisis by enabling Tribes and Trust managers to incorporate climate projections into their program's decision-making, to modernize the handling of Indian trust-related information, and to enhance data to optimize the efficiency of Indian trust assets. Indian Affairs (IA) leadership continues to expand efforts to ensure Trust Services and support programs to address the impacts of climate change through support of Tribal mitigation efforts such as renewable and clean energy projects, while keeping with self-determination, the government-to-government relationship, and environmental justice principles.

# **2024 Activities:**

The 2024 request supports:

• Implementation of BIA's National Environmental Policy Act permitting program and compliance with other environmental laws to support developmental activities on Tribal lands, including Broadband permitting.

- Monitoring environmental compliance of Indian Affairs program operations and activities to ensure regulatory requirements and sustainability goals are met.
- Completion of environmental cleanup and restoration projects.
- Archaeological site protections and inventorying of cultural resource items under BIA's purview.
- Additional resources to clear backlogs, decrease processing times and increase volume of completed Indian trust-related documents such as land title and records, right-of-way (ROW), permitting, and leases to support land and water resources use, broadband deployment, and infrastructure development.
- Development of geospatial data to assist in the protection and restoration of ecosystems and important lands.
- Real Estate Services to determine Indian trust assets including managing an estimated 138,393 surface leases and grants, as well as creating and approving conveyances and acquisitions.
- The review, processing, and approval of Tribal leasing regulations under the Helping Expedite and Advance Responsible Tribal Home Ownership (HEARTH) Act of 2012.
- Developing and implementing online realty application portals for fee-to-trust, HEARTH Act, and mortgages.
- Trust land digital document management and data improvement projects.

## **Justification of 2024 Program Changes:**

The FY 2024 budget request for the Trust-Real Estate Services program is \$201,230,000 and 775 FTE, a program change of +\$27,055,000 and +42 FTE from 2023 Enacted.

#### Probate (TPA) (+\$1,400,000 / +12 FTE):

The funding increase will allow the probate program to improve its processes and continuously modify new tools and research methods to implement the workload for case processing. The probate management consists of five major activities: pre-case preparation, case preparation, case adjudication, case closure, and post-decision adjudication, as needed. The BIA performs pre-case preparation, case preparation, and coordinates case closing. Additional funding will allow the program to increase its workforce by 12 FTE. The program will increase productivity to 4,500 cases prepared and submitted to the DOI Office of Hearings and Appeals with the increase in workforce.

# **Office of Hearing and Appeals** (+\$1,181,000) [Internal Transfer: +\$7,096,000]:

The budget proposes to transfer the originating entity for the pass-through funding the DOI Office of Hearings and Appeals (OHA) receives from BTFA to BIA. In addition, the budget proposes to increase the funding that the OHA receives by \$1.2 million to support the OHA Probate Hearings Division's case completion capacity to process 4,500 cases. This supports 9 Judge Units and travel to probate hearings, for a total funding to the probate function in the OHA Probate Hearings Division of \$8,664,000 and 42 FTE. Staffing for the OHA is included in the Office of the Secretary's budget request; therefore, these FTE are not reflected in IA's budget submission. This increase will allow OHA to match BIA's increased capacity to process 4,500 cases per year. The additional funding for travel will allow OHA Judges to conduct hearings in person, particularly in situations where it would be beneficial for successful adjudication of the case as determined by the OHA Judge.

The internal transfer amount from the Bureau of Trust Funds Administration (BTFA) to BIA is \$7,096,000. This funding supports OHA's Probate Hearings Division to provide independent adjudication services to BIA's probate program. The transfer will align OHA's Probate Hearings Division function with BIA's Probate Real Estate function which submits Indian probate cases to OHA Probates Hearings Division for adjudication. OHA Probate Hearings Division adjudicates cases on behalf of the Secretary and is independent of BIA.

The funding alignment will allow DOI to more efficiently process probate cases to completion by improving coordination and modifying new tools and research methods for case processing. Probate management consists of five major activities: (1) pre-case preparation (BIA); (2) case preparation (BIA); (3) adjudication – conducting formal hearings and issuing decisions in probate cases (OHA Probate Hearings Division); (4) case closure (BIA); and (5) post-decision adjudication, as needed (OHA Probate Hearings Division, BIA, and BTFA).

IA is also requesting that funding to support OHA's adjudication services be classified as "no year" funds, i.e., that these resources remain available until expended. Given a lengthy adjudication process, fluctuations in incoming cases, and complicated legal staffing, the no year funding status will allow OHA to better meet the fluctuations of case processing and to keep pace in holding hearings and issuing decisions on rightful heirs and devisees of decedents who owned trust or restricted property. In addition, BIA is requesting that transfer authority be provided to move this funding provided to BIA to OHA.

# **Land Acquisition** (+\$10,000,000 / +5 FTE) [Internal Transfer: +\$2,000,000 / +1 FTE]:

The budget requests transferring the land acquisition funding previously within the Natural Resources (TPA) budget subactivity in Trust – Natural Resources to a separate line within the Trust – Real Estate Services activity. With the program under Trust – Natural Resources, the land acquired required an ecosystem, natural resource, or climate connection. Factors other than conservation need to be considered for Tribes to grow their land base, supporting Tribal self-determination. IA proposes to transfer the \$2 million Land Acquisition program from Trust – Natural Resources to Trust – Real Estate Services, which will focus on landless and land limited Tribes and expand beyond the conservation requirement. An increase of \$10 million, for a total of \$12 million for the program, is requested to fully support the program. This will complement the \$12 million request for a separate account, the Tribal Land and Water Conservation Fund (LWCF) Land Acquisition program, which will focus on land acquisition activities specifically for conservation and outdoor recreation purposes.

#### **Environmental Quality (+\$10,624,000 / +8 FTE):**

## **EQ Projects (+\$10,624,000 / +8 FTE):**

Environmental Quality Projects (EQP) funding enhances monitoring for environmental compliance of IA activities with Federal regulations and standards, implements proactive environmental management, and identifies hazardous contaminated sites for remedial cleanup actions. Most of the funding increase will be targeted for environmental quality projects, including cleanup and restoration activities being conducted within the Regions, including the Tuba City Dump Restoration Project.

Additional staffing is needed across the nation to support the National Environmental Policy Act (NEPA) requirements from the expansion of broadband connectivity on Tribal lands and other significant and fast-moving infrastructure projects, including the Department's climate Community Driven Relocation Demonstration Projects. Funding will support four new FTE at the regional offices and four at the central office level to support the additional workload.

#### Trust – Real Estate Services Oversight (+\$3,850,000 / +17 FTE):

#### **Central Oversight (+\$1,874,000 / +5 FTE):**

The funding supports payroll for staff and other associated costs for the new Office of Indigenous Communication and Technology (OICT) to support Tribal efforts to increase broadband access, including support to Tribes in acquiring licenses for broadband spectrum frequencies, and to advance other critical infrastructure investments. Implementing infrastructure investments requires a mix of finance, construction, and realty expertise. This new office will integrate expertise in these areas to directly engage with Tribes through technical assistance to help Tribes meeting their broadband and other infrastructure goals. The placement of the Office within Trust – Real Estate Services ensures strategic alignment with the realty processes managed by BIA that are critical to infrastructure development.

The OICT will support Tribal Nations and interagency coordination of issues related to the oversight, development, management, deployment, maintenance, planning, and general modernization of wireless communications, infrastructure resources, technological economic development initiatives, and digital connectivity expansion on Tribal lands, including issues related, but not limited to:

- Electromagnetic spectrum resource management on Tribal lands
  - Opportunistic use of spectrum, including spectrum audit funding for Tribes
- Tribal broadband and radio services improvement, including resolving DOI's existing download/upload speeds to meet industry standards
- Assistance with Office of the Chief Information (OCIO) non-federal government radio frequency use agreements
- Electric vehicles, charging infrastructure
- Wireless networks, especially resolving existing BIA/BIE connectivity issues
- Drone operations and programs at BIE post-secondary schools
- LiDAR contracting under new Public Law 93-638 agreements
- National policy planning related to Tribes' digital and technological resources
- Technical assistance including digital infrastructure appraisals and federal grants
- Coordination of federal grants, equipment, and hardware related to the issues above
- Relevant Trust Asset Accounting Management System (TAAMS) data development and interagency coordination on broadband/fiber coverage
- Data exchange and accessibility with Tribal Nations
- ROW, environmental review, and lease coordination with BIA-Office of Trust Services (OTS)

OICT will have a special focus on advancing the Department's role in promoting the management and agency coordination of Tribal Nations' electromagnetic spectrum resources on Tribal lands for new economic development opportunities with a focus on Tribes' "opportunistic use" of spectrum through

new spectrum audit pilot programs, including funding coordination through existing Office of Indian Economic Development (OIED) broadband infrastructure funds.

Additionally, OICT will collaborate on national policy strategy on Tribal broadband and electromagnetic spectrum initiatives for the benefit of Tribal Nations, including participation with the White House Office of Science Technology and Policy (OSTP) National Strategy and the American Broadband Initiative (ABI) to ensure that Tribal priorities are effectively included.

#### **Regional Oversight (+\$1,976,000 / +12 FTE):**

This increase supports 12 additional Realty staff at field locations that are necessary to manage increased infrastructure development document processing. These staffing increases are a critical factor for ensuring that leasing, rights-of-way, and other approval processes are completed in a timely fashion to keep infrastructure development projects moving forward. Regional offices provide policy directions, technical assistance, training, administrative review, and monitoring in the evaluation of the agency's real property operations.

## <u>Trust – Real Estate Services Overview</u>

The Trust-Real Estate Services activities address IA's Indian fiduciary trust responsibilities through implementing strategies to advance Indian trust ownership and improve Indian trust-related information. This activity supports IA's responsibilities in the areas of real estate services including probate and land titles and records. Trust management also incorporates programs that coordinate and support the Department's trust reform improvement efforts. While portions of Real Estate Services activities are executed by Tribes with contracts and compacts under Pub. L. 93-638, the Indian Self-Determination and Education Assistance Act of 1975 (ISDEAA), as amended, or grants, it is administered primarily by BIA as a direct service provider. Real Estate Services is comprised of the following sub-activities: Trust Services, Navajo-Hopi Settlement Program, Probate, Land Titles and Records, Real Estate Services, Land Records Improvement, Environmental Quality, Alaskan Native Programs, Rights Protection, and Trust - Real Estate Services Oversight, along with the proposed transfers of Land Acquisition and funding for Office of Hearings and Appeals in the 2024 budget. Additionally, certain administrative costs are assessed in this activity to support government-wide, Departmental, and bureau-wide functions performed at BIA's Regional or Central Offices.

#### **Subactivity - Trust Services (TPA) (FY 2024: \$10,501,000; FTE: 36):**

#### Program Overview:

This program supports the overall management responsibility for the operation of trust functions at the BIA Regions and Agency and Tribal levels regarding real estate services, probate, environmental and cultural resource compliance, and rights protection programs. This sub-activity also supports the regional lockbox coordinators who coordinate the distribution of trust funds to individual Indian beneficiaries.

In FY 2022, management support resulted in 1,114 approved rights-of-way, and 5,186 new agriculture leases. Realty processed and approved 311 land mortgage documents and leasehold mortgage documents, enhancing the housing and residential programs in Indian country.

## Subactivity - Navajo-Hopi Settlement Program (FY 2024: \$1,356,000; FTE: 5):

#### Program Overview:

The Settlement Program works to implement the Navajo-Hopi Settlement Act of 1974, as amended (Pub.L. 93-531), and to further BIA's mission by providing for the management, protection, and preservation of agricultural and rangeland resources on the Navajo and Hopi Partitioned Lands. Through BIA staffing and Pub.L. 93-638 contracting, the Program provides support to the Tribes, and to Indian farmers and ranchers in several major areas.

Soil surveys, periodic rangeland vegetation inventories, annual range use studies, and land-use suitability evaluations are provided to relevant BIA and Tribal staff to support planning, management, and administrative decision making. Technical assistance is also made available to Indian landowners, Tribal government entities, and land users to develop, update, and amend programmatic Agricultural and Integrated Resource Management Plans, along with individual unit/permittee conservation plans.

# **Subactivity - Probate (TPA) (FY 2024: \$16,399,000; FTE: 125):**

#### Program Overview:

The BIA probate program provides the staff and tools needed to administer probate services to American Indian and Alaska Native beneficiaries. Probate staff prepare a comprehensive trust estate package for adjudication by the Department of the Interior's (DOI) Office of Hearing and Appeals (OHA). The success of the program is dependent upon the successful collaboration among OHA, BIA's Division of Land Title & Records (DLTR), the Bureau of Trust Funds Administration (BFTA), and the family of the decedent.

The probate management process consists of five major activities: pre-case preparation, case preparation, case adjudication, case closure, and post-decision adjudication, as needed. The BIA performs pre-case preparation, case preparation, and coordinates case closing; OHA performs the case adjudication activity. If needed, OHA, BIA, and BTFA support post-decision adjudication. The probate business process will be continuously modified as new tools and research methods are implemented to improve the efficiency of probate services.

The majority of new landowners established in the Trust Asset Accounting Management System (TAAMS) are from the probate program. Completing the probate process for our deceased landowners is imperative to maintaining current land ownership in TAAMS. Completing aged probate cases is key to successful land consolidation and development efforts.

The funding provides support to the regions and agencies to meet current probate needs and to address the aging backlogs and begin to close the gap from probates reported, to probates submitted for adjudication.

# **Subactivity – Office of Hearing and Appeals (FY 2024: \$8,664,000):**

#### Program Overview:

The budget proposes to transfer the originating entity for the pass-through funding the DOI Office of Hearings and Appeals (OHA) receives from BTFA to BIA. The Office of Hearings and Appeals (OHA)

exercises the delegated authority of the Secretary of the Interior to conduct hearings and decide appeals from decisions of the bureaus and offices of the Department of the Interior. OHA provides an impartial forum for parties who are affected by the decisions of the Department's bureaus and offices to obtain independent review of those decisions. OHA also handles the probating of Indian trust estates, ensuring that individual Indian interests in allotted lands, their proceeds, and other trust assets are conveyed to the decedents' rightful heirs and beneficiaries.

Funding supports OHA's Probate Hearings Division to provide independent adjudication services to BIA's probate program, aligning OHA's Probate Hearings Division function with BIA's Probate Real Estate function which submits Indian probate cases to OHA Probates Hearings Division for adjudication. OHA Probate Hearings Division adjudicates cases on behalf of the Secretary and is independent of BIA.

## Subactivity - Land Title and Records Offices (FY 2024: \$17,343,000; FTE: 121):

#### Program Overview:

The Land Titles and Records Office (LTRO) is the office of record for land title documents for Indian lands. Accurate title is critical to the management of over a billion dollars belonging to Indian Tribes and individual Indians. LTRO products provide the security to real estate investors, especially as rapid and dramatic developments drive the real estate market. From a single-family home purchase to a multimillion dollar commercial transaction, real estate investors in Indian Country receive title protection through the LTRO.

The LTRO program provides for the day-to-day operation and maintenance costs of nine Federal and nine Tribal title offices. The LTROs record conveyance and encumbrance documents affecting title to all trust and restricted Indian land, perform detailed examinations, renew the chain title to determine ownership, identify defects, seek corrections, certify current ownership, issue Title Status Reports (TSR's) and respond to legal inquiries. These offices render support to all 12 BIA Regions and 85 BIA Agencies, BTFA and to other Federal agencies who deliver trust services including the Department of Housing and Urban Development (HUD) and the mortgage industry. This program also supports the Indian Land Consolidation Program which will continue to consolidate fractionated Indian lands.

The program budget is directed at maximizing revenue generation for Indian landowners by the timely and accurate processing of land title transactions and supports requests from across the country. Processing includes the recording, examination and validation of titles at the LTRO to produce certified ownership and TSRs that are used by Tribes, individual landowners, other Departmental offices and programs, and other Federal agencies including the Department of Justice and the Internal Revenue Service, to document interest, rights, and restrictions to the land. Title operations includes recordation and title management for encumbrances associated with leases managed on these lands for uses such as farming, grazing, timber sales, and oil and gas production, right of way transmissions, infrastructure, and mineral extraction.

The LTROs also produce Probate Inventory Reports (INV) and Modifications for the IA Probate program and the Office of Hearings and Appeals. Further, LTROs, in conjunction with the Branch of Geospatial Support (BOGS) which reports through the Division of Program Management and Coordination, prepare and certify official Land Status Maps (LSM) and related geospatial land area data. The maps illustrate

ownership and boundaries prepared from the LTRO records and plats of official surveys made by the General Land Office and the Bureau of Land Management (BLM). This information is also made viewable in the Trust Asset and Accounting Management System (TAAMS) Map Viewer. Program-level staff and Tribes are able to view and print maps from TAAMS that can be shared with landowners and enable managers to make informed decisions regarding energy resources in a timely manner. The tract and reservation boundary information used in the viewer is standardized based on certified BLM public land survey information and is linked to the system of record, TAAMS. The Map Viewer in conjunction with the LTRO certified TAAMS ownership and encumbrance reports provide program-level managers with the necessary information regarding title and restrictions for making timely land, infrastructure, and resource decisions.

LTRO TSRs, LSM, Individual Trust Interest Reports (ITI), and the INV are four of the most important fiduciary trust, economic, and problem-solving tools in Indian Country used to reduce fractionation, develop leasing activity, finance businesses, create jobs, build homes on trust lands, and protect the rights and families associated with them. Performance of this program ensures the DOI is meeting its trust responsibility of maintaining a complete record of Indian trust assets and ownership. For Indian Land, LTROs perform the vital function of reporting on the condition of real estate title providing protection to landowners and investors on behalf of the United States.

# Subactivity – Land Acquisitions (FY 2024: \$12,000,000; FTE: 6):

#### Program Overview:

The budget requests transferring the land acquisition funding previously within the Natural Resources (TPA) budget subactivity in Trust – Natural Resources to a separate line within the Trust – Real Estate Services activity. The land acquisition efforts to restore lands to landless and land limited Tribes, at Regional authority levels, will expand beyond just land conservation efforts to include law enforcement, economic development, and sustainable community purposes. Land acquisition efforts on and off current reservations will support self-determination and enhance Tribal authority on Tribal trust land. While the Land Acquisition program will focus primarily on acquisitions for landless and land limited Tribes, the funds will also support the BIA Regions in their fee to-trust acquisitions.

IA will conduct meaningful and robust Tribal consultation to determine the formula for the distribution of this funding, with respect for Tribal sovereignty and in line with the Administration's commitment to the trust and treaty responsibilities.

#### **Subactivity - Real Estate Services (FY 2024: \$43,129,000; FTE: 269):**

# Program Overview:

The United States has a unique legal and political relationship with Indian Tribes and Alaska Native entities as provided by the Constitution of the United States, treaties, court decisions, and Federal statutes. As a result, IA has a fiduciary trust obligation to 574 federally recognized Tribes.

The trust obligation is administered by BIA and includes land, natural resources, and revenues derived from realty activities. While the role of the BIA has changed significantly in the last four decades in

response to a greater emphasis on Indian self-governance and self-determination, Tribes, American Indians, and Alaska Natives continue to look to BIA for a broad spectrum of real estate services:

- Determining land ownership;
- Protecting ownership rights;
- Consultation on land conveyances;
- Preparing, approving, and verifying recordation of land conveyances;
- Consulting on land use and land use contracts;
- Preparing, approving, and verifying recordation of land use contracts;
- Preparing, approving, and verifying recordation of mortgages and leasehold mortgages on trust lands:
- Entering and maintaining accurate ownership and contract data in TAAMS;
- Monitoring land use contracts for monetary and other compliance matters;
- Enforcing contract violations and trespass situations;
- Processing revenue derived from the trust obligations;
- Reviewing, processing, and approval of HEARTH Act Tribal leasing codes;
- Reviewing requests for excess government real property transfer on and off reservations;
- Recommending enhancements to TAAMS modules for increased improvements;
- Providing technical guidance and developing policy on real estate transactions;
- Reviewing Environmental and Cultural clearance and National Environmental Policy Act (NEPA) compliance; and
- Creating, maintaining and preserving trust records, moving toward a paperless records environment.

The trust responsibility, as it relates to land and revenue, is administered by the Division of Real Estate Services and is among the most complex programs in the BIA. Real Estate Services is on the front line of public service at Central Office, 12 Regions, and 85 Agencies, serving in a fiduciary capacity for real property management for Tribes, American Indians and Alaska Native beneficiaries.

In FY 2023, Real Estate Services will manage an estimated 116,437 surface contracts, leases and grants. In any one of these circumstances or in conventional leasing, Real Estate Services provides technical assistance to the Tribes. Real Estate Services will review and approve an estimated 50 trust land mortgages and 450 leasehold mortgages. In addition, Real Estate Services anticipates an increase in applications for rights-of-way and business leases related to broadband, energy, road, water, and other infrastructure as funds from the Tribal Broadband Connectivity Program (TBCP), Bipartisan Infrastructure and Investment Act (BIL), and Inflation Reduction Act. Timely processing of the American Rescue Plan Act applications will be critical to the success of these projects on Tribal lands.

The system of record, TAAMS, will be used to complete and manage conveyance documents (gift deeds, negotiated sales, partitions, exchanges, etc.) and acquisitions (land into trust) which will increase the data quality and integrity of the ownership system by allowing timely encoding of conveyances, acquisitions and ownership changes. BIA receives an average of 3,000 conveyance applications annually;

enhancements to TAAMS will allow automated processing and internal approval of deeds and conveyance documents.

# RES Program (TPA) [\$40,326,000; FTE: 269]:

The Real Estate Services (RES) Program has a positive impact on reservation economies. The program improves information of ownership and administers and manages all land held in trust and restricted status for the benefit of individual Indians and Tribes. Field staff initiate all land transfer actions, which are often complicated by highly fractionated surface ownership. Program staff provide real property management counseling and land use planning services to individual Indian landowners, Tribes and Alaska Natives who own an interest in the 56 million surface acres and 59 million acres of mineral estates held in trust by the United States and in restricted status. Decision-making processes are developed through cooperative efforts with Indian landowners for the proper use, development, and enhancement of Indian trust lands.

#### **RES Projects [\$2,803,000]:**

This program element provides technical advice and assistance to Indian landowners on issues related to cadastral surveys and processes transactions that reflect accurate land ownership information for Tribes and individual Indian beneficiaries.

The Real Estate Services Projects sub-activity funds the management, oversight and implementation associated with Federal land surveys, land boundaries and the management of those activities. The cadastral surveys are instrumental in the identification and protection of known trust lands and their locations. Real Estate Services manages the RES Projects program budget line in partnership with BLM. Indian Trust Lands Boundary regulations and policy applies to all activities that impact an existing boundary through modification or establishment on Indian trust or restricted lands. It is applicable to all offices conducting land transactions and resource management activities involving federally recognized Tribes or individual Indians. Precise boundary information is critical for home building on trust lands, the establishment of contracts, border protection, law enforcement, forestry, fire and fuels management, gaming, and creating broadband right of ways and many other mission critical management activities. This program creates confidence in boundary identification and resolves issues which may arise from poor land descriptions, or lack of legally defined land descriptions.

The project funds the program for the Bureau of Land Management Indian Land Surveyors (BILS) and related Geographic Coordinate Database Support for mapping Indian Lands. The BILS are BLM employees located at BIA Regional Offices and the Branch of Geospatial Support who provide technical guidance regarding land descriptions and Evidence of Boundary Standards. This program improves ownership and land description information by securing BLM surveys to legally define Indian lands and enhances the public land survey base data for mapping. This can assist in preventing or resolving some issues of non-development, trespass, and ingress/egress in the event of a disputed boundary. Further, the use of geographic information systems (GIS) stretches resources and resolves common boundary questions without the high cost of survey, as well as uses the GIS data for forestry, fire, law enforcement, and irrigation, safety of dams and natural resources management among other mission related applications. The data is also shared with other Federal agencies and Tribes.

## Subactivity - Land Records Improvement (FY 2024: \$7,240,000; FTE: 22):

#### Program Overview:

#### Land Records Improvement (LRI) - Central [\$4,571,000; FTE: 8]:

This program supports trust digital document management and data improvement projects. Continued support to the Trust Asset Accounting Management System (TAAMS), which stores up-to-date land ownership data online (including simultaneous display of title/legal interests and beneficial/equitable interests) has the following effects: reducing or eliminating errors; reducing or eliminating liability arising from reliance on out-of-date land title ownership and encumbrances information; allowing the online drafting and execution of land title documents reducing time and costs; and increasing output and customer satisfaction. Title and GIS oversight in concert with the administration of TAAMS ensures accountability and accurate energy and other lease-generated payouts through TAAMS for BTFA and information necessary for the DOI Appraisal and Valuation Services Office Division of Mineral Evaluations, and to support management of energy resources.

TAAMS provides mission-critical land ownership information to process trust land resource management conveyances and encumbrances, and to allocate trust income to the owners of trust and restricted lands and resources throughout Indian Country. The LRI program provides overall program policy, management, coordination, and guidance concerning land title and ownership certifications, title document recording and management, land title mapping for the regional LTROs, and a platform for the accurate and timely development and issuance of both surface and mineral conveyance documents and land use contracts. The program supports the land title needs and requirements for all Tribal and restricted lands and supports the delivery of title products and services to Tribal and individual owners as required for real estate and other trust program transactions.

TAAMS exists as the cornerstone of trust resource and information management, supporting direct service Tribes and tribally managed programs. TAAMS is an integral part of our mission and designed to support the Department's goal of meeting trust responsibilities to Indian Tribes and Alaska Natives. TAAMS provides comprehensive information and business actions pertaining to land title, lease management, trust income and royalty management data for planning, management, and reporting of trust and restricted Indian lands. This system is foundational to multiple entities and organizations within the Department of the Interior including BLM's cadastral program, Office of Natural Resources Revenue financial management, Office of the Secretary, and the Indian Land Consolidation Program and the BTFA's trust asset financial system. The functionality of TAAMS is integral to daily activities affecting over a billion dollars of trust revenue and royalties.

A new initiative is underway to move forward with the preservation and maintenance of electronic records for all real estate transaction involving migration and conversion of paper records to digital records and will involve the use of TAAMS as the repository for trust records. The effort to develop an online portal for the submission of land into trust applications will be developed, tested and implemented. The online application will support BIA's ability to improve and streamline the land-into-trust program. Trust Program Dashboards will be developed using Geospatial and TAAMS data.

#### LRI - Regional [\$2,669,000; FTE: 14]:

Across the 12 IA Regions, the LRI Regional program operates detailed records clean up efforts to ensure quality and internal control for Land Title Records, Real Estate Services activities, and other trust resource transactions such as timber sales, agriculture, and range leasing. Specific to the Alaska Region and this account, processing of documents, transactions and other related trust management activities are associated with the Alaska Native Allotment Act of 1906, which allows for eligible Alaska Natives to apply for and receive a restricted fee allotment. At the Alaska Regional Office level, the LRI program funds cover the costs of issuing allotment certificates for ownership and all associated work to complete the allotment application process; this includes, but is not limited to, site visits, surveys, title work, adjudication, and litigation. This budget item also supports Geographic Information System (GIS) Legal Land description cleanup and other data cleanup projects through the Branch of Geospatial Services.

# Subactivity - Environmental Quality (FY 2024: \$43,909,000; FTE: 55):

#### Program Overview:

# EQ Program (TPA) [\$5,112,000; FTE: 12]:

The Environmental Quality Program (EQ) is tasked with the protection, restoration, and preservation of environmental and cultural resources of American Indians and Alaska Natives. Through enforcement of applicable laws and regulations and assessment of activities impacting these resources, the program provides direction and guidance to Tribes and other IA programs in order to protect those resources most important to Tribal communities.

The program's 12 Regional National Environmental Policy Act (NEPA) Coordinators provide technical assistance for production and review of environmental documents, conduct training, and ensure compliance of all IA projects and activities with NEPA and the National Historic Preservation Act (NHPA). Central office staff, in coordination with the Regions, is responsible for program oversight, and the development of policy and guidance to ensure that a fair and consistent national program is implemented. Staff also prepare Notices of Intent for publication in the Federal Register.

The Environmental Quality Program also provides funding support and training to 12 Regional Archaeologists who are responsible for the administration of archaeological permits in accordance with the Archaeological Resources Protection Act of 1979 (ARPA). The Environmental Quality Program also provides training and support for needed IA law enforcement activities. Regional archaeologists are responsible for identifying and assessing conditions of archaeological sites under Section 106 and Section 110 of NHPA and determining eligibility of archaeological sites for listing on the National Register. The IA Central Office Archaeologist serves as the Federal Preservation Officer for IA and works directly with Tribal and State Historic Preservation Officers in establishing historic preservation programs in Indian Country.

#### EQ Projects [\$38,797,000; FTE: 43]:

The Environmental Quality Program (EQP) has primary responsibility for monitoring environmental compliance of IA activities with Federal regulations and standards and identifying hazardous contaminated sites for remedial cleanup actions. The EQP supports funding for 12 Regional Environmental Scientists and other positions.

The Environmental Management, Assessment, and Performance (EMAP) program monitors environmental compliance of BIA program operations and activities at BIA to ensure regulatory requirements are met. Facilities potentially covered by these audits include BIA Regional offices, BIA agencies, Law Enforcement/Detention Centers, and Irrigation Projects.

In FY 2023, the Environmental Quality program expects to complete more than 1,000 NEPA reviews and actions. The Environmental Disposal Liabilities program will conduct 10-50 emerging and recurring remedial and cleanup projects at contaminated sites. The Environmental Quality Program will continue to incrementally fund larger long-term cleanup sites, such as the Tuba City Dump Restoration Project.

In FY 2023, the Environmental Quality Program will be met with a marked increase in demand for environmental permitting, including NEPA and National Historic Preservation Act review. High level and fast-moving infrastructure projects such as Broadband and the Community Driven Relocation Demonstrations Projects will require new staff to meet the workload within the Administration's expected timeframes.

In FY 2023, IA Museum Program staff expect to complete site visits to 10 museum repositories and provide training and technical assistance to repository staff to ensure that the BIA collections are properly managed and preserved. The BIA expects to conduct required annual museum collections inventories and continue to oversee contracts with museums to conduct cataloging, accessioning, and preservation work on the BIA collections as well as Native American Graves Protection and Repatriation Act (NAGPRA) compliance work. Additionally, the program will continue to monitor repositories with BIA collections, to ensure repatriation under NAGPRA.

# Subactivity - Alaskan Native Programs (FY 2024: \$1,560,000; FTE: 5):

#### Program Overview:

The Alaskan Native Program administers three programs: The Alaska Native Claims Settlement Act (ANCSA) Historical Places and Cemetery Sites program, the Alaska National Interest Lands Conservation Act (ANILCA) program, and the Native American Allotment program.

Alaska Native Claims Settlement Act (ANCSA) Historical Places and Cemetery Sites - This program protects cultural and natural heritage resources and increases knowledge of cultural and natural heritage resources managed or influenced by the Department. The program investigates Alaska Native historical places and cemetery sites, Native groups, and Native primary places of residence, and certifies all such claims. Certifications are based on field investigations of the claimed lands and associated historical, archeological, and ethnographic research; the combined findings of which are presented in final reports of investigation.

The primary emphasis of program work is on ensuring completion of the ANCSA land conveyance process; however, this program also manages the ANCSA museum collection in a manner that ensures its long-term preservation. Data contained in the ANCSA collection is shared to support Alaska Native cultural heritage and educational programs, Federal and State subsistence management programs, and the protection of Alaska's cultural resources.

ANILCA Programs - This program provides funding for activities related to the coordination and consultation with Alaska's Federal land managing agencies, the State of Alaska, Alaska Tribal governments, and the Federal Subsistence Program's Regional Advisory Councils on the subsistence preference for rural Alaskans. This includes Alaska Natives living in rural areas and the administration of programs affecting Native allotments under the 1906 Native Allotment Act.

A major component of the ANILCA program is providing subsistence support. BIA is a member of the Federal Subsistence Board (FSB) and Federal Interagency Staff Committee, and Alaska Natives hold seats on the Program's Regional Advisory Councils (RACs) and also on the Federal Subsistence Board. The RACs were established by Congress to provide opportunities for rural resident involvement in subsistence management; the Secretaries of Interior and Agriculture must accord deference to RAC recommendations regarding subsistence taking of fish/wildlife. Assistance is also provided to Tribes and Native organizations for research on the animal populations which serve as subsistence resources, the patterns of subsistence resource use and sharing (both historical and modern), the methods used for the harvest/preparation of subsistence resources, potential impacts to subsistence harvest activities, and the requirements necessary to maintain a subsistence lifestyle. Funds are provided in the form of grants, contracts, and/or compacts.

Native Allotments - The Native Allotment program provides assistance to Native allotment applicants in acquiring title to his/her lands, applied for under the auspices of the 1906 Alaska Native Allotment Act (1906 Act). The 1906 Act was extinguished with the passage of the 1971 Alaska Native Claims Settlement Act (ANCSA) which was passed in an attempt to settle aboriginal land claims in the State. Under the 1906 Act, there were roughly 10,000 Alaska Native applicants who filed for 18,000 parcels of restricted land, including Native Veteran Allotments. The amount of restricted land that was conveyed totaled over 1.2 million acres. These allotments, along with new Native Veteran Allotment applications, are subject to negotiation of recovery of title through the adjudication process with the Bureau of Land Management (BLM), with the State of Alaska, or the Regional and Village Native Corporations.

Acquisition services provided by the program include collecting evidence of use and occupancy within prescribed timeframes, accompanying applicants and the BLM staff on field exams, performing probates and contacting heirs to notify them of inherited claims, contesting appeals to the Interior Board of Land Appeals, and approving easements for trespass abatement. Of the work being completed in partnership with the BLM, Tribal realty offices address much of the work for Native allotment parcels.

The Native Allotment program also provides regular and necessary technical assistance to the 7 Pub.L. 93-638 contract and 16 Pub.L. 103-413 compact Tribal organizations throughout the State. These 23 organizations have entered into agreements with the BIA to operate the trust realty programs.

# Subactivity - Rights Protection (FY 2024: \$17,817,000; FTE: 26):

#### Program Overview:

# **Rights Protection (TPA) [\$4,383,000; FTE: 14]:**

The BIA field staff provides advice and technical assistance to Tribes and other agency personnel in various rights protection issues. Funds under the program are also provided to Tribes through the contracting and self-governance compacting processes authorized under ISDEAA. Staff consults and

cooperates with Tribes involved in negotiating or litigating their water rights; establishing and protecting Tribal treaty hunting, fishing and gathering rights; addressing issues concerning trespass on Tribal trust lands; protect Tribal cultural resources; and addressing natural resource damage claims and other unresolved land management issues. The functions performed by program personnel depend on the services and technical expertise required by the Tribes that is not available in other programs within the jurisdiction of Trust Services.

# Water Rights Negotiations/Litigation [\$11,359,000; FTE: 11]:

The Water Rights Negotiation and Litigation program supports confirming and defining Indian water rights through litigation and court decree or through negotiated settlement. The BIA staff coordinates with the Department of Justice, the Department of the Interior's Office of the Solicitor, and the Secretary's Indian Water Rights Office to support active litigation/settlement negotiations. Funding is allocated through BIA's published process (Notice of Revised Instructions for Preparing and Prioritizing Water Program Funding Requests, Federal Register, Vol. 70, No. 201, October 19, 2005) and typically funds projects for data collection and analysis for active litigation and negotiation cases. Types of projects may include economic feasibility studies, studies to determine practicably irrigable acreage, soil classification, hydrographic survey reports, and other technical data that is required by the particular matter being funded.

In FY 2024, in cooperation with the Secretary's Indian Water Rights Office, IA will continue to support efforts to increase efficient management of the Water Rights Litigation/Negotiation program. Focusing on collective partnerships with the Bureau of Reclamation and the United States Geological Survey (USGS), allows the Department to perform work necessary to manage, negotiate, and oversee implementation of settlements of Indian water rights claims.

#### Litigation Support/Attorney Fees [\$1,800,000]:

These programs support Indian natural resource trust assets management. The Litigation Support and Attorney Fees programs provide funding to Tribes to protect, defend, or establish their rights and protect Tribal trust resources guaranteed through treaty, court order, statute, executive order, or other legal authorities. The Litigation Support program assists Tribes and the United States in procuring the services of experts to conduct studies, research, or collect data to support litigation or administrative proceedings. The Attorney Fees program provides financial assistance to eligible Tribes to secure legal services to assist them in establishing or defending Tribal rights or protecting Tribal trust resources that are guaranteed through treaty, executive order, statute, court decision, or other legal authority.

These funds assist Tribes in retaining experts that can help them assess and respond to a variety of ecological threats to natural resources that are the subject of treaty-reserved rights, both on and off reservation. Tribes used these funds to address those threats, including habitat loss and fragmentation, invasive species, and land use change.

# Other Indian Rights Protection [\$275,000; FTE: 1]:

This program supports water rights negotiation/litigation staff at the regional level. Program staff provide consultation and technical support.

# Subactivity - Trust - Real Estate Services Oversight (FY 2024: \$21,312,000; FTE: 105):

#### Program Overview:

# Central Oversight [\$5,519,000; FTE: 24]:

The BIA Central Office staff formulates Real Estate Services policy, performs oversight reviews, evaluates the effectiveness of regional real estate functions, administers appeals, and reviews and approves HEARTH Act regulations and reservation proclamations. The program manages the acceptance of real estate on behalf of Tribes under the Base Closure and Realignment Act and the Federal Property and Administrative Services Act. Real Estate Services staff also process waivers for real estate regulations, review and make recommendations for contested real estate transactions, develop regulations and policies affecting trust lands and resources, develop policies for HEARTH Act procedures, and process Tribal HEARTH Act submissions. Real Estate Services staff coordinate national training and the development of resources for field staff. In addition, the program also provides assistance in the development and use of trust and restricted Indian-owned lands, including acquisitions, disposals, tenure of land, rights-of-way, and surface leases. The program also provides guidance and implementation in the development of the system of record (TAAMS) in standardizing the data entry, and the use of the system by the field. Real Estate Services is the primary source of national data and information regarding Indian lands.


Central Oversight is continuing to implement an initiative on the preservation and maintenance of electronic records for all real estate transactions. The initiative will involve the migration, conversion and protection of paper records to digital records and will involve the use of TAAMS as a repository for trust records to support the Paperwork Reduction Act.

Regulation revisions are also being made in 2023 for real estate services in the area of land into trust conveyances; and agricultural leasing in 2024. Regulatory changes will likely result in the need for updated policy, guidance, trainings, and TAAMS system enhancements.

# Regional Oversight [\$15,793,000; FTE: 81]:

Within the 12 regional offices of the BIA, there are Real Estate Services programs that protect, maintain and preserve the integrity of trust lands and trust resources. Regional offices provide policy directions, technical assistance, training, administrative review and monitoring in the evaluation of the agency real property operations.

In addition, regional office responsibilities also include, but are not limited to assisting in deciding appeals of agency actions, litigation support, reviewing and approval of numerous real estate services transactions (acquisitions, disposals, surface and mineral leases and rights-of-way), and land use planning proposal transactions for Tribes who have contracted or compacted the program.



Public Safety & Justice

# PUBLIC SAFETY AND JUSTICE

(Dollars in thousands)

Subactivity Program Element	2022 Enacted	2023 Enacted	2024 Fixed Costs	2024 Internal Transfers	2024 Program Change	2024 Request	Change from 2023 (+/-)
Law Enforcement	501,479	506,290	+11,919	+555	+54,374	573,138	+66,848
Criminal Investigations & Police							
Services	297,676	274,152	+6,662		+35,524	316,338	+42,186
FTE	404	404			+87	491	+87
Detention/Corrections	113,369	136,324	+3,719	+555	+14,000	154,598	+18,274
[Juvenile Detention Center Education]				[+555]		[555]	[+555]
FTE	214	224			+40	264	+40
Inspections/Internal Affairs	3,666	3,751	+146			3,897	+146
FTE	19	19				19	
Law Enforcement Special							
Initiatives	24,898	25,094	+360			25,454	+360
FTE	32	32				32	
Indian Police Academy	5,056	5,163	+176			5,339	+176
FTE	23	23				23	
Tribal Justice Support	30,809	34,836	+35		+1,850	36,721	+1,885
FTE	5	5			,	5	,
Law Enforcement Program Management	7,092	7,391	+492		+1,000	8,883	+1,492
FTE	25	25			+8	33	+8
Facilities Operations & Maintenance	18,913	19,579	+329		+2,000	21,908	+2,329
FTE	38	38				38	
Tribal Courts (TPA)	43,169	71,770	+956	-24,669	+18,909	66,966	-4,804
[Courts Operations &				,		, -	,
Maintenance]	[1,000]	[2,000]			[+3,000]	[5,000]	[+3,000]
FTE	15	15				15	
Fire Protection (TPA)	1,632	1,665	+67	-52		1,680	+15
FTE							
Total Requirements	546,280	579,725	+12,942	-24,166	+73,283	641,784	+62,059
FTE	775	785			+135	920	+135

# **Summary of 2024 Program Changes:**

Request Component	Amount	FTE
Program Changes		
Law Enforcement		
Criminal Investigations and Police Services	+35,524	+87

Request Component	Amount	FTE
Detention/Corrections	+14,000	+40
Tribal Justice Support	+1,850	
Law Enforcement Program Management	+1,000	+8
Facilities Operations & Maintenance	+2,000	
Tribal Courts (TPA)	+18,909	
TOTAL, Program Changes	+73,283	+135

# **Program Description:**

Indian Affairs' (IA) Office of Justice Services (OJS)-administered public safety and justice programs fund law enforcement, corrections, and court services to support safe Tribal communities. These programs safeguard life and property, enforce laws, maintain justice and order, and ensure detained American Indian and Alaska Native offenders are held in safe, secure, and humane environments. These programs also directly support the Administration's commitments to Indian Country, by increasing safety on Tribal lands, tackling the crisis of violence against Native women, children and the elderly, and working to address the crisis of Missing and Murdered Indigenous Persons.

# **2024 Activities:**

The 2024 request supports:

- 191 Bureau and Tribal law enforcement programs, 101 IA-funded corrections programs, 196 Tribal courts, and 360 OJS direct service officers.
- Providing Law Enforcement and Detention/Corrections services or funding that supports approximately 227 Tribes.
- BIA drug enforcement agents to address drug-related activities in Indian communities through
  interdiction programs to reduce drug use, distribution, and drug-related crime. IA participates in
  the Department's Opioid Reduction Task Force which helps communities in Indian Country
  battle the opioid crisis.
- Enhanced functions within the OJS Professional Standards Directorate, including recruitment and retention initiatives, development and evaluation of law enforcement policies, program reviews, and standardization of equipment/technology procurement, deployment, and training.
- Technical assistance to Tribes to amend Tribal legal codes consistent with the Tribal Law and Order Act of 2010 and the Violence Against Women Act (VAWA) Reauthorizations of 2013 and 2022.
- Training for direct service public safety program staff in the areas of law enforcement, victim services, and courts and making this training available to Tribes operating these programs under Indian Self-Determination and Education Assistance Act (ISDEAA), Pub.L. 93-638, contracts, and compacts.
- Widespread implementation of body-worn camera systems to enhance accountability of direct service law enforcement and detention programs throughout Indian Country.
- Continued support of the Missing and Murdered Indigenous Persons initiative, including ongoing leadership by the Missing and Murdered Unit within the Bureau of Indian Affairs.

• A request that the Emergency Management Division be moved from the Office of Justice Services to the Office of the Director, BIA.

# **Justification of 2024 Program Changes:**

The FY 2024 budget request for the Public Safety and Justice program is \$641,784,000 and 920 FTE, a program change of +\$73,283,000 and +135 FTE from the 2023 Enacted level.

#### Criminal Investigations and Police Services (+\$35,524,000; FTE: +87):

Operational Capacity [\$33,524,000; FTE: +74] – A program increase of \$33.5 million is requested to enable additional Tribal and direct service 'boots on the ground' positions performing crucial public safety services on a 24/7 basis. The increase would fund additional Uniform Police, Criminal Investigator, and Dispatch personnel, which represent the backbone of law enforcement operations in Indian Country. Since roughly two-thirds of the BIA law enforcement programs are operated by Tribes, the request estimates an additional 74 Federal FTE and 148 Tribal positions can be funded. This will help alleviate existing challenges and safety risks associated with existing staff limitations. The additional funding will support the growing personnel and operational costs that Tribes are currently facing. The increase would impact both direct service and Tribally run programs in a large number of locations where violent crime rates are well above the national average.

Professional Standards Directorate [\$2,000,000; FTE +13] – An increase of \$2.0 million is critical to enhance functions within the OJS Professional Standards Directorate, including recruitment and retention initiatives, development and evaluation of law enforcement policies, program reviews, and standardization of equipment/ technology procurement, deployment, and training. The funding will support an additional 13 FTE in the form of law enforcement professionals and administrative support staff.

#### **Detention/Corrections (+\$14,000,000; FTE +40):**

Operational Capacity [\$14,000,000; FTE +40] – A program increase of \$14.0 million will support the operational needs of Indian Country detention and corrections programs encountering growing personnel, equipment, and technology costs. Detention and corrections programs support safe and secure confinement of offenders sentenced by hundreds of Tribal courts throughout Indian country each year. Since roughly two-thirds of the BIA law enforcement programs are operated by Tribes, the request estimates an additional 40 Federal FTE and 80 Tribal positions. This will help alleviate existing challenges and safety risks associated with current staff limitations. The additional resources will also enable operational improvements such as electronic cell check devices, as well as critical BIA policy updates to ensure consistency with the American Jail Association Core Standards and comprehensive incustody death investigation procedures. The additional funding will support the growing personnel and operational costs that Tribes are currently facing. The increase would impact both direct service and Tribally run programs in a large number of locations where violent crime rates are well above the national average.

Juvenile Detention Center Education [Internal Transfer: +\$555,000] – This change is an internal transfer only. In FY 2024, IA proposes to transfer this Juvenile Detention Center education funding to support education activities in BIA detention centers. This funding helps to meet education needs by coordinating

with the student's home, the Department of Health and Human Services, and the Office of Tribal Justice Support to allow for the continuous education of the student in the core subjects of math and language arts during the student's absence from school. Funding is currently appropriated to the Bureau of Indian Education, which then transfers the funds to the Bureau of Indian Affairs' Office of Justice Services for allocation to detention centers. By transferring these funds directly to the Office of Justice Services, it will reduce the time it takes to make these funds available for use at the juvenile detention centers.

#### **Tribal Justice Support (+\$1,850,000):**

The FY 2024 budget increase of \$1.9 million for Tribal Justice Support is part of a coordinated effort proposed by BIA to expand the reach and activities of the Tiwahe Initiative. The Tiwahe budget proposal includes increased funding for Social Services, Indian Child Welfare Act, Housing Program, Economic Development, and Tribal Justice Support with plans to further expand the Tiwahe Initiative on a permanent basis. With the additional funding, the Tribal Justice Support program will provide technical assistance and direct funding opportunities to Tribes seeking to develop and operate Healing to Wellness courts. Healing to Wellness courts serve as effective alternatives to incarceration and provide a culturally appropriate forum to assist clients in addressing underlying behavioral health and substance abuse issues. Broader access to these courts will strengthen current Tribal justice capabilities, practices, and protocols to ensure that child, youth, or adult needs are more commonly identified and documented. As a result, individual Indians will have a greater ability to participate in pre-trial to re-entry, case-managed services that are culturally and traditionally guided.

#### Law Enforcement Program Management (+\$1,000,000; FTE +8):

The FY 2024 budget proposes a \$1 million increase to address deficiencies in the Indian Affairs emergency management (EM) function that became increasingly evident throughout the COVID-19 pandemic.

The additional funding would add five Regional Emergency Managers who serve as the subject matter experts responsible for field activities working in coordination with the Regional Director, Agency Superintendent (when applicable), and Emergency Management Point of Contact as a member of the DOI Office of Emergency Management (OEM) for emergencies and disasters impacting federally recognized Tribes.

This increase would also fund three Crisis Communications-Public Information Officers (PIO) to establish an emergency management crisis communications capacity within BIA. The increased capability would support regional offices before, during and following emergency events such as major storms, wildfires, and law enforcement incidents. This critical communication role during emergency incidents will help quickly align relief resources with the most urgent needs during and after an incident.

The additional funding would enable BIA to train, coordinate, mobilize, and develop EM capacity depth across the regions which is key to providing appropriate coverage necessary to respond quickly whenever and wherever emergencies strike. In addition, the increased capacity of permanent PIOs will assist in addressing long-term challenges in recruitment, retention, and succession planning to build the next generation of emergency management professionals Indian Country needs to maintain an integrated emergency management program.

IA is also requesting that the Emergency Management Division be moved from the Office of Justice Services to the Office of the Director, BIA. The Emergency Management Division coordinates assessments and identifies requirements on a nationwide basis to ensure adequate systems and procedures are in place to support IA's mission critical functions and facilities. These activities also ensure protection of the public, employees, information technologies, and vital records in case of emergency. The Indian Affairs Manual will be updated to reflect current policy and program organization. This new organizational structure promotes coordination within Indian Affairs and supports effective emergency response. Funding for the program will remain in the Public Safety and Justice budget activity.

#### **Facilities Operations & Maintenance (+\$2,000,000):**

Operations & Maintenance [\$2,000,000] – The requested \$2.0 million program increase will be used to address the rising cost of operating public safety facilities including janitorial services, utilities, refuse disposal, fire protection, maintenance of vehicles, communications, pest control, personnel services, equipment, materials and supplies, travel, training, and products required to keep these services operational. The program funds will also be used for costs necessary to comply with Occupational Safety and Health Act standards. In addition, funds will be used to conduct preventive, routine, scheduled and unscheduled maintenance for public safety facilities, equipment, utility systems, and ground structures. Funds will provide needed maintenance services for:

- Equipment such as heating, ventilation and air conditioning systems, boilers and other pressure vessels, furnaces, fire alarms and sprinklers, radio repeaters, and security systems.
- o Utility systems such as potable water wells, water treatment plans, and water storage tanks.
- o Horizontal infrastructures including sidewalks, driveways, parking lots, and landscaping.

#### Tribal Courts (TPA) (+\$18,909,000):

[Internal Transfer: -\$24,669,000] The final balance on this line reflects several transfers. A total of \$24.2 million is being transferred for ISDEAA Title IV Tribes: a Tribe that is moving to Title IV status requested a transfer to the Tribal Government Self-Governance line, and the four Oklahoma McGirt-impacted Tribes that were already Title IV Tribes required movement of their base Tribal Courts (TPA) funding to their Compact agreements in 2024. Additionally, a Tribally requested internal transfer of \$465,000 is reflected. In reviewing the budget tables, please note that these shifts in funding will appear in the "Internal Transfer" column, whereas actual increases or decreases to a budget line will appear in the "Program Change" column.

Operational Capacity [\$909,000] – An additional \$909,000 is requested to increase the recurring Tribal base funding within this program line. In addition to strengthening the capabilities of over 196 Tribal courts, this increase supports Tribal self-determination as it was envisioned when BIA established the Tribal Priority Allocation (TPA) system within its budget.

Operations & Maintenance [\$3,000,000] – A program increase of \$3.0 million will support facility operations and maintenance needs of Tribal courts, bringing the annual total to \$5.0 million in FY 2024. This increase reflects Tribal budget priorities as relayed by the Tribal/Interior Budget Council (TIBC). The Tribal Courts (TPA) budget currently provides programmatic funding to over 196 Tribal courts under Pub. L. 93-638 contracts and self-governance compacts for all levels of court staff and administrative needs to ensure the judicial operation of Tribal justice systems. However, there is limited BIA funding to

support Tribal court facilities operation and maintenance costs in a manner similar to law enforcement offices, detention centers, and other facilities. Increasing the facility funding component will enable preventive, routine, scheduled, and unscheduled maintenance for BIA-funded Tribal courts as well as janitorial services, utilities costs, refuse disposal, fire protection, pest control, equipment, materials and supplies, and products required to keep these services operational. These costs are necessary in order to comply with Occupational Safety and Health Act standards and ensure safe and functional court facilities in Indian Country. The facility operations and maintenance needs of Tribal courts has historically been a top budget priority of TIBC.

Navajo Nation v. U.S., case no. 22-5100 (D.C. Cir.) Decision [\$15,000,000] – The FY 2024 budget seeks an additional \$15.0 million to cover self-determination Tribal Court funding obligations of the United States for FY 2024 resulting from this decision. Funding would be used by the Navajo Nation to increase capacity of their Tribal Court program.

# **Public Safety and Justice Overview:**

The Administration is committed to upholding the United States' responsibilities to Tribal Nations and empowering Tribal Nations to govern their own communities. This commitment includes increasing safety on Tribal lands, which OJS directly supports through its activities and programs.

The mission of OJS is to uphold the constitutional sovereignty of federally recognized Tribes and preserve peace within Indian Country. The OJS and its Tribal partners are responsible for providing for the safety of Indian communities by ensuring the protection of life and property, enforcing laws, maintaining justice and order, and by ensuring incarcerated Native Americans are confined in safe, secure, and humane environments. Ensuring public safety is one of the most fundamental government services provided in Tribal communities. Resources requested under this budget activity fund all three critical components of effective justice systems: law enforcement, corrections, and courts.

To help address the crisis of Missing and Murdered Indigenous Persons across the United States, the Secretary formed a new Missing & Murdered Unit (MMU) within the BIA-OJS in 2021 to better coordinate law enforcement resources. The MMU provides leadership in the Federal response to missing persons cases and murders of Indigenous persons and also works to enhance victim services for family members. To better leverage MMU investigative capabilities, OJS is recruiting additional personnel to staff regional evidence response teams. The teams are strategically located and equipped to optimize evidence collection and management across Indian Country in a more time-sensitive manner than FBI resources currently provide. Advanced investigative analysis and successful prosecution of offenders widely hinge upon the timely collection of, and access to evidence.

BIA-OJS is also continuing to participate in interagency efforts, including the Not Invisible Act Commission, targeting significant and rising criminal justice issues impacting Native American communities, particularly Native women. This interagency effort is working to address:

- improved data collection and reporting of missing and murdered persons,
- improved information sharing among stakeholders,
- domestic violence and other major crimes, and
- barriers to cross-jurisdictional investigations.

#### **Subactivity - Law Enforcement (FY 2024 \$573,138,000; FTE: 905):**

# Program Overview:

The Law Enforcement budget subactivity is comprised of six operational areas:

- Police and Corrections
- Inspections/Internal Affairs
- Indian Police Academy
- Tribal Justice Support
- Program Management
- Facilities Operations and Maintenance

This subactivity increases safety in Indian Communities through critical law enforcement activities at the local level and through National-level initiatives. The majority of resources in this subactivity support local level law enforcement, detention/corrections, and court services for Indian communities. Many Tribes operate their law enforcement programs themselves, through Pub.L. 93-638 contracts and self-governance compacts; IA provides direct services to other Tribes that choose not to contract for public safety services. The majority of resources are distributed based on historical funding amounts.

The Tribal Law and Order Act continues to influence efforts to address crime in Tribal communities, and it places a strong emphasis on decreasing violence against American Indian and Alaska Native women. The Act encourages the hiring of more law enforcement officers for Indian lands and provides additional tools to address critical public safety needs. Specifically, the law enhances Tribes' authority to prosecute and punish criminals; expands efforts to recruit, train and keep BIA and Tribal police officers; and provides BIA and Tribal police officers with greater access to criminal information sharing databases. It authorizes new guidelines for handling sexual assault and domestic violence crimes, from training for law enforcement and court officers, to boosting conviction rates through better evidence collection, to providing better and more comprehensive services to victims.

The 2013 and 2022 reauthorizations of the Violence Against Women Act (VAWA) had a significant impact on Tribal justice systems. The laws amended, among other statues: the Indian Civil Rights Act, 25 U.S.C. 1301; the Federal Assault provisions under 18 U.S.C. 113; and the Domestic Violence and Stalking Chapter, specifically addressing the full faith and credit given to Tribal protection orders, under 18 U.S.C. 2265. To ensure compliance with provisions contained in VAWA, BIA conducts training for direct service program staff in the areas of law enforcement, victim services, and courts, as well as provides additional technical assistance and training to Tribes operating these programs under Pub.L. 93-638 contracts and compacts, and assists Tribes in updating their codes to reflect provisions in the VAWA Reauthorizations as they "opt in."

# Criminal Investigations and Police Services [FY 2024: \$316,338,000; FTE: 491]:

The Office of Justice Services is responsible for enforcing laws and investigating crimes committed on or involving Indian Country, primarily where States lack local criminal jurisdiction. Programs address major Federal crimes as well as state crimes assimilated into Federal statutes, such as murder; manslaughter; child sexual abuse; kidnapping; rape; assault; arson; burglary; robbery; and the production,

sale, or distribution of illegal drugs. In addition to investigating crimes, OJS provides oversight and technical assistance to Tribal law enforcement agencies.



Police vehicle in a procession (left), IA Office of Justice Services seal (center), and an officer and civilian in a traffic stop (right).

The program supports 191 total law enforcement offices, which include 25 full-function agencies operated directly by OJS, 157 agencies that are contracted or compacted for operation by Tribes, and 8 OJS sub-agencies that do not have defined service populations. Approximately 66 percent of the funds under Criminal Investigations and Police Services are expended by Tribes under Pub.L. 93-638 contracts and self-governance compacts. Unlike other IA programs, Criminal Investigations & Police Services is a mobile program where personnel respond to immediate life/safety protection needs on a 24/7 basis 365 days/year for over 200 Tribes in 10 IA regions that include over 1.6 million people living on Indian land across the United States.

In addition to the nearly two hundred local law enforcement offices, this program funds a management and administrative infrastructure that provides critical support at the regional and national levels. These components are necessary to engage with Tribes on law enforcement issues, ensure accountability, and maintain efficient administrative support for local law enforcement offices throughout Indian Country. The mid-level teams represent key linkage in areas such as coordinating strategic planning, consistency in the procurement and management of vehicles, firearms, and other controlled equipment, and tracking of policy-related requirements for BIA-funded law enforcement programs nationwide.

In order to help monitor the performance of OJS and Tribal law enforcement agencies overall, OJS has established a metric tracking the percentage of certain criminal offenses solved by arrest. During FY 2022, the offense clearance rate achieved was 52.5 percent, which exceeded the established target of 51.6 percent. The underlying data, reported by the FBI's National Incident Based Reporting System (NIBRS), highlights the exceptional relationship that Indian Country law enforcement maintains with the communities they serve throughout the nation. The reporting entities include 191 law enforcement offices that leverage the deep generational permanence that is unique to families in Indian Country. With smaller transient populations than comparable non-Indian communities, the officers are able to achieve a more permanent impact with their community outreach and networking efforts. Further, because much of the violent crime reported is drug-related, the OJS Drug Enforcement Division contributes significant investigative resources, along with the OJS Missing and Murdered Unit, to help Tribes clear these cases on an annual basis.

In addition to local reservation law enforcement efforts, OJS also operates the largest nationwide network of drug enforcement agents dedicated solely to Indian Country. Drug trafficking and drug related crime, including the ongoing opioid and methamphetamine crises, continue to escalate throughout Indian Country. Tribal officials have consistently called for action toward addressing an increasingly common cause of Indian Country crime by strengthening drug enforcement capabilities throughout the Nation. Jurisdictional complexities and resulting challenges to prosecution continue to make Indian communities disproportionately vulnerable to systematic infiltration by drug cartels.

Currently, the OJS Division of Drug Enforcement is comprised of 53 BIA criminal investigator positions and eight K-9 officer positions strategically located throughout the country. Responsibilities of drug enforcement agents include managing investigations and implementing interdiction programs to reduce drug use, distribution, and drug related crime. Agents perform activities that include conducting complex criminal investigations, carrying out surveillance of criminals, infiltrating drug trafficking networks, developing and implementing undercover techniques, executing search warrants, confiscating illegal drug supplies, and collecting and processing evidence. The annual funding and activities associated with drug enforcement, intelligence sharing, school resource officers, and victim witness coordination are reported to the Office of National Drug Control Policy as IA's contribution to combating drug trafficking and crime in Indian Country.

The 2024 request includes resources to support Tribes affected by the 2020 Supreme Court decision in *McGirt v. Oklahoma*. The request maintains the 2023 funding to address Tribal needs related to implementation of public safety changes resulting from the decision. The *McGirt* decision reaffirmed the reservation boundaries of the Muscogee (Creek) Nation and subsequent court actions reaffirmed reservations of the similarly situated "Five Tribes" and other Tribes which collectively span the eastern half of the State of Oklahoma. In doing so, the Court rejected Oklahoma's exercise of criminal jurisdiction over a major crime committed by an Indian within Indian country leading to increased criminal justice systems responsibilities for Federal and Tribal Governments.

The FY 2024 request also supports strengthening law enforcement activities at the national and local levels to address longstanding public safety challenges unique to Indian Country. The OJS will use additional funding to provide additional 'boots on the ground', bringing additional personnel to law enforcement operations where they are needed.

#### Detention/Corrections [FY 2024: \$154,598,000; FTE: 264]:

The safe and secure confinement of offenders sentenced by hundreds of Tribal courts throughout Indian country each year is a fundamental aspect of public safety. The OJS Detention/Corrections program oversees 101 detention programs nationwide, of which 74 are Tribally operated and 27 are operated by BIA as a direct service to Tribes.

The program requires correctional supervisors, officers, cooks, and administrative personnel, along with food service contracts, inmate surveillance and other computer systems, communications equipment and service, bedding, and uniforms. In addition, the program funds four teams of armed transport officers to enable police officers to remain in their respective communities, patrolling, and enforcing the law rather than traveling long distances to transport prisoners.



Officers and others standing together(left), IA Office of Justice Services seal (center), and grey OJS building with US flag in the foreground (right).

IA is responsible for providing Detention/Corrections services or funding to approximately 232 Tribes. Of those, 44 Tribes have compacted or contracted detention center services and BIA directly operates detention centers that serve roughly 21 Tribes. The detention needs of the remaining 167 Tribes are handled via "direct service", whereby IA funds commercial contracts with local county or Tribal facilities to house Tribal inmates. The FY 2024 request includes additional funding to support the operational needs of Indian Country detention and corrections programs. The additional resources will help cover growing personnel, equipment, and technology costs necessary to support safe and secure confinement of offenders.

BIA and the DOJ Bureau of Justice Assistance (BJA) continue to coordinate the planning and renovation of jails in Indian Country. Currently, the organizations conduct quarterly meetings to discuss grant requests received by DOJ. BIA participation in these meetings is critical to ensure that each individual grant request can be evaluated within an accurate regional or nationwide context. The Indian Health Service is another integral Federal partner brought in at the planning stages to ensure effective coordination of services to Indians. Previous Tribal grant recipients are included in the quarterly discussions to update the Federal partners on planning, development, construction, and opening schedules of funded facilities.

The FY 2024 request maintains the FY 2023 increase to support Tribes facing severe resource challenges resulting from the Supreme Court's decision in *McGirt v. Oklahoma*. Specifically, the combined physical jurisdiction of these programs has grown ten-fold from 1.9 million acres to nearly 20.0 million acres as a result of the *McGirt* decision. Among the evolving challenges, are growing costs associated with transporting and housing a rapidly increasing number of Tribal offenders in local county detention facilities.

Juvenile Detention Center education funding supports education activities in BIA detention centers by coordinating with the student's home, the Department of Health and Human Services, and the Office of Tribal Justice Support to allow for the continuous education of the student in the core subjects of math and language arts during the student's absence from school. In FY 2024, IA proposes to transfer this funding to BIA. Funding is currently appropriated to the Bureau of Indian Education, which then transfers the funds to the BIA OJS for allocation to detention centers. By transferring these funds directly

to the Office of Justice Services, it will reduce the time it takes to make these funds available for use at the juvenile detention centers.

# Inspections/Internal Affairs [FY 2024: \$3,897,000; FTE: 19]:

This program conducts operational inspections/audits, physical security audits of Bureau of Indian Education (BIE) schools and IA Federal buildings, and investigations of officer-involved shootings and in-custody deaths that occur in Indian Country. This oversight function emphasizes standardization and professionalism of BIA and Tribal law enforcement, criminal investigations, and corrections programs.

Program staff conduct annual audits on Federal investigative case file reviews, detention program reviews, police program reviews, and law enforcement facility vulnerability assessments. The inspection/audits conducted by an independent staff provide an objective appraisal that illustrates the level to which professional standards are incorporated within each specific program.

Inspection reports identify the compliance of BIA standards applicable to each specific program, review areas of high liability, evaluate practices of well performing operations, and identify areas of deficiency that require improvement. The law enforcement, criminal investigations, and detention audit process also includes a review of equipment checklist (vehicles, firearms, emergency equipment, etc.), evidence room standard compliance, and personnel/administrative requirement review (employee development, performance appraisals, training records, etc.).

# Law Enforcement Special Initiatives [FY 2024 \$25,454,000; FTE: 32]:

This program targets resources for specific initiatives including Missing and Murdered Indigenous Persons, victim and witness services, data collection, and land mobile radio communication. The special initiative line allows OJS to dedicate funding for focused strategic efforts directed to a specific purpose.

Funding supports the Missing and Murdered Unit (MMU) established by Secretary Haaland to pursue justice for Missing and Murdered American Indians and Alaska Natives by identifying gaps in information sharing and data collection. The unit provides leadership and direction for cross-departmental and interagency collaboration involving missing and murdered American Indians and Alaska Natives putting the full weight of the Federal government into investigating these cases and marshalling law enforcement resources across federal agencies.

Missing and Murdered American Indians and Alaska Natives: In coordination and consultation with American Indians and Alaska Natives, this initiative is developing protocols for new and unsolved cases and improving responses to investigative challenges, as well as collecting and managing data across jurisdictions. In a proclamation designating May 5, 2022, as Missing and Murdered Indigenous Persons Awareness Day, President Biden recommitted to working with Tribal nations to address this crisis.

Within BIA, the OJS MMU funds 43 Criminal Investigator positions located throughout Indian Country. These agents represent a second investigative tier developed to ensure that each case is pursued until all solvability factors have been exhausted, or until further evidence is discovered and the case can be solved. Supplementing the MMU's efforts is funding to support five new BIA Regional Evidence Recovery Teams (ERTs), including specialized vehicles, equipment, and supplies. As the ERTs come online, Indian Country investigators will get more rapid access to these crucial crime scene and evidence

resources, rather than waiting for an FBI ERT to travel from several states away to process a crime scene in Indian Country.

Funding to expand the OJS training footprint and bring advanced training programs to Tribes in more parts of the United States also supports the goals of the MMU. The new advanced training focuses on advanced Police, Corrections, and Criminal Investigations training opportunities for Tribes in several IA Regions. The increased training capacity enables advanced courses such as: Missing Person Investigation, Human Trafficking, Evidence Collection and Processing, Forensic Training, Opioid Educational Programs, Drug Identification and Investigations, Lieutenant Command School, Executive Command School, Police Officer In-Service, Correction Officer In-Service and Police Chief In-Service.

In addition, the budget supports the activities of the Not Invisible Act Commission, comprised of Tribal and Federal representatives of the Bureau of Indian Affairs, Department of Justice's (DOJ) Office of Justice Programs, the Office on Violence Against Women, the Office of Community Oriented Policing Services, the Office of Tribal Justice, and the Federal Bureau of Investigation. This joint commission focusing on reducing violent crime against Indians was established in 2021 as part of the Not Invisible Act. The legislation was enacted to coordinate prevention efforts, grants, and programs related to missing and murdered Indigenous peoples.

The budget includes funding to take steps to address the missing and murdered Indigenous persons epidemic in Indian Country. Funding supports the Missing and Murdered Unit (MMU) established by Secretary Haaland to pursue justice for missing or murdered American Indians and Alaska Natives by identifying gaps in information sharing and data collection. The unit provides leadership and direction for cross-departmental and interagency collaboration involving missing and murdered American Indians and Alaska Natives, putting the full weight of the Federal government into investigating these cases and marshalling law enforcement resources across Federal agencies. The MMU works collaboratively with other agencies, such as DOJ's National Missing and Unidentified Persons System, and develops strategic partnerships with additional stakeholders such as the FBI's Behavioral Analysis Units, the FBI Forensic Laboratory, the U.S. Marshals Missing Child Unit, and the National Center for Missing and Exploited Children. The MMU also draws on the experience and expertise of those on the frontlines of this crisis, including Tribal governments, law enforcement agencies, survivors, families of the missing, and all communities throughout Indian country.

Victim/Witness Assistance program: This program provides assistance to victims and witnesses who are involved with criminal prosecutions in Tribal or Federal courts within Indian Country during the investigative stages of violent and/or drug crimes, the ability of witnesses or victims to cooperate with law enforcement is critical to the success of many prosecutions. The program administers and promotes overall victim services by analyzing the needs of victims and the needs of law enforcement agencies, ensuring that victims are afforded their rights under the Crime Victims' Rights Act of 2004 as required for Federal law enforcement agencies. This program funds victim specialists that provide initial response and follow-up services to victims and their families during their involvement with the criminal justice system.

Land Mobile Radio: The land mobile radio communication system is a wireless communication network within Indian Country and is an instrumental component of public safety, education, public works, and

wildfire programs in Tribal communities. This program funds the support, repair, and replacement of radio equipment installed in hundreds of BIA vehicles across the Nation, as well as hundreds of hand-held radio units, all used in primarily remote locations with limited or no cell phone coverage. Support activities occur on a 24-hour/365-day basis to ensure connectivity among dispatch stations and police or correctional officers, as well as other emergency personnel in the field.

Reducing Recidivism Initiative: This initiative includes efforts to reduce prison recidivism at five pilot sites across Indian country. The initiative employs a comprehensive "alternatives to incarceration" strategy that seeks to address underlying causes of repeat offenses, including substance abuse and social service needs, through Tribal and Federal partnerships. The recidivism pilot program was originally established as a short-term endeavor with a measurement period that would end in FY 2017. However, with program objectives that complement those of the BIA Tiwahe Initiative, funding has been extended each year through 2023, and is maintained in the FY 2024 budget.

#### Indian Police Academy [FY 2024: \$5,339,000; FTE: 23]:

The Indian Police Academy (IPA) is located at the Department of Homeland Security Federal Law Enforcement Training Center at Artesia, New Mexico and provides basic police, criminal investigation, telecommunications, and detention training programs at no cost to Tribal or Federal personnel serving the critical public safety needs of Indian Country. The Academy offers a wide range of collaborative training opportunities at the Federal Law Enforcement Training Center (FLETC)- Artesia (NM) and Glynco (GA) Centers for instructor-led and e-FLETC courses and on-site training in specialized courses.



Officers standing together in a ceremony (left), IA Office of Justice Services seal (center), and officers standing at attention outside (right).

As BIA enhances its advanced training center in the northern United States, the IPA continues to offer advanced courses, including child abuse investigation, domestic violence investigation, sex crime investigation, field training officer certification, management/leadership, peer support/critical incident debriefing, community policing, and drug investigation. Other advanced courses include use of force, firearms instruction, archeological resource protection, executive leadership, crime scene processing, interview and interrogation techniques, criminal jurisdiction in Indian Country, advanced detention, and dispatcher training courses for both Tribal and BIA law enforcement officers.

# Tribal Justice Support [FY 2024: \$36,721,000; FTE: 5]:

The Office of Tribal Justice Support (TJS) is a vital contributor to the BIA initiative to target significant and rising criminal justice issues impacting Native American communities, particularly Native women.

The 2013 VAWA reauthorization included special domestic violence criminal jurisdiction provisions affecting Indian populations on reservations which has had a significant impact on Tribal justice systems, which were maintained and expanded in the 2022 VAWA reauthorization. To ensure compliance with provisions contained in VAWA, IA conducts training for direct service program staff in the areas of law enforcement, social services, victim services, and courts, as well as provides additional technical assistance and training to Tribes operating these programs under Pub.L. 93-638 contracts and compacts, and assists Tribes in updating their codes to reflect provisions in the VAWA Reauthorization as they "opt in."



Tribal courtroom with wooden furniture (left), IA Office of Justice Services seal (center) and a wooden gavel set with Native design beside a decorative feather on a blanket (right).

The Office of Tribal Justice Support was established to further the development, operation, and enhancement of Tribal justice systems and BIA Courts of Indian Offenses. The program regularly provides Tribal Courts with technical assistance in the fields of pre-trial, probation, alternative sentencing issues, family matter issues including domestic violence, Indian Child Welfare Act (ICWA), juvenile issues, victim witness issues, probate matters, contract matters, and matters of economic development including contract issues and Uniform Commercial Codes legislated by Tribal governments.

The Office of Justice Services conducts assessments of Tribal justice systems, documenting needs across Indian Country including both in Tribal communities where Tribes have criminal jurisdiction and, in those States where criminal jurisdiction has been remanded to the State by statute. The office uses the Tribal Court Review as the fundamental mechanism to assess Tribal court operations and processes overall, as well as in relation to ICWA and Probate matters.

A portion of program funding is allocated to provide specific training to Tribal court personnel including Tribal court judges, Tribal court prosecutors, Tribal public defenders, and Tribal court management computer systems. The program also provides Tribal court bench books covering both the criminal and civil issues at trial and works specifically with Tribal court judges and Tribal court associations to provide training and technical assistance for court personnel.

The 2024 request for Tribal Justice Support increases funding as part of a coordinated effort proposed by BIA to expand the reach and activities of the Tiwahe Initiative. The Tiwahe budget proposal includes increased funding for Social Services, Indian Child Welfare Act, Housing Program, Economic Development, and Tribal Justice Support with plans to further expand the Tiwahe initiative on a permanent basis. With the additional funding, the Tribal Justice Support program will provide technical assistance and direct funding opportunities to Tribes seeking to develop and operate Healing to Wellness

courts. Healing to Wellness courts serve as effective alternatives to incarceration and provide a culturally appropriate forum to assist clients in addressing underlying behavioral health and substance abuse issues. Broader access to these courts will strengthen current Tribal justice capabilities, practices, and protocols to ensure that child, youth, or adult needs are more commonly identified and documented. As a result, individual Indians will have a greater ability to participate in pre-trial to re-entry, case-managed services that are culturally and traditionally guided.

# Law Enforcement Program Management [FY 2024: \$8,883,000; FTE: 33]:

BIA is the Federal entity most directly responsible for maintaining law and order throughout Indian Country. This funding supports the Office of Justice Services' national leadership team and a number of administrative or support services to manage the activity effectively for Tribes. The team collaborates with other Federal partners, and develops and disseminates standards, policies, and procedures for IA implementation of the law enforcement, corrections, emergency management, land mobile radio, Tribal court, and justice training programs.



Design with US map in background and outline of clasped hands in a handshake pattern (left), IA Office of Justice Services seal (center), and seals of the US Attorney's Office, Federal Bureau of Investigation, Substance Abuse and Mental Health Services Administration, and Indian Health Service (right).

Recruiting and retention of OJS personnel continues to be an on-going priority that is also funded from Program Management. The resources are used to support a team of human resources personnel dedicated to OJS recruitment efforts to ensure critical law enforcement and detention vacancies are filled. This funding also supports physical battery and psychological testing to ensure that recruits are able to achieve minimum hiring and Indian Police Academy requirements to reduce the number of dismissed applicants. Program management also funds the IA's emergency management coordination function. The Emergency Management Division coordinates assessments and identifies requirements on a nationwide basis to ensure adequate systems and procedures are in place to support IA's mission critical functions and facilities. These activities also ensure protection of the public, employees, information technologies, and vital records in case of emergency.

The FY 2024 budget proposes a \$1.0 million increase to address deficiencies in the Indian Affairs emergency management function that became increasingly evident throughout the COVID pandemic. The additional funding would add Regional Emergency Managers who serve as the subject matter experts responsible for field activities. This increase would also hire Crisis Communications-Public Information Officers (PIO) to establish an emergency management crisis communications capacity within BIA.

In addition, IA is requesting that the Emergency Management Division be moved from the Office of Justice Services to the Office of the Director, BIA. This new organizational structure promotes

coordination within Indian Affairs and supports effective emergency response. Funding for the program will remain in the Public Safety and Justice budget activity.

# Facilities Operations & Maintenance [FY 2024: \$21,908,000; FTE: 38]:

Public safety facility operations funds are used to operate facilities that run law enforcement and detention programs. These operational costs include janitorial services, utilities, refuse disposal, fire protection, maintenance of vehicles, communications, pest control, personnel services, equipment, materials and supplies, travel, training, and products required to keep these services operational. The program funds are also used for costs necessary to comply with Occupational Safety and Health Act standards.

Public safety facility maintenance funds are used to conduct preventive, routine, scheduled and unscheduled maintenance on equipment, utility systems, ground structures, and buildings that house law enforcement and detention programs. In addition to the buildings themselves, the most common uses of this funding include maintenance on:

- Equipment such as heating, ventilation and air conditioning systems, boilers and other pressure vessels, furnaces, fire alarms and sprinklers, radio repeaters, and security systems.
- Utility systems such as potable water wells, water treatment plans, and water storage tanks.
- Horizontal infrastructures including sidewalks, driveways, parking lots, and landscaping.

In FY 2024, Indian Affairs will maintain Facilities Operations & Maintenance funding to address new space requirements along with the growing costs of existing facilities that house BIA-funded direct service and Tribal public safety programs.

## **Subactivity - Tribal Courts (TPA) (FY 2024: \$66,966,000; FTE: 15):**

#### Program Overview:

Supporting Tribal justice systems is one of the Administration's commitments to Indian Country and the Tribal Courts (TPA) program directly facilitates that through its activities.

This program currently provides funding to 196 Tribal courts under Pub.L. 93-638 contracts and self-governance compacts. Tribes use this funding for judges, prosecutors, public defenders, court clerks, court administrators, pre-trial and probation officers, juvenile officers, victim witness specialists, and other court support staff and administrative costs that contribute to the operation of Tribal justice systems.

#### Tiwahe Initiative

A portion of funding is targeted to ensure the judicial branch of Tribal justice systems can function effectively to meet family and community needs under the Tiwahe initiative. The most common uses of this funding include:

- Child Case Presenters, a dedicated position representing the Tribe and presenting all social service issues to the court.
- Guardians Ad-Litem, a position dedicated to the best interest of the child.
- Civil Defenders, a position dedicated to representing the parents.

• Child Protective Services (CPS) code development and CPS procedural manuals specifically for the court.


Tribal court facilities operation and maintenance needs are budgeted for FY 2024 in a manner similar to law enforcement offices, detention centers, and other facilities. This facility funding component enables preventive, routine, scheduled, and unscheduled maintenance for BIA-funded Tribal courts as well as janitorial services, utilities costs, refuse disposal, fire protection, pest control, equipment, materials and supplies, and products required to keep these services operational. These costs are necessary in order to comply with Occupational Safety and Health Act standards and ensure safe and functional court facilities in Indian Country.

In FY 2024, Tribal judicial systems will address everything from violent crimes and drug use to domestic and family issues, and an array of civil claims. Courts throughout Indian Country will process caseloads and address filings of criminal cases, tort claims, Tribal probate claims, and family law issues including the ICWA. OJS will continue to interact with the 189 Tribally run courts and directly administer all Courts of Indian Offenses to support justice systems for Tribes. In addition, IA will consult with Tribes to develop appropriate criteria to utilize for the management and distribution of court facility operations and maintenance funding.

#### Subactivity - Fire Protection (TPA) (FY 2024: \$1,680,000; FTE: 0):

# Program Overview:

Fire Protection funds over 40 Tribal fire protection programs. The Fire Protection program supports Tribal fire staff, trains volunteer firefighters, repairs existing firefighting equipment, and purchases additional equipment. Funding is also used to purchase smoke detectors, fire extinguishers, and emergency lights to ensure the fire safety of Tribal buildings.



# Community & Economic Development

# COMMUNITY AND ECONOMIC DEVELOPMENT

(Dollars in thousands)

Subactivity Program Element	2022 Enacted	2023 Enacted	2024 Fixed Costs	2024 Internal Transfers	2024 Program Change	2024 Request	Change from 2023 (+/-)
Job Placement & Training							
(TPA)	13,401	13,759	+148	-77	+2,000	15,830	+2,071
FTE	12	12			+2	14	+2
Economic Development (TPA)	5,218	5,855	+87	-3,000	+5,000	7,942	+2,087
FTE							
Economic Development							
Projects				+13,724	+37,000	50,724	+50,724
FTE							
Community Development							
Oversight	10,734	11,558	+83	-10,724	+2,176	3,093	-8,465
Central Oversight	10,734	11,558	+83	-10,724	+2,176	3,093	-8,465
FTE							
Total Requirements	29,353	31,172	+318	-77	+46,176	77,589	+46,417
FTE	12	12	_		+2	14	+2

# **Summary of 2024 Program Changes:**

Request Component	Amount	FTE
Program Changes		
Job Placement and Training (TPA)	+2,000	+2
Economic Development (TPA)	+5,000	
Economic Development Projects	+37,000	
Community Development Oversight	+2,176	
TOTAL, Program Changes	+46,176	

#### **Program Description:**

The Community and Economic Development activity supports the advancement of American Indian and Alaska Native communities by fostering job creation, bolstering reservation economies, and promoting economic growth throughout Indian country. The activity is comprised of the Job Placement and Training (JP&T) program, which includes Community Development; Community Development Oversight; and the Workforce Development program as authorized by the Indian Employment, Training, and Related Services Demonstration Act, Pub.L. 102-477 (477) as amended by the Indian Employment, Training and Related Services Consolidated Act of 2017, Pub.L. 115-93; and Economic Development. In FY 2024, IA proposes to move all grant-based funding into a newly proposed Economic Development Projects budget line to enhance program management and accountability of these funds. This movement of grant-based funding will not have an impact on any individual Tribal base funding.

These programs directly support the Administration's commitment to expand economic community development in Indian Country, including providing Tribal business owners knowledge and resources

needed to address the lack of access to credit and other economic opportunities. Efforts are also accomplished through administering competitive grants to support Native entrepreneurs, broadband deployment, business development feasibility studies, and the documentation and revitalization of Tribal languages that are at risk of disappearing.

# **2024 Activities:**

The 2024 request will:

- Enable Indian Affairs to provide much needed technical assistance to Tribes for all Economic Development grant funded programs, including support for broadband deployment activities by connecting Tribes with relevant inter-agency and non-federal resources and helping Tribes with applications to Economic Development federal assistance and for broadband deployment.
- Provide funds for Indian Affairs to offer grants through the Economic Development program enabling federally recognized Tribes to explore the possibility of developing or extending broadband services in their communities and pursue other business plans stimulating economic growth across Indian Country.
- Support job placement and training resources to equip a significant number of Native Americans with the skills needed for clean energy occupations.
- Support business incubators in Indian Country.
- Support Native Language programs to document and revitalize Tribal languages.
- Fund opportunities that enable Tribes to develop or enhance their business and regulatory environment including energy resource development.
- Support Tribes as the Department of the Interior leads a multi-agency effort to support Tribal Sovereignty through the 477 Program.

#### **Justification of 2024 Program Changes:**

The FY 2024 budget request for the Community & Economic Development program is \$77,589,000 and 14 FTE, a program change of +\$46,176,000 and +2 FTE from the 2023 Enacted amount. This includes internal transfers of \$13,724 to the newly established Economic Development Projects line from the Economic Development (TPA) and Community Development Oversight lines as follows:

Sub Activity Program Element [Non-Add]	2024 Internal Transfers
Economic Development (TPA)	-3,000
[Indian Business Incubator Program (IBIP)]	[-3,000]
Economic Development Projects	+13,724
[Indian Business Incubator Program (IBIP)]	[+3,000]
[Language Immersion Program]	[+6,500]
[Native Act / PL 114-221]	[+4,224]
Community Development Oversight	-10,724
Central Oversight	-10,724
[Native Act / PL 114-221]	[-4,224]
[Language Immersion Grants]	[-6,500]

#### **Job Placement & Training (TPA) (+\$2,000,000; FTE: +2):**

The \$2 million program increase in Job Placement & Training is a part of the Administration's investment in Tribal clean energy development. To propel the success of the endeavor, this training initiative would equip a significant number of American Indians and Alaska Natives with the skills needed specifically for clean energy occupations, including project management and finance. The funding will establish Tribal clean energy career and job leadership and training programs on several reservations that support Tribal communities in mitigating the effects of climate change.

## Economic Development (TPA) (+\$5,000,000):

Indian Business Incubator Program Internal Transfer [Internal Transfer: -\$3,000,000] – This change is an internal transfer only. In FY 2024, IA proposes to move all grant-based funding out of this TPA budget line and into a newly proposed Economic Development Projects budget line to enhance program management and accountability of these funds.

Tribal Economic Development [+\$5,000,000] - The 2024 budget will provide \$5 million to establish a Tribal Economic Development component within the highly successful Tiwahe Initiative to further development and deployment of multi-disciplinary socioeconomic solutions. Funding will support Tribes in developing and operating comprehensive, integrated economic and community development programs. Federally recognized Tribes are diverse in their geographic and cultural representation, often making restrictive and limited Indian Affairs funding opportunities for economic and community development too burdensome, too costly, and less efficient. Diverse needs from tourism to farming/ranching, to advancing Tribal timber industries (e.g., sawmills), to fish hatcheries require funding opportunities that empower Tribal governments to develop unique economic development solutions specifically tailored to their community. This new Tiwahe Economic Development program will complement the Tiwahe Job Placement and Training program, as well as Tiwahe Initiative programs in human services and public safety and justice.

The Tiwahe Initiative provides flexible programming to meet diverse Tribal needs. The program's success is built upon three principles: 1) support Tribally led and culturally based solutions, 2) targeted funding and technical assistance, and 3) removing unnecessary bureaucratic barriers. Establishment of an

Economic Development component of the Tiwahe Initiative would further these tested and proven techniques of Tribal empowerment and provide local resources to grow economies in ways uniquely suited to each Tribe's social, geographic, and economic conditions.

#### **Economic Development Projects (+37,000,000):**

Economic Development Projects Internal Transfer [Internal Transfer: +\$13,724,000] – This change is an internal transfer. In FY 2024, IA proposes to move all project-based funding into a newly proposed Economic Development Projects budget line to enhance program management and accountability of these funds. The Economic Development Projects subactivity consolidates Office of Indian Economic Development (OIED) grant programs into one budget subactivity.

Indian Business Incubators Program (IBIP) [+\$500,000] – A \$500,000 increase is requested for the Native Business Incubator grant program pursuant to the Native American Business Incubators Program Act. The Native American Business Incubators program awards grants to Tribes, Tribal organizations, Tribal colleges and universities, and existing community-based organizations to work with Indian enterprises and entrepreneurs on the development of socially responsible business enterprises.

Economic Development Grant Program, Native American Business Development Institute [+\$4,000,000] – A \$4 million increase is requested to fund additional awards to Tribes and Tribal entities under the Economic Development Grant Program (NABDI). The Economic Development Grant Program includes competitive grants for Tribes and Tribal entities, which promote Tribal tourism, economic development, and infrastructure through feasibility studies, business plans, financing acquisition, business startup, and other tools that evaluate viable economic opportunities, including broadband improvement opportunities.

Tribal Broadband Grants [+\$5,000,000] – An additional \$5 million in funding is requested for Tribal Broadband Grants that would allow Tribes to focus on early-stage planning activities, such as feasibility studies, startup, and program management that are necessary for Tribes to be prepared for development with the USDA's Rural Utilities Service (RUS) and the FCC's Universal Service Fund (USF) programs, or through other partnerships. Each grant could award up to \$175,000 funding approximately 28 additional grants. The initial year of the grant program, FY 2020 had 55 applicants. With the increase of funding made available for rapid expansion of networks, the Office of Economic Development (OIED) anticipates an increase in demand for feasibility studies to support the ongoing development of these networks. Funding would cover both broadband grants and technical assistance such as training and business plan development. The funding impacts Tribes' equity in and access to Federal broadband programs with non-DOI agencies by increasing the assistance provided to Tribes to meet the requirements of these programs.

Native Language Revitalization [+\$27,500,000] – An increase of \$27.5 million is requested to support Native language revitalization. The Native American Languages Act of 1990 gave historical importance by rejecting past policies of eradicating Indian language and declaring as policy that American Indians were entitled to use their own languages. The fundamental basis of the policy's declaration was that the United States "declares to preserve, protect and promote the rights and freedom of Native Americans to use practice and develop Native American Languages." This funding will allow Indian Affairs to take a strong step towards promoting this law. It will provide much needed funding to support non-BIE Tribal language immersion schools and programs. Further, this funding increase will support one of the recommendations of the May 2022 Federal Indian Boarding School Initiative Investigative Report.

Funding will support grants and technical assistance. Of this amount, \$1 million in funding will be used for administrative staffing and technical assistance needs to support an expanded program. OIED received over 60 language revitalization proposals in FY 2020 amounting to more than \$9.5 million in requests. OIED will also institute a three-year grant which will enable recipients to pursue meaningful multi-year projects. This increased Native language funding will significantly impact Native language revitalization, including immersion programs, across Indian Country while supporting Executive Order 14049, "White House Initiative on Advancing Educational Equity, Excellence, and Economic Opportunity for Native Americans and Strengthening Tribal Colleges and Universities" and the Memorandum of Agreement on Native Languages, of which DOI is a lead agency.

#### Community Development Oversight (+\$2,176,000; FTE: +0):

Economic Development Projects Internal Transfer [Internal Transfer: -\$10,724,000] – This change is an internal transfer only. IA proposes to move all grants and project-based funding out of this budget line and into a newly proposed Economic Development Projects budget line. This will enhance program management and accountability of the Community Development Oversight funds. The Oversight budget line will provide funding for staff salaries and other administrative support.

Community Development Oversight [+\$2,176,000] – This increase will support implementation of broadband deployment support activities, the administration of the Native American Business Incubators program, implementation of the Native American Business Incubator Program Act, and oversight of other grant programs. Community Development Oversight staff provide management and oversight for all of the DOI's Indian economic development programs. With the growth of grant program funding in recent fiscal years, additional staff are needed to administer these programs, and designated funding for these staff members helps the programs to function in an efficient way to meet the purpose of the funding. This funding will also facilitate the growth of Indian businesses on or near reservations and Tribal communities.

#### **Community and Economic Development Overview:**

Subactivity - Job Placement and Training (TPA) (FY 2024: \$15,830,000; FTE: 14):

#### Program Overview:

Participating Tribes are encouraged to provide services directly to their members by either entering into a Pub.L. 93-638 contract with the BIA or a compact with the Office of Self-Governance. Tribes may also consolidate Job Placement and Training (JP&T) funds in accordance with the provisions of the Indian Employment, Training, and Related Services Demonstration Act of 1992, Pub.L. 102-477 (October 23, 1992) as amended by the Omnibus Indian Advancement Act Bill of 2000, Pub. L. 106-568 (December 27, 2000), § 1103, and the Indian Employment, Training, and Related Services Consolidation Act of 2017, Pub. L. 115-93 (December 18, 2017).

The Job Placement and Training program is designed to assist individuals in securing jobs at livable wages, thereby reducing their dependence on federally subsidized programs such as childcare assistance, food stamps, and welfare. The JP&T funding aims to assist eligible applicants in obtaining job skills and in finding and retaining a job, thereby leading to self-sufficiency. The funding provides for vocational training and employment assistance to individuals to improve job skills and provide increased employment. This includes client assessments, career counseling, planning, costs for travel, training stipends, and unsubsidized job placements.

Pub.L. 102-477 as amended, is a self-determination statute that allows Tribes greater control over the delivery of workforce development services. These laws permit federally recognized Tribes to consolidate into a single funding stream through DOI employment-and-training-related grant funds from multiple Federal programs within the BIA and BIE, the Department of Labor, Department of Education, Department of Health and Human Services, Department of Agriculture, Department of Commerce, Department of Energy, Department of Homeland Security, Department of Housing & Urban Development, Department of Transportation, Department of Veterans Affairs, and Department of Justice. The "477 program" allows participating Tribes to save administrative time and expense by consolidating funding streams and reporting requirements, thus affording more support for job placements and case management activities. The grant money that BIA contributes to the 477 program includes Job Placement & Training (TPA) funding. In 2022, a Memorandum of Agreement (MOA) was revised and signed by all 12 Federal Partners. This has increased the number of Federally Recognized Tribes interested in 477 program participation. To date, there are seventy-six (76) 477 Plans approved that represent 296 Federally Recognized Tribes and there are 507 individual Federal Programs from five (5) of 12 participating Federal Agencies integrated. In FY 2022, the Division of Workforce Development facilitated the transfer of \$272.8 million of funding to 477 program Tribes.

Tiwahe Initiative, Job Placement and Training – The Job Placement & Training (JP&T) will continue to award \$1.6 million to the existing Tiwahe sites: Association of Village Council Presidents, the Fort Belknap Indian Community of the Fort Belknap Reservation of Montana (Fort Belknap Indian Community), the Pascua Yaqui Tribe of Arizona (Pascua Yaqui Tribe), the Red Lake Band of Chippewa Indians, Minnesota (Red Lake Nation), the Spirit Lake Tribe, North Dakota (Spirit Lake Tribe), and the Ute Mountain Ute Tribe. This will enhance the job training programs related to the Tiwahe Initiative. The funding allows the Tiwahe Tribes to assist their Tribal members in achieving self-sufficiency and securing permanent employment. The Tiwahe JP&T funding will support Tribe's coordinated efforts with existing social services and Tribal courts programs to address employment and training needs in accordance with each Tribe's Tiwahe plan.

#### Subactivity - Economic Development (TPA) (FY 2024: \$7,942,000; FTE: 0):

#### Program Overview:

The Economic Development (TPA) subactivity consists of Tribal base economic development funding. The funding assists Tribes in developing programs to build business and commercial capacity for individual Tribal members, as well as opportunities to enhance reservation economies. This funding also facilitates technical assistance for Tribes and individual Indians on accessing Federal and non-Federal resources that support entrepreneurship, capacity-building, access to capital, and business development.

Tiwahe Initiative, Tribal Economic Development – The program is requesting funding in FY 2024 to establish a Tribal Economic Development component within the highly successful Tiwahe Initiative to further development and deployment of multi-disciplinary socioeconomic solutions. Funding will support Tribes in developing and operating comprehensive, integrated economic and community development programs. Federally recognized Tribes are diverse in their geographic and cultural representation, often making restrictive and limited Indian Affairs funding opportunities for economic and community development too burdensome, too costly, and less efficient. Diverse needs from tourism to farming/ranching, to advancing Tribal timber industries (e.g., sawmills), to fish hatcheries require funding

opportunities that empower Tribal governments to develop unique economic development solutions specifically tailored to their community. The Tiwahe Initiative provides flexible programming to meet diverse Tribal needs. The program's success is built upon three principles: 1) support Tribally led and culturally based solutions, 2) targeted funding and technical assistance, and 3) removing unnecessary bureaucratic barriers.

#### Subactivity – Economic Development Projects (FY 2024: \$50,724,000; FTE: 0):

#### **Program Overview:**

IA is requesting a new Economic Development Projects budget subactivity to clearly identify funding for economic development grants from Economic Development TPA funding and Community Development Oversight funding. The Economic Development Projects subactivity consolidates all Office of Indian Economic Development (OIED) grant programs into one subactivity. The funding assists Tribes in developing programs to build business and commercial capacity for individual Tribal members, as well as opportunities to enhance reservation economies.

This funding enables Indian Affairs to provide expert technical assistance to Tribes for economic deployment focusing on:

- leveraging the range of Federal and non-Federal resources/programs to help fund all aspects of economic and business development, such as feasibility studies and business plans, infrastructure funding, business resources and guidance;
- working with Tribes to develop a strategic approach to economic deployment in their communities;
- coordinating with Federal partners on how to coordinate the delivery and accessibility of resources for Tribal economic development; and
- enhancing Native Language revitalization.

Indian Business Incubators Program (IBIP) – This program supports the Native American Business Incubators Program Act, which was signed into law on October 20, 2020. The program provides competitive grants to eligible applicants to establish and operate business incubators that serve Tribal communities. The Native American Business Incubators program awards grants to Tribes, Tribal organizations, Tribal colleges and universities, and existing incubators to work with Indian entrepreneurs on the development of sustainable businesses that support Tribal communities in mitigating the effects of climate change.

Economic Development Grant Program, Native American Business Development Institute – The Economic Development Grant Program includes competitive grants for Tribes and Tribal entities, which promote Tribal tourism, economic development, and infrastructure through feasibility studies, business plans, financing acquisition, business startup, and other tools that evaluate viable economic opportunities, including broadband improvement opportunities.

Tribal Broadband Grants – Tribal Broadband Grants allow Tribes to focus on early-stage planning activities, such as feasibility studies, startup, and program management that are necessary for Tribes to be prepared for development with the USDA's Rural Utilities Service (RUS) and the FCC's Universal Service Fund (USF) programs, or through other partnerships. Funding would cover both broadband grants and technical assistance such as training and business plan development.

Native Language Revitalization - The Native American Languages Act of 1990 gave historical importance by rejecting past policies of eradicating Indian language and declaring as policy that American Indians were entitled to use their own languages. The fundamental basis of the policy's declaration was that the United States "declares to preserve, protect and promote the rights and freedom of Native Americans to use, practice and develop Native American Languages." This funding allows Indian Affairs to take a strong step towards promoting this law. It provides much needed funding to support non-BIE Tribal language immersion schools and programs. Funding supports grants and technical assistance. Funding also supports administrative staffing and technical assistance needs.

Native Act / PL 114-221 – Funding supports the continued implementation of the Native American Tourism and Visitor Improvement (NATIVE) Act by focusing on strategic planning and capacity-building for Tribes. Funding allows for a limited number of grants for feasibility studies for tourism projects, including a grant for eligible Native Hawaiian Organizations. The program also provides support for the ongoing recovery of the Tribal tourism industry from the COVID-19 pandemic. Tourism has been one of the most significantly impacted industries during the pandemic. As a result, Tribal communities across Indian Country have experienced more severe economic downturn requiring sustained, comprehensive recovery efforts. In support of President Biden's Economic recovery plan, Indian Affairs, through the Office of Indian Economic Development, will increase technical assistance and funding aimed at stimulating tourism development and recovery for Tribes, Tribal organizations, and Native Hawaiian Organizations. These efforts will be accomplished through cross-agency collaboration, promoting Tribal tourism development and enhancing technical assistance. These economic development recovery strategies provide an intentional and sustainable Tribal tourism approach generating impactful Tribal community success through increased grant funding opportunities and more readily accessible Tribal tourism expertise and support.

#### Subactivity - Community Development Oversight (FY 2024: \$3,093,000; FTE: 0):

#### Program Overview:

The Office of Indian Economic Development (OIED) Central Office staff provide management and oversight for all of the DOI's Indian economic development programs, including the commercial code adoption and implementation program; Indian economic development feasibility study grants; the National Tribal Broadband Grant (NTBG) program; Business Incubators grants, the Tiwahe program, economic development activities, oversight of the NATIVE Act tourism efforts and training, and oversight of the Native language revitalization programs. OIED also coordinates intergovernmental collaboration with respect to each of these sub-activities. It is responsible for the day-to-day management of its wide range of projects, creation of new initiatives and monitoring methods, addressing economic development issues as they arise, conducting internal control reviews, and other operational matters.

# Executive Direction & Administrative Services

# **EXECUTIVE DIRECTION AND ADMINISTRATIVE SERVICES**

(Dollars in thousands)

Subactivity Program Element	2022 Enacted	2023 Enacted	2024 Fixed Costs	2024 Internal Transfers	2024 Program Change	2024 Request	Change from 2023 (+/-)
Assistant Secretary Support	19,409	19,409	+417		+3,387	23,213	+3,804
FTE							
Office of Subsistence Management			+294	+10,789	+2,500	13,583	+13,583
FTE				+36		36	+36
Executive Direction	21,166	22,002	+774	+18	+3,150	25,944	+3,942
Executive Direction (TPA)	15,967	16,685	+614	-82	+1,200	18,417	+1,732
FTE	81	81			+12	93	+12
Executive Direction (Central)	1,885	1,918	+54		+1,950	3,922	+2,004
FTE	7	7			+6	13	+6
Executive Direction (Regional)	3,314	3,399	+106	+100		3,605	+206
FTE	14	14				14	
Administrative Services	52,840	53,207	+2,132	-2	+9,488	64,825	+11,618
Administrative Services (TPA)	13,571	13,864	+693	-2		14,555	+691
FTE	91	91				91	
Administrative Services (Central)	24,553	24,627	+758		+8,995	34,380	+9,753
FTE	40	40				40	
Administrative Services (Regional)	14,716	14,716	+681		+493	15,890	+1,174
FTE	76	76				76	
Safety & Risk Management	3,124	3,204	+113			3,317	+113
Central Safety & Risk Management	785	801	+15			816	+15
FTE	2	2				2	
Regional Safety Management	2,339	2,403	+98			2,501	+98
FTE	13	13				13	
Information Resources Technology	51,947	52,337	+739		+745	53,821	+1,484
FTE	61	61				61	
Human Capital Management	26,158	25,187	-440		+1,000	25,747	+560
Human Resources	10,835	10,995	+598		+1,000	12,593	+1,598
FTE	74	74				74	
Labor-Related Payments	15,323	14,192	-1,038			13,154	-1,038
FTE							
Facilities Management	18,877	19,379	+659			20,038	+659
Regional Facilities Management	4,431	4,559	+181			4,740	+181
FTE	24	24				24	
Operations & Maintenance	14,446	14,820	+478			15,298	+478
FTE	63	63				63	

Subactivity Program Element	2022 Enacted	2023 Enacted	2024 Fixed Costs	2024 Internal Transfers	2024 Program Change	2024 Request	Change from 2023 (+/-)
Intra-Governmental Payments	24,211	23,577	+1,839			25,416	+1,839
FT	Ξ						
Rentals [GSA/Direct]	52,868	45,464	+9			45,473	+9
FT	Ξ						
<b>Total Requirements</b>	270,600	263,766	+6,536	+10,805	+20,270	301,377	+37,611
FTI	546	546		+36	+18	600	+54

# **Summary of 2024 Program Changes**

Request Component	Amount	FTE
Program Changes		
Assistant Secretary Support	+3,387	
Office of Subsistence Management	+2,500	
Executive Direction	+3,150	+18
• Executive Direction (TPA)	+1,200	+12
Executive Direction (Central)	+1,950	+6
Administrative Services	+9,488	
Administrative Services (Central)	+8,995	
Administrative Services (Regional)	+493	
Information Resources Technology	+745	
Information Resources Technology	+745	
Human Capital Management	+1,000	
Human Resources	+1,000	
TOTAL, Program Changes	+20,270	+18

# **Program Description:**

This activity funds Indian Affairs support programs including Executive Direction, Subsistence Management, Administrative Services, Safety and Risk Management, Information Technology, Human Resources, Facilities Management, the DOI Working Capital Fund, and Rentals. These activities support all Indian Affairs bureaus and offices.

#### **2024 Activities:**

The 2024 request supports:

- Executive Direction, which provides executive leadership and policy direction for Indian Affairs.
- Operation of the Office of Subsistence Management.
- Administrative Services such as budget and performance management, accounting management, acquisition and procurement management, property management, safety management, and internal evaluation and assessment.
- Continued implementation of the Indian Boarding School Initiative. The primary goal will be to continue identifying boarding school facilities and sites, the location of known and possible

- student burial sites located at or near school facilities, and the identities and Tribal affiliations of children interred at such locations.
- Safety and Risk Management program to ensure safety at Indian Affairs (IA) and Tribally owned facilities serving IA-funded programs.
- Information Technology program to support the operation, maintenance, and cybersecurity of core systems and services for a diverse set of mission needs, including business services, social services, transportation, irrigation, power, trust, forestry, justice services, detention centers, and wildland firefighters.
- Human Capital Management to provide human resources support, workers' compensation payments, and unemployment compensation.
- Facilities Management for operations and maintenance of IA facilities across the Nation consisting of 1,437 administrative-type buildings, including offices, fire stations, garages, warehouses, communication repeaters, and utility plants with approximately 4.5 million square feet at 160 locations.
- Intra-Governmental Payments for services provided or administered by the Department of the Interior.
- Rental program which supports office space for IA Central, Regional, and Agency offices and special purpose spaces.

# **Justification of 2024 Program Changes:**

The 2024 budget request for the Executive Direction and Administrative Services activity is \$301,377,000 and 600 FTE, a program change of +\$20,270,000 and +18 FTE from the 2023 enacted amount.

Honoring our government-to-government relationship with Tribes and upholding our trust and treaty responsibilities are paramount to our mission. The increases requested for Assistant Secretary Support, Administrative Services (Central), Executive Direction, and Information Resources Technology are paramount to providing the best level of service to Tribes and providing the proper tools to safeguard their data and funding information. These programs play a major role in supporting the Administration's commitment to Indian Country as well its commitment to equity and diversity.

# Assistant Secretary Support (+\$3,387,000):

The Assistant Secretary – Indian Affairs and the immediate staff count are included in the Office of the Secretary's budget request; therefore, these FTEs are not reflected in IA's budget submission.

Office of Strategic Partnerships (+\$500,000) - The Biden-Harris Administration is deeply committed to honoring its trust and treaty responsibilities to federally recognized Tribes. A key takeaway from the White House Tribal Nations Summit held in November of 2022, is the establishment of an Office of Strategic Partnerships that will provide an opportunity to build partnerships, leverage resources, and promote innovative solutions for Indian country. This new office will also work to bring awareness of the needs and unique status of Indian Tribes. The office will work in close coordination with White House Council on Native American Affairs to serve Tribes and Tribal organizations to develop and build long-term sustainable public-private partnerships and further conservation, education, and economic

development in Indian country. The new office will develop public private partnerships to leverage Indian Affairs resources with external resources to increase funding and program capacity delivery for Indian Country. An example of the work of the office intends to advance is the partnership initiated with the Trust for Public Land who will fund nine new schoolyards in Tribal communities to create multipurposed outdoor spaces that infuse physical activity, education, Native languages, and cultural heritage.

White House Council on Native American Affairs (+\$850,000) – Requested funds support additional analytical and administrative staff to increase the capacity of the Council and its work to ensure that Tribal consultation, grounded in the special nation-to-nation relationship between the U.S. government and Tribes, continues to guide Federal decision making across government in addressing the needs of Native peoples. The Council continues to play a critical role in convening Federal agencies to coordinate implementation of Federal Programs and streamline communications with Tribes to ensure an effective Nation-to-Nation relationship. This role has been especially critical with surge efforts associated with implementation of the Bipartisan Infrastructure Law and Inflation Reduction Act. The Council holds government-wide consultations with Tribes on these critical investments, as well as coordinates implementation of Federal initiatives and programs across Federal agencies to ensure efficiency of these programs, effective utilization by Tribal governments, and that various programs are complementary rather than duplicative in their support for Tribal communities. The increasing reliance of Federal agencies on the work of the Council requires additional funding to fulfill their mission.

Justice40 Initiative (+\$225,000) - The 2024 budget includes \$225,000 for BIA for dedicated staff resources to provide programmatic expertise, coordination, and outreach support to implement the Justice40 Initiative to increase environmental justice in Federal programs. Interior bureaus and offices are an important component of the Administration's objective for 40 percent of overall benefits of certain Federal investments to be directed to disadvantaged communities.

Assistant Secretary Administrative Support - (+\$1,812,000) - Requested funds support additional administrative staff and operations for the following programs within Assistant Secretary Support:

Office of the Deputy Assistant Secretary - Management - Requested funds support policy positions to monitor, track, analyze, and respond to inquiries regarding new funding, supplemental funds, and management of policies to improve program delivery across all Indian Affairs bureaus and offices. This analytic and tracking capability will greatly improve reporting/accountability and response times to Tribes and Stakeholders.

Office of Indian Gaming – Requested funds support additional staff to meet the increased volume, complexity, and litigation surrounding the Office of Indian Gaming's work. This will ensure sufficient staff to handle recent and complex issues related to iGaming, eSports, and sports betting, and increased judicial and congressional scrutiny on Departmental actions related to Indian gaming.

Office Regulatory Affairs and Collaborative Action (RACA) – Requested funds ensure minimum staffing for regulatory development and management, Paperwork Reduction Act compliance and forms management, Federal Register processing, international affairs management, and

consultation assistance, and sufficient funds to cover Federal Register and other costs. RACA plays an especially critical role in supporting the growth of consultation activities within Indian Affairs, and across Interior as well as other Federal agencies.

Office of Federal Acknowledgement – Requested funds support additional staff to ensure the organization is more agile and responsive to changing needs and staffed appropriately to address Federal Acknowledgement actions in a timely fashion.

Office of Self-Governance – Requested funds provide for increased funding for the Self Governance Education and Communication Consortium (SGCE), increased maintenance fees for the Self Governance Database (SGDB) as it updates to meet OIG recommendations, and additional staff to manage 105(*l*) leases for Self-Governance Tribes and provide training for current and prospective Self-Governance Tribes and Federal agencies.

Freedom of Information Act (FOIA) – Requested funds support systems and other support needed to ensure timely and substantive responses to FOIA requests.

## Office of Subsistence Management (+2,500,000) [Internal Transfer: +\$10,789,000; FTE: 36]:

The 2024 request includes an internal transfer and targeted program funding increase to strengthen and improve subsistence management activities. Subsistence practices are vital to the life ways of Alaska Native communities and people, as well as Tribal communities across the Nation. For example, Alaska Native people depend heavily on subsistence practices for their nutritional, social, economic, and traditional cultural needs. In January 2022, the Department, in partnership with the U.S. Department of Agriculture (USDA) and with the participation of the National Oceanic and Atmospheric Administration (NOAA), hosted three Tribal consultation sessions and one information listening session on how the Department and USDA can improve the Federal Subsistence Management Program to better meet Alaska Native subsistence needs. Comments from these sessions pointed to the adverse impacts the changing climate is having on Alaska Native subsistence practices and Alaska Native communities and the need to expand Tribal co-management partnerships and the incorporation of Indigenous Knowledge into subsistence management.

Office of Subsistence Management [Internal Transfer: +\$10,789,000; FTE: 36] - The budget proposes to transfer management of the Office of Subsistence Management (OSM) from the U.S. Fish and Wildlife Service to the Assistant Secretary for Indian Affairs in response to feedback received through a series of Departmental Tribal consultations and listening sessions focused on the Federal subsistence management program. Since 1999, the OSM has implemented an annual regulatory program and a fishery monitoring program, supported 10 regional advisory councils, and has provided administrative and technical support to five Federal agencies and the Federal Subsistence Board. The subsistence management program has operated and will continue to operate with strong stakeholder participation by Tribes, rural residents, and the State of Alaska.

Fisheries Resource Monitoring Program (+\$1,500,000) - The Fisheries Resource Management Program (FMRP) provides funding to State, Federal, and Tribal organizations to provide information needed for Federal subsistence fisheries management, including information on fish stock status, subsistence harvest

and use patterns, and collection/analysis of traditional knowledge. Additional funding will allow the FRMP to actively work with 7 active partner agreements.

Wildlife Resource Monitoring Program (+\$1,000,000) - The 2024 request supports the creation of a new Wildlife Resource Monitoring program, similar to the FRMP, to acquire information needed for Federal subsistence wildlife management. The funding supports wildlife surveys and monitoring, information about subsistence harvest and use patterns, and acquisition and use of Tribal Ecological Knowledge (TEK) and Indigenous Knowledge.

#### **Executive Direction (+\$3,150,000; FTE +18):**

# **Executive Direction (TPA) (+\$1,200,000; FTE +12):**

The BIA's Regional Directors Offices (RDO) and their immediate support staff are located in 12 Regional Offices throughout the United States. The RDO functions primarily on behalf of the Secretary of the Interior, AS-IA, the Director, and BIA on a daily basis by maintaining the government-to-government relationship with Tribes and upholding the Federal government's unique trust responsibilities by fostering the government-to-government relationships between the Federal government and federally recognized Tribes, and by providing services to individual American Indians, and Alaskan Natives. The requested amount would fund key administrative support positions within RDOs and agencies.

#### Executive Direction (Central) (+\$1,950,000; FTE +6):

BIA Chief Data Officer (\$350,000; FTE +0) - There is a significant amount of responsibility for an agency in determining what kinds of information will be collected, retained, published, used and for what purposes. The proposed increase allows for the establishment of a BIA Chief Data Officer (CDO) and support staff that is responsible for BIA-wide governance and utilization of information as an asset. The CDO role is to ensure data quality and transparency for regulatory and risk management as well as analytic reporting. In addition, the CDO plays a major role in the data security process of protecting data from unauthorized access and data corruption throughout its lifecycle. This funding will be used to support existing FTE.

Diversity (+\$400,000; FTE +2) - The proposed increase directly supports the agency's Department-wide Diversity, Equity, Inclusion, and Accessibility budget initiative to address identified high-priority needs in support of Executive Order (E.O.) 13985, "Advancing Racial Equity and Support for Underserved Communities Through the Federal Government," and E.O. 13988, "Preventing and Combating Discrimination on the Basis of Gender Identity and Sexual Orientation." The proposal would provide an additional 2 FTE to assist in promoting a work environment that is free from all forms of discrimination and harassment; investigating and working to resolve complaints of alleged discrimination or harassment when necessary; and develop solutions and best practices to address and improve policies, practices, and challenges.

Program Integration Office (+\$1,200,000; FTE +4) - Additional funding will allow BIA to create a BIA Program Integration Office for Policy, Budget, and Administrative Oversight. This office will be comprised of experts in policy making, budget formulation and execution, and program management. The goal of the office is to coordinate tasks related to policy and budget across the BIA divisions and ensure responses to these tasks are unified and aligned to BIA's organizational goals. This office will not

duplicate existing offices and roles, rather, it will streamline coordination across existing programs. In addition, this office will develop and track BIA's strategic plan, evaluate resources, standardize processes, and provide administrative oversight.

# Administrative Services (+\$9,488,000):

#### Administrative Services (Central) (+\$8,995,000):

This funding will support the Administration's commitments to Indian Country by providing funding for staff to support the Section 105(*l*) leases program and the IA budget office. The following increases are necessary to ensure Tribes are provided the best support for services related to funding requests, fund distributions, and data collection to ensure timely and secure management of their resources:

These positions are within the Assistant Secretary – Indian Affairs staff and are included in the Office of the Secretary's budget request; therefore, these FTEs are not reflected in IA's budget submission.

105(l) Staff - Section 105(l) of the Indian Self-Determination and Education Assistance Act (ISDEAA) requires that upon the request of a Tribe or Tribal organization, the Secretary shall enter into a lease with the Tribe or Tribal organization for a facility used by the Tribe to carry out a self-determination contract, self-governance funding agreement, or Tribally Controlled Schools Act (25 U.S.C. § 5324(l)(1)) grant. The program has grown quickly from two leases in FY 2019 to over 120 leases in FY 2022. The processing, approval, reporting, and tracking of Tribal leases that are expanding rapidly is currently supported by two FTE and as a collateral duty for existing personnel. Requested funding will support the necessary staff dedicated to the program who can focus solely on payments for section 105(l) lease costs. Having dedicated staff will ensure timely processing and provide a single point of contact for Tribal governments to ensure they receive the best service possible. 105 (l) staff also actively coordinate with staff in the Office of Self Governance and BIE to ensure Tribal requests are processed effectively.

Budget Support Staff - The requested increase will fund additional staff for the Office of Budget and Performance Management. Indian Affairs budget responsibilities have grown significantly over the last few years as a result of new funding and programs within annual appropriations, CARES Act, American Rescue Plan Act, Bipartisan Infrastructure Law, and Inflation Reduction Act. Ensuring funding from all of these sources is allocated and implemented in a timely, accurate and appropriate manner requires additional sustained resources. Staff will be focused on execution, formulation, and performance activities that will improve delivery of services and response times for technical assistance to Tribes and our Federal counterparts that support Indian Country. In response to a Government Accountability Office (GAO) recommendation, Indian Affairs updated its Indian Affairs Manual (IAM) for distribution of resources (26 IAM 3 – Distribution of Resources). The IAM provides guidance on fund distribution processes, including standard timelines for fund processing for direct appropriations to Indian Affairs for BIA, BIE, and Assistant Secretary – Indian Affairs (AS-IA) programs.

#### Administrative Services (Regional) (+\$493,000):

Requested funding will support important investments to Regional administrative services in the key areas of facilities management, property management, and safety management. An increase in operating funding will support improved management of Facilities, Property and Safety Management activities at

the field level. Increased support for facilities management will ensure that projects to address deferred maintenance are addressed in a timelier fashion and accordantly help to reduce deferred maintenance.

## **Information Resources Technology (+\$745,000):**

The requested amount will allow the Office of Information Technology to implement a digital governance framework composed of strategies, policies, and standards to create modern digital services. This will support activities to strengthen and enhance the user experiences with Indian Affairs digital services, such as the Indian Affairs website and other services for external stakeholders and internal customers. The increase also will support the cybersecurity priorities of E.O. 14028, "Improving the Nation's Cybersecurity," including Zero Trust Architecture and IT modernization. This capacity is critical as Indian Affairs continues to increase use of online services to improve delivery of programs to Tribes and lead more government-wide engagements and consultations with Tribes on matters critical to Indian Country.

#### **Human Capital Management (+\$1,000,000):**

#### **Human Resources (+\$1,000,000):**

The requested increase is critical to provide the necessary staffing and support required to recruit, retain, and reward a high-performing and a diverse Federal workforce, including to support the needs of the proposed transfer of the Office of Hearings and Appeals and the Office of Subsistence Management to Indian Affairs. Functions include: hiring, compensation and benefits, employee relations, and personnel security.

This staff count is included in the Office of the Secretary's budget request; therefore, these FTEs are not reflected in IA's budget submission.

#### **Executive Direction and Administrative Services Overview:**

# <u>Subactivity – Assistant Secretary Support (FY 2024: \$23,213,000):</u>

#### Program Overview:

The Assistant Secretary – Indian Affairs and the immediate staff count are included in the Office of the Secretary's budget request; therefore, these FTEs are not reflected in IA's budget submission. The organizations under the Assistant Secretary described below support IA with funding IA provides under a reimbursable agreement with the Office of the Secretary.

The Office of Congressional and Legislative Affairs (OCLA) oversees and coordinates the legislative planning and congressional relations activities for IA. OCLA provides legislative research and assistance to program offices in developing proposed legislation, preparing testimony, and providing legislative histories on various issues. OCLA also works with Congressional committees and responds to requests for information from congressional staff, DOI, other Federal agencies, Tribal leadership, and the public at large on various issues concerning American Indians and Alaska Natives.

The Office of Public Affairs (OPA) liaises with media, Tribes, the public, and other government agencies in need of information about Indian Affairs. OPA creates and disseminates all press releases to news

media outlets, websites, and interested stakeholders. OPA serves as IA Web Content Manager as well as monitoring content uploaded by BIA and BIE content managers. OPA also serves as internal communications coordinator for Indian Affairs and approves broadcast communications.

The Office of Regulatory Affairs and Collaborative Action (RACA) reviews and revises all regulations governing Indian Affairs programs, facilitating the development and implementation of consistent policies and procedures governing the performance of the Assistant Secretary's Indian trust responsibilities. RACA is also responsible for the oversight of regular and meaningful consultation with Tribes on these policies and procedures. Collaboration with Tribal officials in the development of Federal policies that have Tribal implications and on the establishment of criteria for programs that benefit Tribes is essential to strengthening the government-to-government relationship with Tribes. RACA also provides tools necessary to meet the trust management goals identified in statute, manages all Federal Register Notices for the organizations reporting to and for AS-IA, and is responsible for the development and implementation of the Indian Affairs Conflict Resolution program.

The Office of Federal Acknowledgement (OFA) implements Title 25 of the Code of Federal Regulations, Part 83 – Procedures for Federal Acknowledgment of Indian Tribes. On July 1, 2015, DOI issued a final rule regarding Federal acknowledgment which became effective on July 31, 2015. Section 83.7 of these 2015 regulations allows petitioners that have submitted a complete petition but have not yet received a final agency decision to choose whether to proceed under the current 2015 regulations, applying those standards and processes, or the standards and processes of 25 CFR, Part 83 revised as of April 1, 1994 (superseded regulations). The 2015 regulations allow OFA to post to its website: petition materials, comments, guidance, and advice to the extent feasible and allowable under Federal law, except documentation, and information protected from disclosure under Federal law. These postings allow petitioning groups, other parties (such as State and local governments), and the public to have access to the administrative record.

The *Office of Indian Gaming (OIG)* acts as the primary advisor to the Secretary and Assistant Secretary – Indian Affairs on Indian gaming and implements the Secretary's responsibilities under the Indian Gaming Regulatory Act (IGRA), Pub. L. 100-497. OIG's duties and responsibilities include the administrative review and analysis of the statutory and regulatory requirements of IGRA and related statutes, policy development, and technical assistance to Tribal and State stakeholders.

The Office of Self-Governance (OSG) provides for the oversight and management of self-governance compacts which provide Tribal governments with greater flexibility and responsibility to meet the social, economic, and cultural needs of their people and are a cornerstone of Tribal sovereignty for many Indian Nations and Alaska Native Villages. Many federally recognized Tribes have entered into self-governance funding agreements, electing to negotiate these agreements and receive funding from OSG, rather than have BIA provide direct services, or to enter into an Indian Self-Determination and Education Assistance Act (ISDEAA), Pub.L. 93-638 contract. OSG combines financial assistance and compacting services for Tribes in a one-stop shop for IA programs. In 2023, it is estimated OSG will distribute approximately \$700 million in funding to 306 Tribes covered by 138 self-governance compacts.

In addition, OSG conducts a range of fiscal and contracting responsibilities:

- Negotiating annual and multi-year funding agreements with eligible self-governance Tribes and consortia, calculating contract support, and resolving issues identified in financial and Tribal operations.
- Scheduling and reconciling fund transactions with IA program and account managers and with partner Federal agencies.
- Satisfying the program accountability requirements of other Federal agencies by reviewing passthrough funding for program funding consistency.
- Assisting in the growth of self-governance by marketing and developing educational products.
- Recruiting additional Tribes to enter into self-governance compacts.
- Managing any appeals and conflicts in funding and contractual language.
- Reviewing and resolving annual audit and evaluation reviews.

OSG provides a central point of coordination on policy and practical issues with other non-IA offices that engage in self-governance compacting with Tribes for non-IA services and programs.

The Federal Indian Boarding School Initiative serves as an investigation about the loss of human life and the lasting consequences of residential Indian boarding schools. The primary goal is to identify boarding school facilities and sites; the location of known and possible student burial sites located at or near school facilities; and the identities and Tribal affiliations of children interred at such locations.

The *Deputy Assistant Secretary – Management Office (DASM)* provides executive leadership, guidance, and direction to the following operations: Office of the Chief Financial Officer; Office of Budget and Performance Management; Office of Information Management Technology; Office of Human Capital Management; and the Office of Facilities, Property, and Safety Management. DASM provides general guidance and direction on policy and administrative management to all areas of Indian Affairs to ensure consistency in implementation and response by all bureaus and offices in providing services to Tribes and in coordinating with other Federal agencies. In addition, this office provides logistic and facility management support to the Assistant Secretary organization and subordinate programs.

#### Subactivity – Office of Subsistence Management (FY 2024: \$13,583,000; FTE: 120):

The budget proposes to transfer management of the Office of Subsistence Management (OSM) from the U.S. Fish and Wildlife Service to the Assistant Secretary for Indian Affairs in response to feedback received through a series of Departmental Tribal consultations and listening sessions focused on the Federal subsistence management program. Since 1999, the OSM has implemented an annual regulatory program and a fishery monitoring program, supported 10 regional advisory councils, and has provided administrative and technical support to five Federal agencies and the Federal Subsistence Board. The subsistence management program has operated and will continue to operate with strong stakeholder participation by Tribes, rural residents, and the State of Alaska.

Subsistence practices are vital to the life ways of Alaska Native communities and people, as well as Tribal communities across the Nation. Alaska Native people depend heavily on subsistence practices for their nutritional, social, economic, and traditional cultural needs. In January 2022, the Department, in partnership with the USDA and with the participation of NOAA, hosted three Tribal consultation sessions and one information listening session on how the Department and USDA can improve the Federal Subsistence Management Program to better meet Alaska Native subsistence needs. Comments from these sessions pointed to the adverse impacts the changing climate is having on Alaska Native subsistence practices and Alaska Native communities and the need to expand Tribal co-management partnerships and the incorporation of indigenous knowledge into subsistence management.

#### Subactivity – Executive Direction (FY 2024: \$25,944,000; FTE: 120):

#### **Program Overview:**

Executive Direction provides executive leadership and policy direction for IA, executing the line responsibility on behalf of and as delegated by the Secretary of the Interior to achieve mission responsibilities. This subactivity provides the core funding for the senior leadership of BIA, including the Office of the Director, the Office of the Deputy Bureau Director - Field Operations, BIA Regional Director's Offices, and BIA Agency Superintendents.

#### Executive Direction (TPA) (FY 2024: \$18,417,000; FTE: 93):

This funding supports the Offices of the Superintendent at 83 BIA agency locations located across the Nation. Agency Superintendents serve Tribes at the local level providing planning, direction, and line management leadership for the day-to-day implementation of policy initiatives and program operations. Agency Superintendents also provide decision-making, direction, public relations, BIA representation to other governmental agencies and private sector organizations, and overall management of assigned resources at the local level.

#### Executive Direction (Central) (FY 2024: \$3,922,000; FTE: 13):

The BIA senior leadership at the Central Office management level provides organizational direction and coordination to ensure all programs are effectively integrated in areas of policy formulation and review, Tribal consultation, representation of BIA to other governmental agencies and private sector organizations, and the overall management of assigned resources. BIA senior leadership provides policy direction and advises on all matters regarding mission, program, functional, and managerial policy matters. They also develop and execute policies; administer the employee ethics program; review and evaluate the achievements of BIA, Central Office and all field offices; and coordinate BIA activities with other Federal agencies for direct, efficient, and effective operations.

Executive Direction (Central) also funds the Equal Employment Opportunity (EEO) program for both the BIA and the BIE. Pursuant to DOI guidance, EEO provides direction and guidance to execute policy on the promotion of EEO programs including, but not limited to, compliance with and enforcement of all current statutes and policies.

#### **Executive Direction (Regional) (FY 2024: \$3,605,000; FTE: 14):**

The BIA's Regional Directors Offices (RDO) and their immediate support staff are located in 12 Regional Offices throughout the United States. The RDO functions primarily on behalf of the Secretary of the Interior, AS-IA, the Director, and BIA on a daily basis by maintaining the government-to-government relationship with Tribes and upholding the Indian Trust responsibility. Activities include policy review and formulation, Tribal consultation, representing BIA in activities involving other governmental agencies and private/public organizations, determination of BIA administrative and Tribal program appeals, and daily administration of all administrative functions.

# Subactivity – Administrative Services (FY 2024: \$64,825,000; FTE: 207):

#### Program Overview:

The IA Administrative Services are responsible for improving internal controls and fiscal integrity in the areas of budget and performance management, accounting management, acquisition and procurement management, property management, safety management, and internal evaluation and assessment. IA Administrative Services provides overarching support to the BIA Offices of Trust Services, Indian Services, and Justice Services programs, and to BIE, along with all other related programs.

#### Administrative Services (TPA) (FY 2024: \$14,555,000; FTE: 91):

This program provides administrative services at the Agency level either through direct program services or Pub.L. 93-638 contracts.

#### Administrative Services (Central) (FY 2024: \$34,380,000; FTE: 40):

The Office of the Chief Financial Officer (OCFO) is responsible for the Indian Affairs annual financial audit in compliance with the Chief Financial Officers (CFO) Act of 1990, and the development of systems, policies, and procedures to guide the IA Central and Regional Offices' operations in the areas of financial management, accounting and payments, contracts and procurements, and commercial grant administration. The CFO Act, the Federal Acquisition Regulations (FAR), the Federal Managers Financial Integrity (FMFIA) Act, the Government Management Reform Act, and various Office of Management and Budget regulations largely guide activities of the OCFO.

The *Division of Internal Evaluations and Assessment (DIEA)* provides guidance and oversight to ensure internal controls are established and maintained for Indian Affairs programs, organizations, and functions for financial audits of Tribal contractors and grantees. DIEA also monitors programs and resources for compliance with laws, regulations, policies, and procedures. DIEA conducts internal IA reviews to ensure programs achieve intended results and resources are used consistent with the agency mission and are protected from waste, fraud, and mismanagement. DIEA provides financial guidance and assistance to IA organizations on the Single Audit Act and OMB Circular A-133 (A-133), Audits of States, Local Governments and Non-Profit Organizations. DIEA also ensures financial compliance with the Single Audit Act and 2 CFR Part 200 Uniform Administrative Requirement, Cost Principle, and Audit Requirements for Federal Awards.

The Office of Facilities, Property, and Safety Management (OFPSM) Division of Property Management (DPM) is responsible for providing leadership, oversight, and advice on property management policies

and procedures to Indian Affairs senior management and property management personnel to assure compliance with laws, regulations, and internal controls for the Federal Management Regulation (FMR), Department of the Interior, the Office of Management and Budget (OMB), and the General Services Administration. DPM ensures IA's real and personal property and fleet assets serve the mission of IA through strategic management for assets' life cycles such as planning, budgeting, acquisition, utilization, and disposal. OFPSM is also responsible for the oversight and management of the 105(*l*) leasing program and the negotiation, approval, and implementation of those leases.

The Office of Budget and Performance Management (OBPM) is responsible for planning, formulating, and justifying the Indian Affairs budget submissions in consultation with Tribes. The office ensures Tribal priorities are collected and considered in all budget deliberations and determines how best to balance those priorities with those of the Administration. OBPM coordinates and executes budget requirements to ensure timely distribution of funds to Tribes. The Office is also responsible for oversight and management of the strategic planning and performance management efforts of the agency. In carrying out these responsibilities, OBPM is required to manage and track all Tribal requests for Tribal Priority Allocation (TPA) fund transfers, manage Tribal pay-cost data to ensure Tribes receive proper pay increase funding for programs they operate under contract/compact, establish budget codes within the financial system for all programs as necessary, track funds status for all budget lines to advise managers on balances, manage and maintain the budgets for AS-IA programs, prepare responses to congressional and audit inquiries, work with programs to develop goals and objectives for their programs, collect quarterly performance information, prepare Annual Performance Plans and Reports, and maintain automated budget tools for use by managers agency-wide. OBPM develops policies, handbooks, and guidelines to standardize and govern the formulation and execution of funds as well as the collection and use of performance information to ensure consistency agency-wide.

#### Administrative Services (Regional) (FY 2024: \$15,890,000; FTE: 76):

The Regional Offices provide administrative services in 6 key areas: finance, budget, facilities management, acquisitions, property management, and safety management. The Administrative Services (Regional) program regulates and accounts for resources used to achieve IA's mission and uphold mandates as required by Federal statutes such as ISDEAA, as amended. Each function is a direct operating service in support of Federal trust program activities. To maximize resources, the Regional Offices work with agency sites to coordinate resources to meet programmatic responsibilities. Staff also provides technical advice and assistance to Tribes within their servicing areas, specifically related to Pub.L. 93-638 contract and grant programs.

#### Subactivity – Safety and Risk Management (FY 2024: \$3,317,000; FTE: 15):

# Program Overview:

The Safety and Risk Management Program fulfills statutory requirements and administers programs that are required by law for the safety and management of IA-owned facilities serving IA-funded programs, or Tribally owned facilities serving IA-funded law enforcement programs and IA employees. These statutes and programs include: Occupational Safety and Health Act (29 USC 651 et seq.), inspection of facilities conditions at IA-funded schools (25 USC 2005), Federal Employees Compensation Act (USC 8101 et seq.), the Federal Tort Claims Act (28 USC 2671 et seq.), Military Personnel and Civilian Employees'

Claims Act (31 USC 3721 et seq.), Bureau Fire Marshal (25 IAM), and Motor Vehicle Operator Safety (25 IAM). The IA Safety and Risk Management Program covers all IA-controlled facilities, including facilities constructed, operated, or maintained under contracts or grants authorized by ISDEAA (Pub.L. 93-638) or the Tribally Controlled Schools Grant Act (Pub.L. 100-297).

#### Central Safety and Risk Management (FY 2024: \$816,000; FTE: 2):

The Office of Facilities, Property, and Safety Management (OFPSM) Division of Safety and Risk Management (DSRM) provides senior leadership, policy, and oversight for Indian Affairs' safety programs required by law including occupational safety and health, industrial hygiene, and public safety (non-law enforcement). DSRM reviews architectural and engineering drawings, specifications, shop design submittals, and all other documents for construction and major rehabilitation or repair of facilities and of existing facilities for compliance with applicable health and safety codes and standards. DSRM conducts acceptance inspections for new construction and major renovation projects for issuance of a Certificate of Occupancy. DSRM also collects statistics, analyzes information, prepares reports, provides training, and maintains a safety management information system. The Motor Vehicle Operator, Workers Compensation and Loss Compensation programs are also administered by DSRM.

#### Regional Safety Management (FY2024: \$2,501,000; FTE: 13):

The Regional Safety and Health program ensures IA employees comply with applicable safety procedures, health laws, and regulations to provide a safe and healthful working environment. The program's efforts are focused on developing courses of action to eliminate or reduce hazards to an acceptable level. The program conducts annual workplace inspections, monitors Office of Workers Compensation Program chargebacks, and provides training and technical assistance to all locations with IA-owned or tribally owned facilities serving IA-funded programs. Other duties include performing annual safety inspections, processing annual driving record history verifications, processing workers' compensation claims, processing loss compensation claims, and conducting safety and health training.

#### Subactivity – Information Resources Technology (FY 2024: \$53,821,000; FTE: 61):

#### Program Overview:

The Information Resources Technology (IRT) program provides Information Technology (IT) services to Indian Affairs programs and is responsible for compliance with the Federal Financial Management Improvement Act, Federal Management Financial Integrity Act, OMB Circular A-123, and Federal Information Technology Acquisition Reform Act (FITARA), as well as the cybersecurity priorities. The IRT program funds the operation and maintenance of core systems and services for IA programs to fulfill their obligations to the 574 federally recognized Tribes. The program provides IT support and services to IA locations nationwide, supporting a diverse set of mission needs, including business services, social services, transportation, irrigation, power, trust, forestry, justice services, detention centers, and wildland firefighters.

#### Subactivity - Human Capital Management (FY 2024: \$25,747,000; FTE: 74):

#### Program Overview:

Human Capital Management includes human resources support, workers' compensation payments, unemployment compensation, and employee displacement costs.

#### Human Resources (FY 2024: \$12,593,000; FTE: 74):

Human Resources consists of the Office of Human Capital Management which provides all human resource operational services to all of Indian Affairs and the Center for Personnel Security.

The Office of Human Capital Management (OHCM) provides all recruitment, on-boarding, personnel staffing, position classification, employee benefit administration and has in-sourced retirement services, personnel action processing, records management, managing and maintaining the personal identity verification card credentialing program, nationwide labor relations administration and contract negotiations, and employee relations including representation before third parties. OHCM develops, interprets, and issues Human Resources (HR) and employee development policy. The Office also monitors, evaluates, and implements initiatives to improve human resource management processes, services, and organizations in Indian Affairs.

The *Center for Personnel Security* is responsible for determining position sensitivity level for each position occupied and ensuring the appropriate background investigation and reinvestigation is conducted for appointees, employees, contractors, consultants, volunteers, and Tribal users for IA. This office is also responsible for policies and procedures related to suitability and clearance determination and processes.

#### Labor-Related Payments and Training (FY 2024: \$13,154,000):

The Labor-Related Payments and Training program consists of the following three components:

Workers' Compensation Payments: Provides reimbursements to the Department of Labor (DOL) for onthe-job injury payments based on the DOL's annual charge back.

*Unemployment Compensation*: Provides reimbursements to the DOL for unemployment compensation payments on a prorated share. Allocations are based on percentages obtained from the contractor's match of actual state charges with the DOL's payroll records annually.

Employee Displacement Costs: Pursuant to Section 205 of the Indian Self-Determination and Education Assistance Act Amendments of 1988 (Pub.L.100-472), this program covers the payment of separation costs to Indian Affairs employees who are separated from Federal employment due to Tribal contracting or compacting of Federal programs under Pub.L. 93-638, as amended. These costs include severance pay and lump sum annual leave payments.

# Subactivity - Facilities Management (FY 2024: \$20,038,000; FTE: 87):

#### **Program Overview:**

The Facilities Management subactivity provides funding for two programs: IA Regional Facilities Management; and Operations and Maintenance (O&M) for IA administrative buildings and structures. The IA Regional Facilities Management programs, operating under the direction of BIA Regional Directors, provide guidance, technical assistance, and oversight to local education, public safety and

justice, and IA Agency facilities management staff to operate and maintain their facilities. In addition, Regional Facilities Management programs administer and provide support for executing facilities improvement and repair projects. The O&M program provides funding to operate and maintain IA facilities across the Nation.

#### Regional Facilities Management (FY 2024: \$4,740,000; FTE: 24):

The IA Regional Facilities Management programs, operating under the direction of BIA Regional Directors, provide guidance, technical assistance, and oversight on construction, renovation, operations, and maintenance of IA-funded facilities to local education, public safety and justice, and IA Agency facilities management programs. The programs also assist local programs with data gathering and reporting and project development and prioritization to support the Indian Affairs-Facilities Management System.

#### **Operation and Maintenance (FY 2024: \$15,298,000; FTE: 63):**

The O&M program funds daily operations and maintenance at IA facilities at 160 locations across the 12 IA Regions. The inventory of facilities includes 1,437 administrative-type buildings, including offices, fire stations, garages, warehouses, communication repeaters, and utility plants with approximately 4.5 million square feet. O&M services keep buildings in safe, healthy, and environmentally compliant conditions.

*Facilities Operations*: Operations activities and costs include janitorial services, utilities expenses, refuse disposal, fire protection, maintenance vehicles, communication services expenses, and pest control. Utility expenses include electrical power, natural gas, propane, heating oil, potable water, sewer, and refuse collection.

Facilities Maintenance: Funding covers annual routine maintenance activities and preventive, cyclical, and emergency unscheduled repairs and replacement projects below \$2,500 addressing needs at IA structures, equipment, and utility systems. In addition to buildings, structures include telecommunication radio repeater towers, water towers, underground and above ground fuel storage tanks, parking lots, landscaping, sidewalks, and fencing. Equipment includes heating; ventilation and air conditioning (HVAC); boilers; furnaces; fire alarm panels; sprinkler controls; security lights/camera and emergency lights and sirens, and master control systems. Utility systems include electrical systems, potable water treatment and distribution systems, sewer treatment and collection systems, storm drainage, fire hydrants, gas distribution, street lighting, and Supervisory Control and Data Acquisition.

#### Subactivity – Intra-Governmental Payments (FY 2024: \$25,416,000):

# Program Overview:

Indian Affairs makes contributions to the DOI Working Capital Fund for services provided or administered by the Department, the Interior Business Center (IBC), the United States Postal Service (USPS), and the General Services Administration (GSA). Department-wide services include oversight of major administrative systems such as the Federal Personnel and Payroll System, DOI University, Employee and Public Services, Security Program, Facilities Management Services, Support Services, Space Management Services, Technology and Telecommunications services, and the Financial Business

Management System (FBMS). The GSA charges include voice and data services; USPS charges consist of all classes of mail used by IA.


# Subactivity - Rentals [GSA/Direct] (FY 2024: \$45,473,000):

#### Program Overview:

This program provides the core funding for BIA and BIE office and special purpose spaces, which includes occupancy agreements with GSA and direct leases, primarily with Tribes. Funding covers rental costs for all Indian Affairs programs including office space for Indian Affairs central, regional and agency offices, Indian education schools and offices, and Office of Justice Services law enforcement and detention centers.

GSA Rentals: Funds support approximately 84 GSA occupancy agreements and associated mandatory Department of Homeland Security (DHS) security fees for over 1 million square feet of office, warehouse, and parking space, as well as building and storage lots. Funding also supports rent expenses for the Central Office headquarters space at the Main Interior Building (MIB).

*Direct Rentals:* Funds cover lease contract costs for 23 spaces directly leased by IA under GSA's delegation of lease authority program with approximately 672,764 square feet of office and warehouse space as well as four land leases/easements and three detention centers/police stations which contain an additional 145,000 square feet of space.



**Contract Support Costs** 

#### DEPARTMENT OF THE INTERIOR

#### **BUREAU OF INDIAN AFFAIRS**

# **Contract Support Costs**

For payments to tribes and tribal organizations for contract support costs associated with Indian Self-Determination and Education Assistance Act agreements with the Bureau of Indian Affairs and the Bureau of Indian Education for fiscal year [2023] 2024, such sums as may be necessary, which shall be available for obligation through September 30, [2024] 2025: Provided, That notwithstanding any other provision of law, no amounts made available under this heading shall be available for transfer to another budget account. (Department of the Interior, Environment, and Related Agencies Appropriations Act, 2023.)

# **Summary of Requirements**

# **Bureau of Indian Affairs**

# CONTRACT SUPPORT COSTS ACCOUNT

Dollars in Thousands (\$000)

ACCOUNT <sup>/1</sup> ACTIVITY Sub Activity	2022 Actua		202. Requ		2024 Request Fixed Costs (+/-)	2024 Request Internal Transfers (+/-)	2024 Req Progra Chang (+/-)	ım	2024 Req	uest	2024 Request TOTAL Change from 2023 (+/-)
Program Element	Amount	FTE	Amount	FTE	Amount	Amount	Amount	FTE	Amount	FTE	Amount
CONTRACT SUPPORT COSTS ACCOUNT											
CONTRACT SUPPORT	232,985	-	404,029	-	-	-	+22,359	-	426,388	-	22,359
INDIAN SELF-DETERMINATION FUND	5,000	-	5,000	-	-	-	-	_	5,000	-	-
TOTAL, CONTRACT SUPPORT COSTS ACCOUNT	237,985	-	409,029	-	-	-	+22,359	-	431,388	-	22,359

<sup>1/</sup> Requested as Current Mandatory in 2024

# CONTRACT SUPPORT COSTS

(Dollars in thousands)

Subactivity <sup>1</sup> Program Element	2022 Actual	2023 Enacted	2024 Fixed Costs	2024 Internal Transfers	2024 Program Change	2024 Request	Change from 2023 (+/-)
Contract Support	232,985	404,029			+22,359	426,388	+22,359
Indian Self-Determination							
Fund	5,000	5,000				5,000	
Total Requirements	237,985	409,029			+22,359	431,388	+22,359

<sup>1)</sup> Requested as Current Mandatory in 2024.

# **Summary of 2024 Program Changes:**

Request Component	Amount	FTE
Program Changes		
Contract Support	+22,359	
TOTAL, Program Changes	+22,359	

# **Program Description:**

Contract Support Costs are a key component of Tribal self-determination and support the ability of Tribes to assume responsibility for operating Federal programs. The funding is provided to cover the costs that Tribes incur for the management and administration of Tribally operated programs under the Indian Self-Determination and Education Assistance Act. The FY 2024 request continues the FY 2023 budget proposal to shift Contract Support Costs from discretionary to current mandatory funding. This reclassification will provide Tribal nations with certainty that Contract Support Costs needs will be met with a dedicated funding source.

# 2024 Program Activities:

The 2024 request will support Tribal self-determination by covering the costs that Tribes incur for the management and administration of their Tribally operated programs.

#### **Justification of 2024 Program Changes:**

The FY 2024 budget request for the Contract Support Costs activity is \$431,388,000 and 0 FTE, a program change of +\$22,359,000 and +0 FTE from the FY 2023 level. The proposed amount is estimated to fully fund Contract Support Costs. The increase provides Contract Support Costs to cover for requested program increases in areas including Tribal climate, clean energy, public safety and justice, and strengthening Tribal communities.

#### **Contract Support (+\$22,359,000):**

The FY 2024 request continues the FY 2023 budget proposal to shift CSC payments from discretionary to current mandatory funding starting in FY 2024. The proposed amount is estimated to fully fund Contract Support Costs program amounts.

# **Contract Support Costs Overview:**

# Subactivity: Contract Support (FY 2024: \$426,388,000; FTE: 0):

# Program Overview:

In 1975, the Indian Self-Determination and Education Assistance Act of 1975 (ISDEAA), as amended (P.L. 93-638) authorized Indian Tribes to take over the administration of programs that had been previously administered on their behalf by the Department of the Interior. In passing ISDEAA, Congress recognized that the Federal Government's administration of Indian programs prevented Tribes from establishing their own policies regarding program services. The ISDEAA removed that impediment; it allows Tribes to contract for a range of Indian programs that are managed by BIA on their behalf. Once having contracted the program, a Tribe assumes responsibility for all aspects of its management, such as hiring program personnel, conducting program activities, delivering program services, and establishing and maintaining administrative and accounting systems. Typical programs that are contracted by Tribes include such BIA programs as law enforcement, social services, road maintenance, and natural resource programs.

Congress amended the Act in 1988 and 1994 to provide that, under self-determination contracts, Tribes will receive eligible funding for Contract Support Costs in addition to the base program amount. Since 1988, Congress has provided funding for Contract Support Costs in annual appropriations acts. The funding included in a Tribe's contract is the sum of program funds transferred by BIA plus the eligible contract support funds provided for that Tribe's allowable administrative and managerial costs. In implementing the Act's provisions for contract support costs, BIA commonly refers to the following three categories of contract support costs: (1) indirect costs, which are the costs incurred for a common or joint purpose benefitting more than one contract objective, or which are not readily assignable to the contract objectives specifically benefitted without effort disproportionate to the results achieved; (2) direct Contract Support Costs, which are the costs of the activities Tribes incur but are not provided in program funding or indirect funding, such as the cost of program-specific training; and (3) startup costs, which are the one-time costs incurred during the initial year an agreement is in effect. The request for startup costs shall be reasonable, allowable, and allocable as it applies to the program, service, function or activity (PSFA) eligible to be included in a contract.

As the fiscal year progresses, and in the event of an overpayment of contract support funds, BIA will recoup the funds and may redistribute the funding to Tribes that have an increased Contract Support Cost need.

Fully funding Contract Support Costs allows BIA to meet ISDEAA's legal requirement to pay these costs; advances the Administration's policy of strengthening Indian self-determination; enhances BIA contracting programs; complies with the Supreme Court's decision in *Salazar v. Ramah Navajo Chapter*,

567 U.S. 182 (2012), that payment of Contract Support Costs is a legally enforceable contract obligation; and reduces BIA's exposure to breach of contract lawsuits.

The FY 2024 request continues the FY 2023 budget proposal to shift CSC payments from discretionary to current mandatory funding.

The 2024 request also includes a proposal to eliminate the reprogramming cap limitations on transfer of Indian Self Determination (ISD) funds to the Contract Support Funds (CSF) funding line. This request proposes to amend the reprogramming guidelines governing DOI to add an exception to allow the flexibility to reprogram ISD funds to CSF once BIA has determined that all reported and validated ISD requests have been met in a given fiscal year in the first year of ISD funds' availability. Eliminating the reprogramming cap limitation will allow the program to use any unused/unrequested ISD funds to help offset the level needed to fully fund the CSF reported needs each fiscal year.

# **Subactivity: Indian Self-Determination Fund (FY 2024: \$5,000,000; FTE: 0):**

#### **Program Overview:**

Each year BIA estimates the amount of funds each Tribe with existing contracts should receive for Contract Support Costs. Beginning in FY 1995, BIA established a separate Indian Self-Determination Fund (ISD) to provide funding for Contract Support Costs for new and expanded contracts during the first year of operation. The ISD fund enables BIA to assist with startup costs for the new or expanding PSFAs. The funding includes allowable start-up costs, without decreasing the funding for ongoing contracts. In the second year of a contract, the funding amount is added to the Contract Support Cost calculation and the Tribe receives a share of contract support funding for ongoing contracts.

The ISD may include the allowable costs to: (1) provide an initial transfer of a program previously operated by IA to the Tribe or Tribal organization; (2) expand current Tribal operations through the assumption of additional programs previously operated by IA; or (3) provide initial contract support funding for all new and expanded awards under the Act, including the assumption of programs previously operated by other Tribes or Tribal organizations, and for newly recognized Tribes.

Regional staff begin discussions with the proposing Tribes or Tribal organizations early to identify the amount of need and allowable startup contract support costs. Once the amount of need is identified, and before the end of the proposal's review period, a request for this amount is submitted to the Division of Self-Determination Services for approval and for a determination if funds are available. The BIA Central Office determines approval of ISD proposals and startup funds by request from the Regional Office, after the Regional Office recommends approval of proposals for new and expanded contracts.

The ISD supports two IA goals: (1) fostering strong and stable Tribal governments and (2) providing Tribes with the resources they need to enhance their basic government infrastructure. The ISD complements other cross-cutting budget programs such as Contract Support Costs and the New Tribes program. These activities are dependent on each other for meeting the goal of strengthening Indian self-determination.

The FY 2024 request continues the FY 2023 budget proposal to shift Indian Self-Determination Fund funding from discretionary to current mandatory funding.

Payment for Tribal Leases

#### DEPARTMENT OF THE INTERIOR

#### **BUREAU OF INDIAN AFFAIRS**

#### **Payment for Tribal Leases**

For payments to tribes and tribal organizations for leases pursuant to section 105(1) of the Indian Self-Determination and Education Assistance Act (25 U.S.C. 5324(1)) for fiscal year [2023] 2024, such sums as may be necessary, which shall be available for obligation through September 30, [2024] 2025: Provided, That notwithstanding any other provision of law, no amounts made available under this heading shall be available for transfer to another budget account. (Department of the Interior, Environment, and Related Agencies Appropriations Act, 2023.)

# Summary of Requirements Bureau of Indian Affairs TRIBAL LEASE EXPENSES

Dollars in Thousands (\$000)

ACCOUNT <sup>/1</sup> ACTIVITY Sub Activity	2022 Actual		2023 Request		2024 Request Fixed Costs (+/-)	2024 Request Internal Transfers (+/-)	2024 Req Program C (+/-)		2024 Request		2024 Request TOTAL Change from 2023 (+/-)	
Program Element	Amount	FTE	Amount	FTE	Amount	Amount	Amount	FTE	Amount	FTE	Amount	
TRIBAL LEASE EXPENSES												
PAYMENTS for TRIBAL LEASES	24,066	-	55,432	-	-	-	+27,068	-	82,500	-	27,068	
TOTAL, TRIBAL LEASE EXPENSES	24,066	-	55,432	-	-	-	+27,068	-	82,500	-	27,068	

<sup>1/</sup> Requested as Current Mandatory in 2024

#### **PAYMENTS FOR TRIBAL LEASES**

(Dollars in thousands)

Subactivity <sup>1</sup> Program Element	2022 Actual	2023 Enacted	2024 Fixed Costs	2024 Internal Transfers	2024 Program Change	2024 Request	Change from 2023 (+/-)
Payments for Tribal							
Leases	24,066	55,432			+27,068	82,500	+27,068
Total Requirements	24,066	55,432			+27,068	82,500	+27,068

<sup>1)</sup> Requested as current mandatory in 2024.

#### **Summary of 2024 Program Changes:**

Request Component	Amount	FTE
Program Changes		
Payments for Tribal Leases	+27,068	
TOTAL, Program Changes	+27,068	

#### **Program Description:**

The Payments for Tribal Leases activity funds facility lease agreements under section 105(l) of the Indian Self-Determination and Education Assistance Act (ISDEAA) in support of Tribal self-determination. ISDEAA requires the BIA and the BIE to enter into a section 105(l) lease upon the request of a Triba or Tribal organization for a facility used by the Triba or Tribal organization in support of its Tribally operated ISDEAA contract or compact, or Tribally Controlled Schools Act grant.

The FY 2024 request continues the FY 2023 budget proposal to shift Payments for Tribal Leases from discretionary to current mandatory funding. This reclassification will provide Tribal nations with certainty that Payments for Tribal Leases needs will be met with a dedicated funding source. The Payments for Tribal Leases program will support Tribally requested leases for programs, functions, activities, and services related to public safety and justice, education leases, and other administrative and Tribal government services.

#### **Justification of 2024 Program Changes:**

The 2024 budget request for the Payments for Tribal Leases activity is \$82,500,000 and 0 FTE, a program change of +\$27,068,000 and +0 FTE from the 2023 level.

#### Payments for Tribal Leases (+\$27,068,000):

The FY 2024 request for additional funding is necessary to cover additional leases that are in the approval process. The request continues the FY 2023 budget proposal to shift 105(*l*) payments from discretionary to current mandatory funding starting in FY 2024.

#### **Payments for Tribal Leases Overview**

#### Subactivity – Payments for Tribal Leases (FY 2024: \$82,500,000; FTE: 0)

#### Program Overview:

Section 105(l) of ISDEAA requires that upon the request of a Tribe or Tribal organization, the Secretary shall enter into a lease with the Tribe or Tribal organization for a facility used by the Tribe to carry out a self-determination contract, self-governance funding agreement, or Tribally Controlled Schools Act (25 U.S.C. § 5324(l)(1)) grant. Lease costs must be reasonable and not duplicative of other Tribal payments.

The Payments for Tribal Leases program helps to fulfill the ISDEAA mandate for the Federal government to support Tribal nations in their efforts to achieve self-sufficiency. Indian Affairs recognizes the importance of 105(l) leases as a mechanism for infrastructure development in Indian country as it ensures Tribes and Tribal organizations have the proper facilities in place to carry out Federal functions under a self-determination contract or self-governance compact with the Department of the Interior for functions such as education, general administration, public safety, and others. The process to negotiate 105(l) leases honors the Administration's commitment to strengthen our government-to-government relationship with sovereign Tribal nations and to operate with the spirit of cooperation.

In FY 2022, the 105(*l*)-facility lease program, which is managed by the Branch of Real Property & Leasing, completed \$42 million of Tribal leases and provided technical assistance (TA) to 42 individual Tribes and various groups within BIE and BIA. Additionally, the program has provided presentations and TA to the United South and Eastern Tribes (USET), Tribal/Interior Budget Council (TBIC), Native American Finance Officers Association (NAFOA) conference, BIA Midwest Regions 12th Annual Partners in Action, National Congress of American Indians (NCAI) Annual Self-Governance Conference, and the Gila River's Peer to Peer meeting. The 105(*l*) Facility Lease Guidebook and the associated website were both developed and published in August 2022. The growth in leases requires additional staff to support the program. Therefore, additional funding for staff is requested in the Executive Direction and Administration Services budget activity.



#### DEPARTMENT OF THE INTERIOR

#### **BUREAU OF INDIAN AFFAIRS**

#### **Indian Land Consolidation**

For the acquisition of fractional interests to further land consolidation as authorized under the Indian Land Consolidation Act Amendments of 2000 (Public Law 106–462), and the American Indian Probate Reform Act of 2004 (Public Law 108–374), [\$8,000,000]\$30,500,000, to remain available until expended: *Provided,* That any provision of the Indian Land Consolidation Act Amendments of 2000 (Public Law 106–462) that requires or otherwise relates to application of a lien shall not apply to the acquisitions funded herein. (*Department of the Interior, Environment, and Related Agencies Appropriations Act, 2023.*)

#### **Summary of Requirements**

#### **Bureau of Indian Affairs**

#### INDIAN LAND CONSOLIDATION

Dollars in Thousands (\$000)

ACCOUNT ACTIVITY Sub Activity	2022 Enacte		2023 Enact		2024 Request Fixed Costs (+/-)	2024 Request Internal Transfers (+/-)	2024 Req Progra Chang (+/-)	m	2024 Req	uest	2024 Request TOTAL Change from 2023 (+/-)
Program Element	Amount	FTE	Amount	FTE	Amount	Amount	Amount	FTE	Amount	FTE	Amount
INDIAN LAND CONSOLIDATION PROGRAM					•		•		•		
INDIAN LAND CONSOLIDATION PROGRAM	7,000	-	8,000	3	-	-	+22,500	+22	30,500	25	22,500
TOTAL, INDIAN LAND CONSOLIDATION	7,000	-	8,000	3	-	-	+22,500	+22	30,500	25	22,500

#### INDIAN LAND CONSOLIDATION

(Dollars in thousands)

			2024 Fixed	2024 Internal	2024 Program		Change from 2023
Subactivity	2022	2023	Costs	<b>Transfers</b>	Changes	2024	Enacted
Program Element	Enacted	Enacted	(+/-)	(+/-)	(+/-)	Request	(+/-)
Indian Land Consolidation	7,000	8,000			+22,500	30,500	+22,500
FTE		3			+22	25	+22
<b>Total Requirements</b>	7,000	8,000			+22,500	30,500	+22,500
FTE		3			+22	25	+22

#### **Summary of 2023 Program Changes**

Request Component	Amount	FTE
Program Changes		
Indian Land Consolidation	+22,500	+22
TOTAL, Program Changes	+22,500	+22

#### **Program Description:**

The FY 2024 budget proposes to continue funding for the re-established Indian Land Consolidation Program (ICLP). The re-established program includes a focus on conservation to help Tribes address the climate crisis on Tribal lands. The Interior Department's previous Indian Land Consolidation Program consolidated fractionated Indian lands prior to the establishment, in 2012, of the Land Buy-Back Program for Tribal Nations. As in the previous program, funds in the ICLP will be used to purchase, at fair market value, fractional interests in trust or restricted land from willing individual Indian landowners and to convey those interests to the Tribe with jurisdiction. Consolidation of fractional interests reduces the Federal Government's costs for managing Indian lands, fosters Tribal self-determination, and promotes economic opportunity in Indian Country. This re-established program supports the Presidential initiative to invest in Tribal climate resilience and directly supports Executive Order 14008, "Tackling the Climate Crisis at Home and Abroad" by enhancing the ability of Tribal governments to plan for and adapt to climate change, and to build stronger Tribal communities. Reducing land fractionation and achieving Tribal majority ownership in lands supports Tribal sovereignty by enabling Tribes to make decisions about land management, use, and protection that facilitate climate resilience. The re-established program supports Tribal climate mitigation and adaptation efforts through land consolidation. Indian Affairs will continue to consult and coordinate with Tribes on program implementation.

#### 2024 Activities:

The 2024 request supports:

• Continued progress toward reducing Indian land fractionation, in accordance with President Biden's Executive Order 13985, "Advancing Racial Equity and Support Underserved Communities Through the Federal Government".

- Continued use of streamlined, standardized, and automated processes and procedures for acquiring fractional interests.
- Activities necessary to carry out the program, including appraisals, outreach, and system support.
- Consultation and coordination with participating Tribes.
- Tribal efforts to address the climate crisis.

#### **Justification of 2024 Program Changes:**

The FY 2024 budget request for the Indian Land Consolidation program is \$30,500,000 and 25 FTE, a program change of +\$22,500,000 and +22 FTE from the 2023 Enacted.

#### **Indian Land Consolidation (+22,500,000 / +22 FTE):**

The re-established Indian Land Consolidation Program (ILCP) builds upon the successes of the Land Buy-Back Program for Tribal Nations (LBBP), a 10-year program that ended in November 2022, by continuing to consolidate fractionated Indian lands, thereby better enabling Tribes to address the impacts of climate change. The program uses existing infrastructure at the Indian Affairs Acquisition Center, which carried out the land acquisition- and title-related functions of the LBBP using a streamlined and standardized conveyance process, to maximize operational efficiency.

The LBBP was established by Secretarial Order to ensure implementation of the land consolidation aspects of the *Cobell v. Salazar* Settlement, which made \$1.9 billion available for purchasing fractional interests within a 10-year period. Fractionation was reduced substantially through the LBBP, with lasting benefits for the Department, Tribes, and individual Indians. However, resources made available through the *Cobell* Settlement were not sufficient to purchase all fractional interests and many remain after the LBBP ended in November 2022. Additionally, fractionation continues as undivided allotment interests are passed down to multiple heirs. Without sustained land consolidation efforts, Indian lands will continue to fractionate, diminishing the LBBP's achievements.

With the requested increase, the ILCP will provide a core staff to continue land consolidation efforts on a nationwide basis by purchasing additional fractional land interests at the approximately 150 locations across Indian Country impacted by fractionation, thereby increasing the amount of Tribal trust land for conservation, stewardship, economic development, or other uses deemed beneficial by Tribes. Continued funding will support efforts to: address the climate crisis; address the longstanding fractionation problem; reduce costs to the Federal Government associated with managing Indian lands; facilitate sound land management; enhance Tribal sovereignty and self-determination by empowering Tribes to determine how their lands are used; and create opportunities for improvement of underserved Reservation communities.

In reducing fractionation, this program supports climate resilience efforts by improving Tribal governments' ability to plan for and adapt to climate change, such as by protecting sensitive ecosystems and relocating threatened infrastructure. Further, this program provides Federal support to underserved Tribal communities and reverses adverse impacts of the repudiated Federal Indian allotment policy, thereby reducing barriers to economic opportunity in historically disadvantaged Tribal communities. Highly fractionated lands are difficult to protect or use for any purpose. When Tribes gain majority

ownership in previously fractionated land through consolidation efforts, Tribes can build stronger Tribal communities.

The program anticipates purchasing fractional interests at four locations in FY 2023 and an additional five locations in FY 2024, dependent on the appraisal model data availability for the purchase locations, with potential acquisition of as many as 13,250 fractional interests and the equivalent of up to 24,000 acres consolidated. Appraisals for Indian land consolidation are obtained from the Appraisal and Valuation Services Office (AVSO), utilizing cost-effective and state-of-the-art appraisal methodology and techniques whenever possible.

The re-established ILCP implements an efficient conveyance process, along with its streamlined and standardized procedures for acquiring fractional interests nationwide, which are specifically designed to minimize administrative costs associated with land acquisition. By leveraging the best available technology and eliminating redundancy, the program's processes and procedures make land consolidation more efficient and more cost-effective than ever before, ensuring as much available funding as possible is directed toward land purchases.

#### **Indian Land Consolidation Overview:**

#### Subactivity – Indian Land Consolidation (FY 2024: \$30,500,000; FTE: 25):


#### Program Overview:

The Secretary of the Interior is authorized to acquire from willing sellers, and at fair market value, any fractional interest in trust or restricted land, to prevent further fractionation; consolidate fractional interests and ownership into usable parcels, in a manner that enhances Tribal sovereignty; promote Tribal self-sufficiency and self-determination; and reverse the effects of the allotment policy on Indian Tribes.

This program is authorized under the Indian Land Consolidation Act Amendments of 2000 (Pub. L. 106–462), the American Indian Probate Reform Act of 2004 (Pub. L. 108–374), and other authorities. This funding is to remain available until expended within Indian Affairs for land consolidation and the supporting activities necessary to carry out the program. This program is modified from the previous Indian Land Consolidation activities in that any provision of the Indian Land Consolidation Act Amendments of 2000, Pub. L. 106–462 that requires or otherwise relates to application of a lien shall not apply to the acquisitions funded and 25 U.S.C. 2217 reporting requirements are not applicable.

The Joint Explanatory Statements of the Consolidated Appropriations Acts of 2022 (Pub.L. 117-103) and 2023 (Pub. L. 117-328) directs Indian Affairs to submit administrative expense estimates and performance metrics, including the proposed number of fractionated interests to be purchased and acreage consolidated, in the annual budget justification. In FY 2022, the program began initial planning leveraging existing employees from the Acquisitions Center. The program will focus an estimated \$2.7 million in FY 2023 for startup costs to fill vacant positions, system development and support, and interagency agreements to obtain required appraisals. In January 2023, the program made initial purchase offers with a total value of \$3.2 million at a pilot location for which appraisals are currently available. While the pilot is still underway and participation is voluntary, up to 286 fractional interests and

approximately 4,500 equivalent acres could potentially be acquired and restored to Tribal ownership at the pilot location. The initial purchase offers for the second pilot location for which appraisals were available were made in February 2023, with at least two additional planned locations later in FY 2023.



#### DEPARTMENT OF THE INTERIOR

#### **BUREAU OF INDIAN AFFAIRS**

#### Construction

#### (INCLUDING TRANSFERS OF FUNDS)

For construction, repair, improvement, and maintenance of irrigation and power systems, buildings, utilities, and other facilities, including architectural and engineering services by contract; acquisition of lands, and interests in lands; and preparation of lands for farming, and for construction of the Navajo Indian Irrigation Project pursuant to Public Law 87–483; [\$153,309,000]\$199,814,000, to remain available until expended: Provided, That such amounts as may be available for the construction of the Navajo Indian Irrigation Project may be transferred to the Bureau of Reclamation: Provided further, That any funds provided for the Safety of Dams program pursuant to the Act of November 2, 1921 (25 U.S.C. 13), shall be made available on a nonreimbursable basis: Provided further, That this appropriation may be reimbursed from the [Office of the Special Trustee for American Indians] Bureau of Trust Funds Administration appropriation for the appropriate share of construction costs for space expansion needed in agency offices to meet trust reform implementation: Provided further, That of the funds made available under this heading, \$10,000,000 shall be derived from the Indian Irrigation Fund established by section 3211 of the WIIN Act (Public Law 114-322; 130 Stat. 1749): Provided further, That amounts provided under this heading are made available for the modernization of Federal field communication capabilities, in addition to amounts otherwise made available for such purpose. (Department of the Interior, Environment, and Related Agencies Appropriations Act, 2023.)

#### CONSTRUCTION

[For an additional amount for "Construction", \$2,500,000, to remain available until expended, for necessary expenses related to the consequences of wildfires, hurricanes, and other natural disasters occurring in and prior to calendar year 2023.] (Disaster Relief Supplemental Appropriations Act, 2023.)

Justification of Proposed Language Changes *Construction* 

#### 1. Changed the following language to update Bureau name.

That this appropriation may be reimbursed from the [Office of the Special Trustee for American Indians] *Bureau of Trust Funds Administration* appropriation for the appropriate share of construction costs for space expansion needed in agency offices to meet trust reform implementation:

Justification of change: This change updates the Office of the Special Trustee for American Indians to the Bureau Trust Funds Administration, which implements trust reform programs.

#### **Appropriation Language Citations**

#### **BUREAU OF INDIAN AFFAIRS**

#### **Appropriation Construction**

#### **General Authorization**

<u>25 U.S.C. 13</u> (The Snyder Act of November 2, 1921) is the basic authority under which the Secretary provides services, including construction of facilities, to support operating programs to federally recognized Tribes. This Act also provides for the enlargement, extension, improvement, and repair of the buildings and grounds of existing plants and projects. In addition, most of the major projects have specific authorizations.

#### 1. Indian irrigation and other water-related systems

For construction, repair, improvement, and maintenance of irrigation and power systems involving irrigation canals, wells, hydroelectric dams, and water and electrical distribution systems.

Including, but not limited to, the following citations:

Pub. L. 106-382 Pub. L. 87-483 Pub. L. 114-322

<u>Pub. L. 106-382</u> (The Fort Peck Reservation Rural Water System Act of 2000) provides that the Federal share of construction of the Assiniboine and Sioux Rural Water system shall be 100 percent, and shall be funded through annual appropriations to the Bureau of Reclamation; then 100 percent of the Federal share of the cost of operation and maintenance of the Assiniboine and Sioux Rural Water System shall be funded through annual appropriations to the Bureau of Indian Affairs.

<u>Pub. L. 87-483 (76 Stat.96)</u>, as amended, provides for the construction, operation, and maintenance of the Navajo Indian Irrigation Project.

<u>Pub L. 114-322 (130 Stat. 1753-54</u> (Water Infrastructure Improvements for the Nation Act of 2016, as amended) established in the Treasury of the United States a fund, to be known as the "Indian Irrigation Fund" for the "completion of repairing, replacing, modernizing, or performing maintenance on [certain Indian irrigation] projects". The America's Water Infrastructure Act of 2018 (S. 3021) amended Sections 3212(a), 3213(a), 3216, 3221(b), 3224(d), and 3226 of the WIIN Act (130 Stat. 1750) to extend the date for accomplishments to each of fiscal years 2017 through 2028.

#### 2. For the Operations and Maintenance of Indian Affairs facilities.

25 U.S.C. 13

25 U.S.C. 13 provides generally for the use of funds for the operation and maintenance of Indian

Affairs facilities.

#### 3. Acquisition of lands, and interests in lands.

25 U.S.C. 5108

<u>25 U.S.C. 5108</u> provides that the Secretary of the Interior is authorized, in her discretion, to acquire, through purchase, relinquishment, gift, exchange, or assignment, an interest in lands, water rights, or surface rights to lands, within or without existing reservations, including trust or otherwise restricted allotments, whether the allottee be living or deceased, for the purpose of providing land for Indians. Such sum may not exceed \$2,000,000 in any one fiscal year.

#### 4. Indian Roads Program.

25 U.S.C. 318a 23 U.S.C. 201-204

<u>25 U.S.C.</u> <u>318a</u> authorizes material, equipment, supervision and engineering in the survey, improvement, construction, and maintenance of Indian reservation roads.

<u>23 U.S.C. 201</u> et seq. (The Surface Transportation and Uniform Relocation Assistance Act of 1987) provides for the expenditure of Federal funds on Indian reservation roads. Section 202 of the Act provides for a portion of the funds appropriated for Indian reservation roads to be used by the Secretary of the Interior for program management and project related administrative expenses. Section 203 of the Act identifies a three-year period of availability after the close of the fiscal year for which authorized, for Indian reservation roads projects. Section 204 provides that Highway Trust funds for Indian reservation roads may be used by the Secretary of the Interior for the cost of construction and improvement of such roads.

#### 5. Dams.

25 U.S.C. 3801-3805

<u>25 U.S.C. 3801-3804</u> (The Indian Dams Safety Act of 1994) authorizes appropriations to establish and operate a dam safety maintenance and repair program to ensure maintenance and monitoring of the condition of dams and to maintain the dams in a satisfactory condition on a long-term basis,

<u>25 U.S.C.</u> <u>3805</u> (Water Infrastructure Improvements for the Nation Act of 2016, as amended) established two funds (high- and low-hazard) to address deferred maintenance. Funds expire on September 30, 2030 and are subject to appropriations.

#### 6. Quarters Program.

5 U.S.C. 5911

<u>5 U.S.C. 5911 et seq.</u> (Federal Employees Quarters and Facilities Act) provides for the use of Federal quarters and collection of rent, for the Operations and Maintenance of such structures.

## Summary of Requirements Bureau of Indian Affairs CONSTRUCTION

Dollars in Thousands (\$000)

ACCOUNT					2024 Request	2024 Reques	t	2024 Req	uest			2024 Request
ACCIVITY	2022		202	3	Fixed Costs	Internal		Progra	m	2024 D		TOTAL
	Enacte	d	Enact	ted		Transfers		Changes		2024 Request		Change from 2023
Sub Activity					(+/-)	(+/-)		(+/-)				(+/-)
Program Element	Amount	FTE	Amount	FTE	Amount	Amount	FTE	Amount	FTE	Amount	FTE	Amount
CONSTRUCTION												
PUBLIC SAFETY & JUSTICE CONSTRUCTION												
Facilities Replacement/New Construction	30,500	-	33,500	-	-	-	-	+15,000	-	48,500	-	+15,000
Employee Housing	4,494	-	4,744	-	-	-	-	+2,750	-	7,494	-	+2,750
Facilities Improvement & Repair	9,372	-	9,872	-	-	-	-	+6,000	-	15,872	-	+6,000
Fire Safety Coordination	171	-	-,-		-	-	-	-	-	1,1	-	-
Fire Protection	3,274	-	3,274	-	-	-	-	-	-	3,274	-	-
Total, PUBLIC SAFETY & JUSTICE CONSTRUCTION	47,811	-	51,561	-	-	-	-	+23,750	-	75,311	-	23,750
RESOURCES MANAGEMENT CONSTRUCTION												
Irrigation Project Construction	28,710	1	28,716	1	+25	-	-	+4,560	-	33,301	1	+4,585
Engineering & Supervision	2,706	8	2,758	8	+57	-	-	-	-	2,815	8	+57
Survey & Design	1,016	-	1,016	-	-	-	-	-	-	1,016	-	-
Federal Power Compliance [FERC]	665	1	671	1	+9	-	-	-	-	680	1	+9
Dam Projects	40,963	18	42,052	18	+146	-	-	+10,341	+4	52,539	22	+10,487
Total, RESOURCES MANAGEMENT CONSTRUCTION	74,060	28	75,213	28	+237	-	-	+14,901	+4	90,351	32	15,138
OTHER PROGRAM CONSTRUCTION												
Telecommunications Improvement & Repair	1,419	-	2,419	-	-	-	-	-	-	2,419	-	-
Facilities/Quarters Improvement & Repair	4,069	-	4,619	-	-	-	-	+6,763	-	11,382	-	+6,763
Construction Program Management	19,410	11	19,497	11	+104	-10,000	-1	+750	+8	10,351	18	-9,146
Water Safety & Sanitation	-	-	-	-	-	+10,000	+I	-	-	10,000	1	+10,000
Total, OTHER PROGRAM CONSTRUCTION	24,898	11	26,535	11	+104	-	-	+7,513	+8	34,152	19	7,617
TOTAL, CONSTRUCTION	146,769	39	153,309	39	+341	-	-	+46,164	+12	199,814	51	46,505
Disaster Relief Act, 2023 (P.L. 117-43)	452	-	-	-	-	-	-	-	-	-	-	-
Disaster Relief Act, 2023 (P.L. 117-328)	-		2,500					-2,500		-		-2,500
Bipartisan Infrastructure Law (P.L. 117-58)	50,000		50,000							50,000		-
Transfer to OIG (P.L. 117-58)	-250	-	-250	-	-	-	-	-	-	-250	-	-
TOTAL, CONSTRUCTION w/ Supplemental	196,971	39	205,559	39	+341	-	-	+43,664	+12	249,564	51	44,005

#### **Bureau of Indian Affairs**

#### CONSTRUCTION

#### **Justification of Fixed Costs Changes**

(Dollars In Thousands)

Fixed Cost Element	2023 Enacted Total or Change	2023 Enacted to 2024 Request Change	Description
Change in Number of Paid Days	-29	+25	This column reflects changes in pay associated with the change in the number of paid days between 2023 and 2024. 2024 has one day more than 2023.
Pay Raise	+297	+316	The President's Budget for 2024 includes one quarter of the 4.6% pay raise for 2023 and three quarters of a planned 5.2% pay raise for 2024.
Employer Share of Federal Employee Retirement System (FER	S 0	0	This column reflects no budgeted increase to the employer contribution to the Federal Employee Retirement System and a 0.6% increase to the employer contribution for the Law Enforcement Federal Employees Retirement System.
Construction Total Fixed Cost		+341	

#### **Bureau of Indian Affairs**

#### **CONSTRUCTION**

## Justification of Internal Realignments (Dollars In Thousands)

Internal Realignments and Non-Policy/Program Changes (Net-Zero)	2024 (+/-)	Description
Construction Program Management	-10,000	Proposed shift of Water Safety and Sanitation funding from Construction Program Management to individual SubActivity. Indian Affairs is requesting a separate subactivity for this program in FY 2024 in order to more effectively track and implement this program.
Water Safety and Sanitation	+10,000	Proposed shift of Water Safety and Sanitation funding from Construction Program Management to individual SubActivity. Indian Affairs is requesting a separate subactivity for this program in FY 2024 in order to more effectively track and implement this program.
Net Construction Total, Internal Transfers	0	

### INDIAN AFFAIRS CONSTRUCTION SUMMARY

#### Overview

The Indian Affairs (IA) Construction program carries out facilities and structures projects, demolition, and environmental compliance for IA-owned and -funded assets across the Nation. The Construction program consists of three major activities serving different missions of BIA:

- Public Safety and Justice
- Resource Management
- Other Program Construction

IA owns or provides funding for a broad variety of buildings, structures, and other facilities including buildings with historical and architectural significance. IA is responsible for facilities and structures of all types and sizes. This includes structures such as detention and correctional facilities, employee housing, small storage sheds, fences, security check-point shelters, water and wastewater systems, and protective structures over pumping systems. Other structures include roads, bridges, forestry lookout towers, telecommunications facilities, irrigation projects, and 141 high-hazard and significant-hazard classified dams.

The Indian Affairs – Facilities Investment Review Board (IA-FIRB) is the governing body for making executive-level decisions on the construction and leasing portfolio for IA in support of the Department's missions, goals and objectives. The IA-FIRB meets periodically to select proposed projects, review the status of ongoing major capital investments and provide oversight for adherence to budget, schedule and return on investment. Upon approval by the Department, construction projects are prioritized and incorporated into the Five-Year Deferred Maintenance and Construction Plans.

#### **Asset Condition Assessments**

IA conducts facility condition assessments on a three-year cycle. Deficiencies that cannot be corrected in the same year are identified and tracked as deferred maintenance for the building or structure. The Facility Condition Index (FCI) is the standard industry measure used to compare the condition of buildings and facilities. It is calculated by taking the deferred maintenance cost of a facility or building and dividing it by the current replacement value. The FCI is used by all IA programs to support asset management and to develop five-year plans for improvement and repair of facilities. Based on the FCI, buildings and structures are categorized as being in good, fair, or poor condition. The formula for calculating the FCI and the relation of the FCI to condition categorization are as follows:

Facility Condition Categorization								
as Measured by FCI								
FCI (School Assets) FCI (All Others) Condition								
< .0500	< .0500	Good						
<= .1000	<= .1500	Fair						
>.1000								

#### **Indian Affairs – Facilities Management System**

The Indian Affairs – Facilities Management System (IA-FMS) is used to regularly update the multi-phase inventory and deferred maintenance backlogs. The IA-FMS allows maintenance of a current and accurate inventory of IA real property and integration with the Department of the Interior's Financial and Business Management System (FBMS) with IA-FMS. Information in IA-FMS is used to develop the IA Five Year Maintenance and Construction Plan (Plan) in accordance with the Department of the Interior's (Department) guidance, which prioritizes deferred maintenance and capital improvement projects. The Plan provides IA with a clear strategy for addressing facilities with the greatest need with primary focus on critical health and safety requirements.

IA also maintains a current and accurate inventory of real property in the Federal Real Property Profile Management System (FRPP MS) which houses real property data for all Federal agencies. The FRPP MS includes Government-wide performance metrics such as FCI and operating costs, which support IA management of assets.

#### **Public Safety and Justice Construction**

The Public Safety & Justice (PS&J) construction program funds facility replacement, facility improvement and repair (FI&R) and related projects at detention, correctional, court and law enforcement facilities. IA funds law enforcement and detention facilities throughout Indian country to support IA and Tribal law enforcement programs. The facilities are operated either by BIA as direct services or by the Tribe through the contracting and self-governance compacting processes authorized under Pub.L. 93-638, the Indian Self-Determination and Education Assistance Act of 1975, as amended. Facilities include housing units to support public safety and justice employees. Replacement, repair, and improvement of BIA-funded detention/corrections and other Office of Justice Services (OJS) facilities improves both public safety and the quality of life in Indian Country. The program also maintains fire safety systems in these facilities. Completion of replacement and FI&R projects facilitates compliance with the requirements of the Americans with Disabilities Act (ADA), Architectural Barriers Act, Environmental Protection Agency (EPA), and other safety code requirements, reducing IA's exposure to liability.

The PS&J construction program prioritizes projects based on critical life safety deficiencies. Currently, detention centers have the highest funding priority; the second priority is for short-term holding cell facilities; and the third priority is for law enforcement administrative offices and court facilities. Detention facilities in the worst condition and highest demand receive the highest priority for funding. In order to develop a data driven prioritization process to prioritize major facility improvement and

replacement projects for all law enforcement facilities, Indian Affairs has developed a policy which used the Education Construction Site Assessment and Capital Investment (SA-CI) process as a model. Based on consultation with Tribes, a Pilot PS&J SA-CI Program has been developed and is being implemented.

The PS&J Construction activity also funds the Structural Fire Protection Program (SFPP) that supports fire safe IA facilities including OJS detention/corrections facilities, BIA agency and regional offices, and BIE schools and dormitories. The SFPP coordinates fire suppression responses by IA, Tribal, other Federal, and county fire departments.

#### **Resource Management Construction**

The Resource Management Construction program improves the management of land and natural resource assets through the delivery of water consistent with applicable Federal, Tribal, and State laws in an environmentally responsible and cost-efficient manner and protects lives, resources, and property by improving public safety and security.

The Resource Management Construction program is composed of the following major activities:

- Irrigation Project Construction
- Engineering and Supervision
- Survey and Design
- Federal Power Compliance (FERC)
- Dam Projects

Indian irrigation projects deliver water to over 800,000 acres, through over 6,000 miles of canals and more than 52,000 irrigation structures. IA has 17 Indian irrigation projects in its asset inventory. Fifteen of those are revenue-generating, in which they derive all or part of their operating funds from annual assessments to irrigation customers. The annual receipt of funds for the fifteen revenue-generating projects exceeds \$35 million.

IA is responsible for 141 high-hazard and significant-hazard potential dams. Federal hazard classifications are based on detailed assessments of realistic adverse impacts to human life and downstream development if a dam fails or experiences an uncontrolled release of impounded water. A dam is classified as high-hazard potential if its failure or incorrect operation would result in the expected life-loss of one or more persons. A significant-hazard potential classification indicates no expectation of life-loss resulting from a dam failure; however, the economic, cultural or environmental loss would be excessive or appreciable (for example, would involve critical infrastructure or areas with notable access roads, agriculture enterprises, or industry). A low-hazard potential classification indicates no expectation of life-loss and limited expected economic loss. Dam hazard classifications do not imply any information related to a dam's condition or likelihood of failure; rather, the classifications simply assess the potential for adverse impacts.

#### **Other Program Construction**

Other Program Construction provides funding for repairs in BIA-owned administrative buildings at 100 locations, telecommunication assets, and BIA-owned water and wastewater systems. The program also funds communication equipment replacement and zero emission vehicle fleet procurement.

The Other Program Construction program major activities include:


- Construction Program Management
- Telecommunications Improvement and Repair
- BIA agency and regional Facilities/Quarters Improvement and Repair (F/QI&R)
- Water and wastewater systems rehabilitation and repair

The Division of Facilities Management and Construction (DFMC), in partnership with the regional facilities and BIE programs, is responsible for the management and accomplishment of the facilities construction, repair, and improvement program and O&M programs provided through direct services or through the contracting and self-governance compacting processes authorized under Pub.L. 93-638. DFMC program management 1) develops, implements, and administers construction policies and procedures; 2) plans, formulates, executes, and manages facilities' budgets; and 3) provides fiscal and programmatic administration, management, monitoring, and evaluation of the facilities' programs on an IA-wide basis.

The Water Sanitation program focuses on eliminating issues with BIA/BIE drinking water and sanitation systems identified by the Environmental Protection Agency. The activity also supports strategic, tactical, and liaison support for the IA facilities management program.

Starting in 2023, BIA is part of the Department-wide Field Communication Modernization (DIFCOM) initiative to deploy up-to-date mobile broadband connectivity and provide employees working in the field with voice, video, and data capabilities across a broader set of missions.

The BIA construction program also supports the President's goal of transitioning to a fully Zero Emission Vehicle Federal fleet and necessary vehicle charging and refueling infrastructure. These acquisitions are a significant step towards eliminating tailpipe emissions of greenhouse gases which are currently the leading source of greenhouse gases that threaten the planet and harm U.S. communities.



# Public Safety & Justice Construction

#### PUBLIC SAFETY AND JUSTICE CONSTRUCTION

(DOLLARS IN THOUSANDS)

Subactivity	2022	2023	2024 Fixed Costs	2024 Internal Transfers	2024 Program Changes	2024	Change from 2023 Enacted
Program Element	Enacted	Enacted	(+/-)	(+/-)	(+/ <b>-</b> )	Request	(+/-)
Facilities Replacement/New Construction	30,500	33,500		( ' )	+15,000	-	+15,000
FTE							
Employee Housing	4,494	4,744			+2,750	7,494	+2,750
FTE							
Facilities Improvement and Repair	9,372	9,872			+6,000	15,872	+6,000
FTE							
Fire Safety Coordination	171	171				171	
FTE							
Fire Protection	3,274	3,274				3,274	
FTE							
Total Requirements	47,811	51,561			+23,750	75,311	+23,750
FTE							

#### **Summary of 2024 Program Changes:**

Request Component	Amount	FTE
Program Changes		
Facilities Replacement/New Construction	+15,000	
Employee Housing	+2,750	
Facilities Improvement and Repair	+6,000	
TOTAL, Program Changes	+23,750	

#### **Program Description:**

The Public Safety and Justice (PS&J) Construction program reflects the Administration's commitment to public safety in Indian Country, with engagement from Tribal communities. There are 65 public safety program sites and 132 detention and other PS&J facilities located in 18 States across Indian Country. This program supports PS&J facilities that prioritize the health and safety of detainees, employees, and the local community. The activity supports law enforcement, detention, and court facility replacement, improvements, and repairs, employee housing construction, fire safety improvements and repairs, and other various programs that support the mission of the BIA Office of Justice Services (OJS). The program is managed by the BIA Division of Management and Construction (DFMC).

#### **2024 Activities:**

The 2024 request supports:

- Replacement, construction, improvement, and repair of assets maintained under this program,
  which include law enforcement, detention, and court facilities, housing units, and a wide variety of
  other constructed assets such as warehouses, storage facilities, garages (quarters and non-quarters),
  and existing building operation support systems.
- Replacement, repair, and maintenance of fire alarm and fire sprinkler systems in IA facilities.

#### **Justification of 2024 Program Changes:**

The FY 2024 budget request for the Public Safety and Justice Construction program is \$75,311,000 and 0 FTE, a program change of +\$23,750,000 and 0 FTE from the 2023 Enacted.

#### **Facilities Replacement/New Construction (+\$15,000,000):**

This increase is part of an FY 2024 proposal approach to increase resources for BIA-administered programs that support public safety and justice in Indian country, including operations and construction programs that provide law enforcement, corrections, and court services. This increase provides additional resources for PS&J facility replacement or new construction projects. The total FY 2024 funding level for Facilities Replacement/New Construction will support the planning, design and construction for projects identified in the FY 2022 PS&J Site Assessment Capital Investment (SA-CI) pilot program which include replacement facilities at the following selected three sites:

- Cheyenne River Detention Center
- Standing Rock Detention Center
- Truxton Canon Agency Supai Jail

The SA-CI assessments have been completed. However, the scope of each project and cost estimates are in progress and consequently the type of funding, Facilities Replacement/New Construction or Facilities Improvement and Repair, has yet to be determined. Projects are prioritized based on critical health and safety needs.

#### **Employee Housing (+\$2,750,000):**

Affordable and habitable housing is a primary incentive for retention of PS&J personnel in Indian country which is often located in remote locations where available housing stock is limited. This BIA Construction program constructs Public Safety and Justice employee quarters using an approved standard design that meets all BIA building codes including the health and safety standards. This approach accelerates the preliminary design review and acceptance process. The increase in FY 2024 funding would support construction of up to 6 additional housing units.

#### **Facilities Improvement and Repair (+\$6,000,000):**

This increase will be used to support for the SA-CI program for PS&J facilities, an important tool to improve the efficiency and efficacy of construction project management. Following Tribal Consultations, Indian Affairs developed a pilot PS&J SA-CI Program in FY 2022, similar to the Education Construction SA-CI Program. This strategy allows Indian Affairs to utilize a data-driven process to identify and prioritize PS&J facilities in developing multi-year execution plans. Funding will also be used to fund additional minor improvement and repair projects at PS&J facilities.

#### **Public Safety and Justice Construction Overview:**

The Public Safety & Justice (PS&J) Construction program funds law enforcement, detention, and court facility replacement, improvements and repairs, employee housing construction, fire safety, and other programs that support the PS&J Construction programs, such as condition assessments. Assets maintained under this program also include a wide variety of other constructed assets such as warehouses, storage facilities, garages (quarters and non-quarters), and existing building operation support systems.

#### **Subactivity - Facilities Replacement/New Construction (FY 2024: \$48,500,000):**

#### Program Overview:

The PS&J Facilities Replacement/New Construction program provides funding to replace detention centers, Tribal courts, and law enforcement facilities in poor condition based on prioritization criteria jointly developed by DFMC and OJS. The program utilizes the SA-CI process, similar to that used in the BIE Education Construction program. This strategy allows Indian Affairs to utilize a data-driven process to identify and prioritize PS&J facilities in developing multi-year execution plans. The status of currently funded projects follows:

#### FY 2023 PS&J Construction Progress:

Hopi Detention Center: Construction is approximately 39% complete. The design-build construction contract was awarded in FY 2021.

Blackfeet Detention Center: The contract delivery method is changing from design-build to design-bid-build and was awarded in FY 2022. Design of the new facility is approximately 40% complete.

Mescalero Detention Center: The design-build construction contract was awarded in FY 2021. Construction is approximately 10% complete.

Sisseton-Wahpeton Detention Center: Design-Build construction contract was awarded and began in FY 2022, with design approximately 70% complete.

The following two sites were selected for the FY 2023 PS&J SA-CI pilot program:

- Northern Cheyenne Detention Center
- Wind River Adult Detention Center

#### FY 2024 PS&J Construction Projects:

FY 2024 PS&J Construction funds will support the planning, design, and construction of projects identified in the FY 2022 PS&J SA-CI pilot program in which three sites have been selected. Design-build construction allocations are dependent on the final cost estimates from the planning and design phases of each location. The three sites selected include:

- Cheyenne River Detention Center Request funds in 2024
- Standing Rock Detention Center Request funds in 2024

• Truxton Canon Agency - Supai Jail – Request funds in 2024

#### Subactivity - Employee Housing (FY 2024: \$7,494,000):

#### Program Overview:

PS&J Employee Housing is constructed using a pre-approved standard design that meets IA-adopted building codes and standards, including health and safety standards. This approach accelerates the preliminary design review and acceptance process. FY 2024 Employee Housing projects will be selected based on existing prioritization criteria established by OJS.

#### **Subactivity - Facilities Improvement and Repair (FI&R) (FY 2024: \$15,872,000):**

#### Program Overview:

The FI&R program prioritizes health and safety deficiency improvements, repairs, and renovation projects at law enforcement, detention, and court facilities.

#### Minor Improvement and Repair (MI&R) [\$11,472,000]:

The MI&R program assists in maintaining the IA real property portfolio assets at an operational level and extends the useful life of IA assets. MI&R projects support IA compliance with the American Correctional Association Core Jail Standards, accessibility requirements, EPA requirements, and other life safety and health code requirements. The MI&R program funds the disposal of assets no longer needed for the program and the abatement of any environmental hazards required to support demolition. MI&R project are prioritized based on data derived from facility condition assessments and the SA-CI Program. This strategy allows Indian Affairs to utilize a data-driven process to identify and prioritize PS&J facilities in developing multi-year execution plans.

#### Facilities Condition Assessments (FCA) [\$900,000]:

The FCA program funds comprehensive facility assessments of law enforcement, detention, and court facilities. FCA identify new Deferred Maintenance (DM) needs, validate existing DM items, and include a computation of the Current Replacement Value (CRV) of each asset, which is critical in calculating the asset's Facility Condition Index (FCI). FCA include the inspection of critical elements such as life safety systems, HVAC systems, electrical systems, structural integrity, and other elements.

#### **Emergency Repair [\$600,000]:**

The Emergency Repair program provides funding for facilities-related expenses necessary to mitigate or correct immediate threats to life or property at law enforcement, detention, and court facilities.

#### **Environmental Projects [\$1,000,000]:**

The Environmental Projects program funds correction of environmental-related deficiencies at law enforcement, detention, and court facilities. Key areas for compliance include storage tank management, toxic substance management, hazardous materials/waste management, water quality management, and air quality management.

#### Portable Office Buildings [\$1,900,000]:

The Portable Office Buildings program funds the construction, transportation, repair, installation, and relocation of portable office buildings at law enforcement, detention, and court facilities. The program includes the construction of infrastructure associated with law enforcement, detention, and court facilities, to include utilities, vehicle accommodation, and pedestrian walkways. The program was introduced to provide temporary space for programs when the operations are critical to public safety and new construction funding is not available.

#### **Subactivity - Fire Safety Coordination (FY 2024: \$171,000):**

#### Program Overview:

This subactivity funds coordination of the Structural Fire Protection Program (SFPP), which ensures safe law enforcement, detention, and court facilities. The program works with non-IA fire agencies such as other Federal, Tribal, State, county, and municipal fire departments as a resource for fire training or information pertaining to the fire service that may affect IA.

#### **Subactivity - Fire Protection (FY 2024: \$3,274,000):**

#### Program Overview:

The Structural Fire Protection Program (SFPP) promotes and monitors compliance with the National Fire Protection Association (NFPA) codes, Occupational Safety and Health Act (OSHA) requirements, and Federal law. The SFPP provides structural fire protection systems for law enforcement, detention, and court facilities. This includes upgrading or replacing fire alarm and automatic sprinkler systems as necessary. The SFPP provides ongoing replacement and repairs of eligible fire trucks, stations, and equipment. The SFPP also funds the assessment of fire protection systems and provides training to maintenance staff on preventive maintenance requirements to ensure the functionality of life safety systems.

#### **Automatic Sprinkler System [\$1,304,500]:**

The Automatic Sprinkler System program funds the improvement and repair of automatic fire sprinkler systems at law enforcement, detention and court facilities.

#### **Fire Equipment [\$295,000]:**

The Fire Equipment program funds the replacement of firefighting equipment, which is damaged, contaminated, or beyond repair, such as fire hoses, nozzles, and hand tools.

#### Fire Alarm Systems [\$1,474,500]:

The Fire Alarm Systems program funds the improvement and repair of fire detection and alarm systems at law enforcement, detention, and court facilities.

#### **Structural Firefighter Training [\$200,000]:**

The Structural Firefighter Training program funds the training of structural firefighters. Annual firefighter training is offered to all IA locations and to Tribal fire departments that provide structural fire protection to IA facilities. Training includes an Introduction to Firefighting, which provides the

foundation for firefighting and Advanced Firefighter Training, which provides training for search and rescue operations, fire control and fire extinguishment. Liquid Petroleum Gas (LPG) emergency and vehicle extrication training courses are also available.

Indian Affairs
Public Safety and Justice Construction Five-Year Plan -- FY 2024 - 2028

Fund Year	Priority Within the FY	Facility or Unit/Program Name	Project Title	Cong. District	Total Project Cost	Funded to Date	Funding Request	Remaining to be Funded	Future Years of Plan with Funding	Investment Category/ Work Classification	Funding Sources for Other Phases	DOI Score
2024	1	Facilities Replacement / New Construction	Cheyenne River Detention Center (FY2022 SA-CI)	SD - At Large	TBD	14,326	TBD	0				83
2024	2	Facilities Replacement / New Construction	Standing Rock Detention Center (FY2022 SA-CI)	ND - 00	TBD	0	TBD	0				91
2024	3	Facilities Replacement / New Construction	Truxton Canyon Agency (Supai Jail) (FY2022 SA-CI)	AZ - 02	TBD	0	TBD	0				65
			Facilities Replacement / New Construction				48,500					
2024		Employee Housing and Repair	Multiple projects at various locations new construction				7,494					
			Employee Housing				7,494					
2024		Minor Facilities Improvement and Repair	Multiple projects at various locations				11,472		Ongoing			
2024		Condition Assessments	Multiple projects at various locations				900		Ongoing			
2024		Emergency repair projects	Multiple projects at various locations				600		Ongoing			
2024		Environmental projects	Multiple projects at various locations				1,000		Ongoing			
2024		Portable LE/Detention buildings	Multiple projects at various locations				1,900		Ongoing			
			Facilities Improvement and Repair				15,872					
2024		Fire Safety Coordination	IA Fire Protection Program				171		Ongoing			
2024		Other Fire Protection	Multiple projects at various locations				3,274		Ongoing			
			Fire Protection				3,445					
			2024 Total Public Safety & Justice Construction				75,311					

Indian Affairs Public Safety and Justice Construction Five-Year Plan -- FY 2024 - 2028

Fund Year	Priority Within the FY	Facility or Unit/Program Name	Project Title	Cong. District	Total Project Cost	Funded to Date	Funding Request	Remaining to be Funded	Future Years of Plan with Funding	Investment Category/ Work Classification	Funding Sources for Other Phases	DOI Score
2025	1	Facilities Replacement / New Construction	Truxton Canyon Agency (Supai Jail) (FY2022 SA-CI)	AZ -02	TBD	0	TBD	0				65
2025	2	Facilities Replacement / New Construction	Winnebago Detention (Omaha Tribal Police Dept.) (FY2022 SA-CI)	NE -01	TBD	0	TBD	0				69
2025	3	Facilities Replacement / New Construction	Truxton Canyon Agency Detention Center (Hualapai Adult Detention Center) (FY2022 SA-CI)	AZ -02	TBD	0	TBD	0				90
			Facilities Replacement / New Construction				48,500					
2025		Employee Housing and Repair	Multiple projects at various locations				7,494					
			Employee Housing				7,494					
2025		Minor Facilities Improvement and Repair	Multiple projects at various locations				11,472		Ongoing			
2025		Condition Assessments	Multiple projects at various locations				900		Ongoing			
2025		Emergency repair projects	Multiple projects at various locations				600		Ongoing			
2025		Environmental projects	Multiple projects at various locations				1,000		Ongoing			
2025		Portable LE/Detention buildings	Multiple projects at various locations				1,900		Ongoing			
			Facilities Improvement and Repair				15,872					
2025		Fire Safety Coordination	IA Fire Protection Program				171		Ongoing			
2025		Other Fire Protection	Multiple projects at various locations				3,274		Ongoing			
			Fire Protection				3,445					
			2025 Total Public Safety & Justice Construction				75,311	_		_		

Indian Affairs Public Safety and Justice Construction Five-Year Plan -- FY 2024 - 2028

Fund Year	Priority Within the FY	Facility or Unit/Program Name	Project Title	Cong. District	Total Project Cost	Funded to Date	Funding Request	Remaining to be Funded	Future Years of Plan with Funding	Investment Category/ Work Classification	Funding Sources for Other Phases	DOI Score
2026	1	Facilities Replacement / New Construction	Truxton Canyon Agency Detention Center (Hualapai Adult Detention Center) (FY2022 SA-CI)	AZ -02	TBD	0	TBD	0				90
2026	2	Facilities Replacement / New Construction	Northern Cheyenne Detention Center (FY2023 SA-CI)	SD - At Large	TBD	0	TBD	0				
2026	3	Facilities Replacement / New Construction	Wind River Adult Detention Center (FY2023 SA-CI)	WY - 00	TBD	0	TBD	0				
2026		Facilities Replacement / New Construction	TBD		TBD		TBD					
			Facilities Replacement / New Construction				48,500					
2026		Employee Housing and Repair	Multiple projects at various locations				7,494					
			Employee Housing				7,494					
2026		Minor Facilities Improvement and Repair	Multiple projects at various locations				11,472		Ongoing			
2026		Condition Assessments	Multiple projects at various locations				900		Ongoing			
2026		Emergency repair projects	Multiple projects at various locations				600		Ongoing			
2026		Environmental projects	Multiple projects at various locations				1,000		Ongoing			
2026		Portable LE/Detention buildings	Multiple projects at various locations				1,900		Ongoing			
			Facilities Improvement and Repair				15,872					
2026		Fire Safety Coordination	IA Fire Protection Program				171		Ongoing			
2026		Other Fire Protection	Multiple projects at various locations				3,274		Ongoing			
			Fire Protection	•			3,445					
			2026 Total Public Safety & Justice Construction				75,311					

# Indian Affairs Public Safety and Justice Construction Five-Year Plan -- FY 2024 - 2028

Fund Year	Priority Within the FY	Facility or Unit/Program Name	Project Title	Cong. District	Total Project Cost	Funded to Date	Funding Request	Remaining to be Funded	Future Years of Plan with Funding	Investment Category/ Work Classification	Funding Sources for Other Phases	DOI Score
2027		Facilities Replacement / New Construction	Multiple projects at various locations				48,500					
			Facilities Replacement / New Construction				48,500					
2027		Employee Housing and Repair	Multiple projects at various locations				7,494					
			Employee Housing				7,494					
2027		Minor Facilities Improvement and Repair	Multiple projects at various locations				11,472		Ongoing			
2027		Condition Assessments	Multiple projects at various locations				900		Ongoing			
2027		Emergency repair projects	Multiple projects at various locations				600		Ongoing			
2027		Environmental projects	Multiple projects at various locations				1,000		Ongoing			
2027		Portable LE/Detention buildings	Multiple projects at various locations				1,900		Ongoing			
			Facilities Improvement and Repair				15,872					
2027		Fire Safety Coordination	IA Fire Protection Program				171		Ongoing			
2027		Other Fire Protection	Multiple projects at various locations				3,274		Ongoing			
			Fire Protection				3,445					
			2027 Total Public Safety & Justice Construction				75,311					

# Indian Affairs Public Safety and Justice Construction Five-Year Plan -- FY 2024 - 2028

Fund Year	Priority Within the FY	Facility or Unit/Program Name	Project Title	Cong. District	Total Project Cost	Funded to Date	Funding Request	Remaining to be Funded	Future Years of Plan with Funding	Investment Category/ Work Classification	Funding Sources for Other Phases	DOI Score
2028		Facilities Replacement / New Construction	Multiple projects at various locations				48,500					
			Facilities Replacement / New Construction				48,500					
2028		Employee Housing and Repair	Multiple projects at various locations				7,494					
			Employee Housing				7,494					
2028		Minor Facilities Improvement and Repair	Multiple projects at various locations				11,472		Ongoing			
2028		Condition Assessments	Multiple projects at various locations				900		Ongoing			
2028		Emergency repair projects	Multiple projects at various locations				600		Ongoing			
2028		Environmental projects	Multiple projects at various locations				1,000		Ongoing			
2028		Portable LE/Detention buildings	Multiple projects at various locations				1,900		Ongoing			
			Facilities Improvement and Repair				15,872					
2028		Fire Safety Coordination	IA Fire Protection Program				171		Ongoing			
2028		Other Fire Protection	Multiple projects at various locations				3,274		Ongoing			
			Fire Protection				3,445					
			2028 Total Public Safety & Justice Construction				75,311					

#### **BUREAU OF INDIAN AFFAIRS**

#### **Project Data Sheet**

Total Project Score/Ranking: 83 Planned Funding FY 2024: TBD

Funding Source: Public Safety & Justice Construction - Facility Replacement / New Construction

#### **Project Identification**

Project Title: Cheyenne River Adult Detention Center

Project Number: TBD (A01-23-001)

Unit/Facility Name: Cheyenne River Adult Detention Center

Region/Area/District: Great Plains Congressional District: At-Large

State: SD

#### **Project Justification**

#	DOI Asset Code	Real Property Unique ID #	API:	FCI-Before:
1	35220000 : Bldg Prisons and Detention Centers	A01R0102105	100	0.6213
2	Grounds/Site Work	Maximo ID: AB108532	N/A	N/A

#### **Project Description:**

Cheyenne River Adult Detention Center consists of 2 permanent structures. It is located in Eagle Butte, SD. All new facilities will conform to Federal Sustainable Building requirements which require projects to 1) be designed using green building products, 2) conserve water and energy resources to the greatest extent possible, and 3) for new construction projects greater than 25,000 gross square feet, be designed to achieve net zero emissions by 2030. Upon completion of the new facility, the existing structures will be demolished or transferred.

#### **Scope of Benefits (SB):**

The construction of the new Detention Center will improve the safety and functionality of facilities for the program's stakeholders and will support the Department's plan to improve Public Safety and Justice programs by ensuring that facilities are in fair or better condition as measured by the Facility Condition Index (FCI).

This project supports Indian Affairs (IA) core mission by administering its trust responsibilities and implementing self-determination policies on behalf of Tribal Governments, American Indians and Alaskan Natives and by strengthening Tribal communities through the development of self-sustaining economies and improved human and physical infrastructure.

- Restore & Protect High Visitation / Public Use Facilities
- Improve ADA Accessibility
- Remediate Poorest FCI Facilities
- 2.1 Reduce Deferred Maintenance
- 2.2 Leverage Funding / Pursue Partnering Opportunities
- 2.3 Reduce Annual Operating Costs
- 2.4 Replacement of Assets

- 3.1 Address Safety Issues
- 3.2 Protect Employees / Improve Retention
- 4.1 Modernize Infrastructure

#### **Investment Strategy (IS):**

- The entire project will be considered capital improvement.
- The current existing Deffered Maintenance Work Order (DMWO) list, upon completion of the project, will be reduced to zero.
- New facility will reduce the Operations and Maintenance (O&M) costs to those related to ongoing maintenance of new equipment, which will provide a net reduction in O&M funding from current levels.

#### **Consequences of Failure to Act (CFA):**

Without this project, operation and maintenance costs will continue to increase due to increasingly poor system performance. Employee and Inmate safety will also continue to be impaired by inadequate facilities incapable of addressing modern detention requirements.

#### **Ranking Categories:**

Category	Percent	Score
FCI Rating:	n/a	0.6213
API Rating:	n/a	100
API/FCI Score:	(40%)	40
SB Score:	(20%)	20
IS Score:	(20%)	14
CFA Score:	(20%)	9
Total Score:	(100%)	83

Combined ranking factors = (0.40 x API/FCI score) + (0.20 x SB score) + (0.20 x IS score) + (0.20 x CFA score)

#### **Capital Asset Planning**

Capital Plan Business Case Required: Yes VE Study: Scheduled TBD, Completed TBD

#### **Project Costs and Status**

#### **Project Cost Estimate (this PDS):**

Activity	Dollars in th	ousands	Percent
Maintenance/Repair Work:	\$	0	TBD
Capital Improvement Work:	\$	TBD	TBD
Total:	\$	TBD	TBD

#### **Project Funding History (entire project):**

History	Dollar	rs in thousands
Funded to Date:	\$	14,326
FY 2024 Public Safety & Justice Construction Funding (this PDS):	\$	TBD
FY 2024 [FLREA/FLTP/Donation, etc.] Funding:	\$	0
Future Funding to Complete Project:	\$	0
Total:	\$	TBD

Class of Estimate: A B C D

Estimate Escalated to: N/A

#### **Planning and Design Funds:**

Planning Funds Received in FY 2024: \*\$ TBD

Design Funds Received in FY 2024: \*\$ TBD

\* These amounts for planning and design are included in the total formulated to the FY 2024 budget on this project data sheet.

#### **Major Milestones**

Construction Award/Start

Scheduled: TBDActual: TBD

#### Project Complete

Scheduled: TBDActual: TBD

#### **Project Data Sheet**

Prepared/Last Updated: 02/2023

DOI Approved: YES

#### **Annual Operations & Maintenance Costs \$**

Current: \$ 292,956 Projected: \$ 219,717 Net Change: -\$ 73,239

#### **BUREAU OF INDIAN AFFAIRS**

#### **Project Data Sheet**

Total Project Score/Ranking: 91 Planned Funding FY 2024: TBD

Funding Source: Public Safety & Justice Construction – Facility Replacement / New Construction

#### **Project Identification**

Project Title: Standing Rock Detention Center

Project Number: TBD (A10-23-004)

Unit/Facility Name: Standing Rock Detention Center

Region/Area/District: Great Plains

Congressional District: 00

State: ND

#### **Project Justification**

#	DOI Asset Code	Real Property Unique ID #	API:	FCI-Before:
1	35220000 : Bldg Prisons and Detention Centers	A10R0100051	100	0.4745
2	35410000 : Bldg Warehouses	A10R0100199	50	0.0000
3	35220100 : Bldg Adult and Juvenile Detention Center	A1000367620000000	100	0.0227
4	Grounds/Site Work	Maximo ID: AB108570	N/A	N/A

#### **Project Description:**

Standing Rock Detention Center consists of 4 permanent structures. It is located in Fort Yates, ND. All new facilities will conform to Federal Sustainable Building requirements which require projects to 1) be designed using green building products, 2) conserve water and energy resources to the greatest extent possible, and 3) for new construction projects greater than 25,000 gross square feet, be designed to achieve net zero emissions by 2030. Upon completion of the new facility, the existing structures will be demolished or transferred.

#### Scope of Benefits (SB):

The construction of the new Detention Center will improve the safety and functionality of facilities for the program's stakeholders and will support the Department's plan to improve Public Safety and Justice programs by ensuring that facilities are in fair or better condition as measured by the Facility Condition Index (FCI).

This project supports Indian Affairs (IA) core mission by administering its trust responsibilities and implementing self-determination policies on behalf of Tribal Governments, American Indians and Alaskan Natives and by strengthening Tribal communities through the development of self-sustaining economies and improved human and physical infrastructure.

- Restore & Protect High Visitation / Public Use Facilities
- Improve ADA Accessibility
- Remediate Poorest FCI Facilities
- 2.1 Reduce Deferred Maintenance
- 2.2 Leverage Funding / Pursue Partnering Opportunities
- 2.3 Reduce Annual Operating Costs

- 2.4 Replacement of Assets
- 3.1 Address Safety Issues
- 3.2 Protect Employees / Improve Retention
- 4.1 Modernize Infrastructure

#### **Investment Strategy (IS):**

- The entire project would be considered capital improvement.
- The current existing DMWO list, upon completion of the project, will be reduced to zero.
- New facility will reduce the Operations and Maintenance costs to those related to ongoing maintenance of new equipment, which will provide a net reduction in O&M funding from current levels.

#### **Consequences of Failure to Act (CFA):**

Without this project, operation and maintenance costs will continue to increase due to increasingly poor system performance. Employee and Inmate safety will also continue to be impaired by inadequate facilities incapable of addressing modern detention requirements.

#### **Ranking Categories:**

Category	Percent	Score
FCI Rating:	n/a	0.2707
API Rating:	n/a	83
API/FCI Score:	(40%)	40
SB Score:	(20%)	20
IS Score:	(20%)	17
CFA Score:	(20%)	14
<b>Total Score:</b>	(100%)	91

Combined ranking factors = (0.40 x API/FCI score) + (0.20 x SB score) + (0.20 x IS score) + (0.20 x CFA score)

#### **Capital Asset Planning**

Capital Plan Business Case Required: Yes VE Study: Scheduled TBD, Completed TBD

#### **Project Costs and Status**

#### **Project Cost Estimate (this PDS):**

Activity	Dollars in th	ousands	Percent
Maintenance/Repair Work:	\$	0	TBD
Capital Improvement Work:	\$	TBD	TBD
Total:	\$	TBD	TBD

#### **Project Funding History (entire project):**

History	Dollar	s in thousands
Funded to Date:	\$	0
FY 2024 Public Safety & Justice Construction Funding (this PDS):	\$	TBD
FY 2024 [FLREA/FLTP/Donation, etc.] Funding:	\$	0
Future Funding to Complete Project:	\$	0
Total:	<u>\$</u>	TDB

Class of Estimate: A B C D

Estimate Escalated to: N/A

#### **Planning and Design Funds:**

Planning Funds Received in FY 2024: \*\$ TBD

Design Funds Received in FY 2024: \*\$ TBD

\* These amounts for planning and design are included in the total formulated to the FY 2024 budget on this project data sheet.

#### **Major Milestones**

Construction Award/Start

Scheduled: TBDActual: TBD

#### Project Complete

Scheduled: TBDActual: TBD

#### **Project Data Sheet**

Prepared/Last Updated: 02/2023

DOI Approved: YES

#### **Annual Operations & Maintenance Costs \$**

Current: \$ 431,153 Projected: \$ 323,365 Net Change: -\$ 107,788

#### **BUREAU OF INDIAN AFFAIRS**

#### **Project Data Sheet**

Total Project Score/Ranking: 65 Planned Funding FY 2024: TBD

Funding Source: Public Safety & Justice Construction - Facility Replacement / New Construction

#### **Project Identification**

Project Title: Truxton Canyon Agency (Supai Jail)

Project Number: TBD (H68-23-005)

Unit/Facility Name: Truxton Canyon Agency (Supai Jail)

Region/Area/District: Western Congressional District: 02

State: AZ

#### **Project Justification**

#	DOI Asset Code	Real Property Unique ID #	API:	FCI-Before:
1	35220000 : Bldg Prisons and Detention Centers	H68R1101010	100	1.3426
2	AUC Havasupai Law Enforcement Facility	Maximo ID: AB263444	0	0.9598
	BUILDING \ LAWENFOR \ LECENT	Wiaximo ID. AB203444	U	0.9396
3	35500000 : Bldg Industrial	H68R1101031	50	2.4757
4	35100000 : Bldg Office	H68R1101035	60	0.0110
5	Grounds/Site Work	Maximo ID: AB108572	N/A	N/A

#### **Project Description:**

Supai Jail (Havasupai Holding Center) consists of 5 permanent structures. It is located in Supai, AZ. All new facilities will conform to Federal Sustainable Building requirements which require projects to 1) be designed using green building products, 2) conserve water and energy resources to the greatest extent possible, and 3) for new construction projects greater than 25,000 gross square feet, be designed to achieve net zero emissions by 2030. Upon completion of the new facility, the existing structures will be demolished or transferred.

#### **Scope of Benefits (SB):**

The construction of the new Detention Center will improve the safety and functionality of facilities for the program's stakeholders and will support the Department's plan to improve Public Safety and Justice programs by ensuring that facilities are in fair or better condition as measured by the Facility Condition Index (FCI).

This project supports Indian Affairs (IA) core mission by administering its trust responsibilities and implementing self-determination policies on behalf of Tribal Governments, American Indians and Alaskan Natives and by strengthening Tribal communities through the development of self-sustaining economies and improved human and physical infrastructure.

- Restore & Protect High Visitation / Public Use Facilities
- Improve ADA Accessibility
- Remediate Poorest FCI Facilities
- 2.1 Reduce Deferred Maintenance

- 2.2 Leverage Funding / Pursue Partnering Opportunities
- 2.3 Reduce Annual Operating Costs
- 2.4 Replacement of Assets
- 3.1 Address Safety Issues
- 3.2 Protect Employees / Improve Retention
- 4.1 Modernize Infrastructure

#### **Investment Strategy (IS):**

- The entire project would be considered capital improvement.
- The current existing DMWO list, upon completion of the project, will be reduced to zero.
- New facility will reduce the Operations and Maintenance costs to those related to ongoing maintenance of new equipment, which will provide a net reduction in O&M funding from current levels.

#### **Consequences of Failure to Act (CFA):**

Without this project operation and maintenance costs will continue to increase due to increasingly poor system performance. Employee and Inmate safety will also continue to be impaired by inadequate facilities incapable of addressing modern detention requirements.

#### **Ranking Categories:**

Category	Percent	Score
FCI Rating:	n/a	0.3262
API Rating:	n/a	74
API/FCI Score:	(40%)	15
SB Score:	(20%)	20
IS Score:	(20%)	17
CFA Score:	(20%)	12
<b>Total Score:</b>	(100%)	64

Combined ranking factors = (0.40 x API/FCI score) + (0.20 x SB score) + (0.20 x IS score) + (0.20 x CFA score)

#### **Capital Asset Planning**

Capital Plan Business Case Required: Yes VE Study: Scheduled TBD, Completed TBD

#### **Project Costs and Status**

#### **Project Cost Estimate (this PDS):**

Activity	Dollars in	thousands	Percent	
Maintenance/Repair Work:	\$	0	TBD	
Capital Improvement Work:	\$	TBD	TBD	
Total:	\$	TBD	TBD	

#### **Project Funding History (entire project):**

History	Dollar	s in thousands
Funded to Date:	\$	0
FY 2024 Public Safety & Justice Construction Funding (this PDS):	\$	TBD
FY 2024 [FLREA/FLTP/Donation, etc.] Funding:	\$	0
Future Funding to Complete Project:	\$	TBD
Total:	\$	TBD

#### Class of Estimate: A B C D

Estimate Escalated to: N/A

#### **Planning and Design Funds:**

Planning Funds Received in FY 2024: \*\$ TBD Design Funds Received in FY 2024: \*\$ TBD

\* These amounts for planning and design are included in the total formulated to the FY 2024 budget on this project data sheet.

#### **Major Milestones**

Construction Award/Start

Scheduled: TBDActual: TBD

#### **Project Complete**

Scheduled: TBDActual: TBD

#### **Project Data Sheet**

Prepared/Last Updated: 02/2023

DOI Approved: YES

#### **Annual Operations & Maintenance Costs \$**

Current: \$ 102,354 Projected: \$ 76,766 Net Change: -\$ 25,588

# Resources Management Construction

#### RESOURCES MANAGEMENT CONSTRUCTION

(Dollars in thousands)

			2024 Fixed	2024 Internal	2024 Program		Change from
Subactivity	2022	2023	Costs	Transfers	Changes	2024	2023
Program Element	Enacted	Enacted	(+/-)	(+/-)	(+/-)	Request	(+/-)
Irrigation Project Construction	28,710	28,716	+25		+4,560	33,301	+4,585
Navajo Indian Irrigation Project	3,414	3,420	+16			3,436	+16
FTE	1	1				1	
Irrigation Projects-Rehabilitation	25,296	25,296	+9		+4,560	29,865	+4,569
[WIIN Act]	[10,000]	[10,000]				[10,000]	
FTE							
Engineering and Supervision	2,706	2,758	+57			2,815	+57
FTE	8	8				8	
Survey and Design	1,016	1,016				1,016	
FTE							
Federal Power Compliance (FERC)	665	671	+9			680	+9
FTE	1	1				1	
Dam Projects:	40,963	42,052	+146		+10,341	52,539	+10,487
Safety of Dams	34,689	34,778	+130			34,908	+130
FTE	12	12				12	
Dam Maintenance	6,274	7,274	+16		+10,341	17,631	+10,357
FTE	6	6			+4	10	+4
Total Requirements	74,060	75,213	+237		+14,901	90,351	+15,138
FTE	28	28			+4	32	+4

#### **Summary of 2023 Program Changes**

Request Component	Amount	FTE
Program Changes		
Irrigation Project Construction		
Irrigation Projects-Rehabilitation	+4,560	
Dam Projects:		
Dam Maintenance	+10,341	+4
TOTAL, Program Changes	+14,901	+4

#### **Program Description:**

The Resources Management Construction program supports the President's commitment to clean, safe drinking water and water infrastructure in Indian Country and all communities. The program addresses deferred maintenance projects for dams, irrigation projects and systems, and power projects in Indian Country. The Indian Affairs (IA) Division of Water and Power provides management and program oversight, technical assistance, training, and other support as needed.

#### **2024 Activities:**

The 2024 request supports:

- Planning, design, and implementation of rehabilitation construction activities at 17 congressionally authorized Indian irrigation projects.
- Planning, design, and implementation of dam safety construction projects with a large emphasis on Neopit and Tufa Stone Dams.

#### **Justification of 2024 Program Changes:**

The FY 2024 budget request for the Resources Management Construction program is \$90,351,000 and 32 FTE, a program change of +\$14,901,000 and +4 FTE from the 2023 Enacted.

#### **Irrigation Projects-Rehabilitation (+\$4,560,000):**

The funding increase will support rehabilitation of the power system of the San Carlos Irrigation Project which is long overdue for improvements. Indian Affairs will use the funding to rehabilitate and modernize substations and related components, that were identified in recent studies as the highest risk infrastructure. Funding will address critical deferred maintenance and will improve operations, and financial status of the system.

#### Dam Maintenance (+\$10,341,000 / +4 FTE):

The funding increase will expand the program to address non-routine maintenance activities and address identified dam safety issues at high-risk program dams.

Three of the dams this program plans to focus on in FY 2024 are the Ghost Hawk Dam, Neopit Dam and the Owhi Dam. Ghost Hawk Dam is a high hazard dam located on the Rosebud Indian Reservation in South Dakota. The dam does not have an operational outlet works and is incapable of passing the required inflows. Neopit Dam is a high hazard dam on the Menominee Indian Reservation in Wisconsin. The dam does not have an operational outlet works and is incapable of passing the required inflows. Owhi Dam is a high hazard dam on the Colville Indian reservation in Washington. The dam does not have an operational outlet works and is incapable of passing the required inflows. These facilities are currently undergoing design and are planned for FY 2024 construction.

#### **Resources Management Construction Overview:**

The Resources Management Construction program serves Indian communities by assisting Tribes in the management of water delivery assets consistent with applicable Federal, Tribal, and State laws. IA provides management and program oversight, technical assistance, training and other support to dam programs, irrigation projects and systems, and power projects in Indian Country.

The program is continually applying new technology to improve the management of irrigation, power and dam safety programs. Examples include enhanced remote sensing and live feed camera technology, Unmanned Aerial Vehicle inspection, mapping and inventory of all projects with Geographical

Information System (GIS) technology, implementation of computerized asset maintenance management system, continued improvements to the billing and collection system for the irrigation projects, and implementation of an online rate setting tool for the irrigation projects. Additionally, the program leverages a cooperative agreement with California Polytechnic University's Irrigation Training and Research Center (ITRC) to assist with training of field staff and development of Modernization Studies and Financial Sustainability studies for specific irrigation projects.

The Resources Management Construction activity is composed of the following subactivities: Irrigation Project Construction, Engineering and Supervision, Survey and Design, Federal Power Compliance (Federal Energy Regulatory Commission or FERC), and Dam Projects.

#### Subactivity - Irrigation Project Construction (FY 2024: \$33,301,000; FTE: 1):

#### Program Overview:

This program provides management, oversight, and engineering technical assistance to the irrigation projects under IA's jurisdiction. The program addresses deferred maintenance needs at 17 congressionally authorized irrigation projects. These 17 irrigation projects are located on Indian reservations across the Rocky Mountain, Northwest, Southwest, Navajo and Western Regions. IA also has irrigation systems in its inventory which are non-revenue-generating that are mainly used for subsistence gardening.

Indian irrigation projects provide water vital to agricultural production in the western United States. Serving over 25,000 customers in 10 western States, irrigation projects provide irrigation water to over 800,000 acres through over 52,000 structures and 6,000 miles of canals and drains. The IA owns, operates, and maintains the projects, providing the manpower, materials, and equipment to operate and maintain these projects.

The current water users on IA projects include the Tribes, individual Indian landowners, non-Indian landowners, and Indian and non-Indian lessees of Indian lands. The mix of fee and trust lands, along with the delivery of Indian and non-Indian water rights to both Indian and non-Indian customers, makes IA irrigation different from most other irrigation projects.

#### Navajo Indian Irrigation Project [\$3,436,000; FTE: 1]:

This program funds construction and deferred maintenance rehabilitation of the Navajo Indian Irrigation Project (NIIP). All work is accomplished by IA staff and through a reimbursable agreement with the DOI Bureau of Reclamation or a Pub.L. 93-638 contract with the Navajo Nation. The construction of the NIIP is authorized under Pub.L. 87-483, as amended (Pub. L. 111-11), for the purposes of delivering water for the irrigation of irrigable and arable lands. The legislation authorized the Secretary of the Interior to construct, operate, and maintain the NIIP for the principal purpose of furnishing irrigation water for up to 110,630 acres of land. The NIIP design is comprised of 11 blocks; with each block delivering water to approximately 10,000 acres. Construction of the project began in 1964. Currently, the irrigation delivery system can deliver water to approximately 80,488 acres, through eight completed blocks and a portion of block 9.

#### **Irrigation Projects-Rehabilitation [\$29,865,000]:**

The irrigation rehabilitation program addresses critical deferred maintenance, construction work and emergency failures on IA owned and operated irrigation facilities, with an emphasis placed on infrastructure rehabilitation that addresses health and safety concerns for IA employees and the public. Projects are prioritized in accordance with the Department and Indian Affairs Asset Management Plan, the rehabilitation priority index (RPI), Facility Condition Index (FCI), Asset Priority Index (API), and considers the risk associated with the loss of water delivery to all or a portion of the irrigation facility. Modernization Study results are incorporated into all rehabilitation projects to improve resource utilization and water delivery service as most facilities are reaching 100 years old.

#### Subactivity - Engineering and Supervision (FY 2024: \$2,815,000; FTE: 8):

#### Program Overview:

This subactivity provides oversight and technical support to the 17 irrigation and three power projects at both Region and project levels to ensure Federal assets are protected and in compliance with laws and regulations. The program also ensures projects are operated and maintained in an efficient manner, while providing good customer service. Support and assistance include asset management, budgeting, technical assistance, operations and maintenance billing and collection activities, program oversight and reviews, and a variety of other technical support functions. This account funds the IA Irrigation and Power staff within Central and Regional irrigation engineering positions.

#### Subactivity - Survey and Design (FY 2024: \$1,016,000):

#### Program Overview:

This program provides the planning and technical support activities for Irrigation Resources Management Construction and develops information required for rehabilitation and maintenance efforts for the irrigation projects owned, operated, and maintained by IA. The program 1) conducts modernization studies on irrigation projects to assist in prioritization of deferred maintenance project activities; 2) performs comprehensive condition assessments on power utilities and irrigation projects to meet the Department and IA Asset Management responsibilities; 3) implements project financial sustainability studies to assist Tribal efforts to improve and promote local and regional agricultural economies; 4) maintains project inventories and data, including the development of map data books and decision support systems specific to the Irrigation and Power Projects; 5) undertakes irrigated land classification studies, mapping, and other technical activities, in direct support of developing critical information used to manage irrigation projects and systems; and 6) updates construction cost estimates for the asset management database that provides deferred maintenance estimates.

#### **Subactivity - Federal Power Compliance (FY 2024: \$680,000; FTE: 1):**

#### Program Overview:

There are approximately 200 hydroelectric and other facilities currently on, or affecting, Indian lands and resources. This program partners with affected Indian Tribes to implement Secretarial authorities under Part I of the Federal Power Act (FPA) (16 U.S.C. 739a-825r) to improve Tribal capacity to conduct research and participate in governmental efforts affecting or potentially affecting important Indian

resources. Actions under this program generally include: 1) identification of non-Federal hydroelectric projects affecting Indian reservations, Indian trust resources (e.g., land, fish, wildlife, and cultural resources) and/or other resources important to Indian Tribes; 2) development and implementation of studies to address potential effects of existing or proposed hydroelectric projects on fish and wildlife, water supply, cultural resources, and Tribal economies; 3) development of settlement agreements, license recommendations, terms and conditions, and amendments to address project effects on Indian resources; and 4) long-term implementation of settlement agreements and other measures necessary to protect Tribal interests. Program activities also cover Trial-Type Hearings and Alternatives Analyses pursuant to the Energy Policy Act of 2005 (EPA Act of 2005).

#### Subactivity - Dam Projects (FY 2024: \$52,539,000; FTE: 22):

#### Program Overview:

#### Safety of Dams [\$34,908,000; FTE: 12]:

The Indian Dams Safety Act of 1994 (Pub. L. 103-302) established that IA is responsible for all dams on Indian lands. The Safety of Dams (SOD) inventory currently includes 141 high- or significant-hazard potential dams on 42 Indian reservations. Additionally, through responses to inventory request letters the program sent to Indian Tribes as required by the Water Infrastructure Improvements for the Nation Act of 2016, there are over 1,000 unclassified, potentially hazardous dams. It is expected that some of these dams may become program dams in the future.

The SOD program is responsible for the safety of all high and significant-hazard potential dams on Tribal lands. These dams form a significant part of water resources and trust assets for Indian reservations. The SOD program conducts yearly workshops to educate Tribal community leaders and members about potential dam safety risks and demonstrate how floodplain management measures can and will be helpful for them in mitigating risks.

The primary emphasis of the SOD program is to protect downstream residents from undue risks associated with the dams. This requires identifying dams that pose unacceptable risks and utilizing a risk-informed decision process to prioritize risk reduction actions. These actions include correcting identified safety deficiencies to mitigate hazards in accordance with the Indian Dams Safety Act of 1994 and the Department's SOD Program, Secretarial Order No. 3048. The program is developing emergency action plans and early warning systems on all of its high and significant hazard dams, performing maintenance, enhancing security, and rehabilitating dams in poor condition. Dams under the jurisdiction of IA have more than 100,000 people living below these dams with hundreds of millions of dollars in assets.

Safety of Dams Construction and Design - The FY 2024 request proposes rehabilitation projects for the dams listed below. Projects will correct identified high-risk safety deficiencies in accordance with Federal guidelines and Department/Bureau directives. The corrective actions include repair and rehabilitation to address possible flood hydrology, seepage, static stability, dynamic stability, and landslide problems. The following dams were selected based on the IA Risk Management process for funding this fiscal year. If the planned projects are delayed, or if emergency conditions dictate, funding will go toward the next highest priority projects. Funding may also be used to assist in ongoing design or construction, where additional funding is required on current construction, due to unforeseen

circumstances, deficiencies, or changed conditions. Design and planning are included in the project cost for each dam. If additional funds are available, new rehabilitation designs or construction will be started on the next highest ranked dam(s). Modification construction activities will be conducted at the following dams:

Proposed FY 2024 Safety of Dams Projects

Dam	Reservation	State	Project Description
Tufa Stone Dam	San Carlos Indian Reservation	ΑZ	Design
Neopit Dam	Menominee Indian Reservation	WI	Construction

Expedited Issues – Mitigation of High-Risk Failure Modes - Expedited issues are safety of dams deficiencies identified on high- or significant-hazard dams, which need to be corrected in the short term. These may be identified during Comprehensive Reviews or during inspections of the dams. The funds may be used in the mitigation of the risk through various means, such as additional monitoring, construction repairs, temporary breaching of the dam, or other methods to reduce risk.

*Issue Evaluations* - Issue evaluations are feasibility-level studies of the higher risk failure modes on dams. The studies review all failure modes on a particular identified dam in determining which failure modes should be addressed in the rehabilitation. The high-risk failure modes will be included in any rehabilitation, but some or all of the moderate to lower risk failure modes may not be included.

Security - This program funds the installation of security equipment at key dam facilities and structures. Security includes access control, enhanced communications and proper lighting, remote surveillance systems, exterior alarm doors and locks, and alarm systems. In light of credible threats, the security assessments and findings will be maintained in the IA Central and the Regional Offices.

Emergency Management Systems (EMS) - Funds are used to ensure that Early Warning Systems (EWS) and Emergency Action Plans (EAPs) are developed, implemented, and maintained effectively. The EWS and EAPs are critical components of EMS. Inoperable systems and ineffective plans could adversely impact a given population, property, or the environment. Currently all 141 BIA program dams have EAPs. The EAPs are updated on a five-year cycle.

#### **Emergency Management**

- Early Warning Systems (EWS) EWS are connected to a 24/7 National Monitoring Center, which monitors the streamflow, water elevation, spillway flow, weather conditions and developing storms, other dam parameters, and notifies the appropriate personnel.
- EMPS taken to the table to the table to the table table table to the table table

The EWS are electronic monitors and transmitters at each dam. The EWS program provides monitoring and supportat nearly all IA dams via over 330 monitoring locations utilizing more than 3,300 sensors. The SOD program performs emergency and annual maintenance services for monitoring locations and upgrades satellite telemetry at sites as necessary. The SOD program maintains a data services contract to host and store EWS data and cover data feed billing from monitoring sites.

Safety of Dams Inspections and Evaluations - The SOD program inspects and evaluates high and significant hazard dams and prepares Safety and Evaluation of Existing Dams (SEED) inspections on selected dams. Inspections and evaluations provide the information necessary to determine and identify

the physical condition of the dams and determine which dams present a high or significant hazard to public safety. For dams that have been determined to be in less-than-satisfactory condition, annual special examinations are performed to detect deficiencies as quickly as possible before a catastrophic failureoccurs.

*Program Coordination* - These funds are used to operate and administer the SOD program primarily at Central and Regional Offices.

#### Dam Maintenance [\$17,631,000; FTE: 10]:

The Dam Maintenance program supports reducing the potential loss of human life and property damage caused by dam failure by making IA dams as safe as practically possible. Funds are used to perform routine maintenance and repairs of high- and significant-hazard potential dams on Indian lands. The program also performs annual maintenance on Early Warning Systems.

The 2024 budget includes additional resources to address non-routine maintenance activities and address identified dam safety issues at high-risk program dams. Correction of identified non-routine issues often entail large scale design and construction activities, as opposed to minor maintenance actions. These activities generally require funding of \$10 million or more. For FY 2024 the program plans to use Dam Maintenance funding to provide partial design and construction funding for:

Proposed FY 2024 Dam Maintenance Projects

Dam	Reservation	State	Project Description
Ghost Hawk	Rosebud Indian Reservation	SD	Construction
Owhi Dam	Colville Indian Reservation	WA	Design
Neopit Dam	Menominee Indian Reservation	WI	Construction

Dam maintenance work is accomplished through a combination of Pub.L. 93-638 contracts, Federal acquisitions, and Federal staffing.

Indian Affairs Resources Management Construction Five-Year Plan — FY 2024 - 2028

Fund Year	Priority Within the FY	Facility or Unit/Program Name	Project Title	Cong. District	Total Project Cost	Funded to Date	Funding Request	Remaining to be Funded	Future Years of Plan with Funding	Investment Category/ Work Classification	Funding Sources for Other Phases	DOI Score
2024		Navajo Indian Irrigation Project	Program Coordination	NM - 03			916		Ongoing			
2024		Navajo Indian Irrigation Project	Correction of Office of Inspector General audit and transfer stipulation deficiencies	NM - 03			100					
		Navajo Indian Irrigation Project	Automation and power factor correction	NM - 03			500					
2024		Navajo Indian Irrigation Project	Block 9 Stage 2 Design Updates	NM - 03			1,920					
			Navajo Indian Irrigation Project				3,436					
2024		Fort Hall Irrigation Project	Bannock Pumping Plant Rehabilitation	ID - 01			TBD					
2024		Fort Hall Irrigation Project	Reservation Canal Headworks Rehabilitation	ID - 01			TBD					
2024		San Carlos Irrigation Project	Power System Rehabilitation	AZ - 02			TBD					
2024		Uintah Irrigation Project	Grey Mountain Canal Flume and Canal Lining Design & Construction	UT - 01			TBD					1
2024		Wapato Indian Irrigation Project	Drop 1 Screening System and Pump Rehabilitation	WA - 04			TBD					1
2024		Wapato Indian Irrigation Project	Wapato Diversion Construction	WA - 04			TBD					1
2024		Deferred maintenance on BIA owned irrigation facilities-multiple projects at various locations. Emergency Projects, Expedited Issues - Safety Improvement Projects, Program Coordination, Planning / Predesign.	Multiple projects at various locations			NA	TBD		NA			
2024		WIIN Act Funds - deferred maintenance reduction	Distributed to all 17 Indian Irrigation Projects				10,000		NA			
			Irrigation Projects - Rehabilitation				29,865					
			Irrigation Project Construction				33,301					
2024		Engineering and Supervision	Multiple projects at various locations				2,815		Ongoing			
			Engineering and Supervision				2,815					T
2024		Survey and Design	Multiple projects at various locations				1,016		Ongoing			
			Survey and Design				1,016					
2024		Federal Power Compliance (FERC)	Multiple projects at various locations				680		Ongoing			
			Federal Power Compliance (FERC)				680					
2024		Neopit Dam	Safety of Dams - Construction	WI - 08			TBD					
2024		Tufa Stone Dam	Safety of Dams - Design	AZ - 02			TBD					
			Total Design and Construction				19,880					
2024		Safety of Dams Program Coordination					6,528		Ongoing			
2024		Expedited Issues - Mitigation of high risks failure modes	Multiple projects at various locations				315		Ongoing			
2024		Issues Evaluations	Multiple projects at various locations				150		Ongoing			
2024		Security	Multiple projects at various locations				35		Ongoing			
2024		Emergency Management Systems	Multiple projects at various locations				2,000		Ongoing			
2024		Safety of Dams Inspection/Evaluations	Multiple projects at various locations				6,000		Ongoing			
	_	<u> </u>	Safety of Dams				34,908					
2024	_	Ghost Hawk Dam	Dam Maintenance - Construction	SD - AL			TBD					
2024		Neopit Dam	Dam Maintenance - Construction	WI - 08			TBD					
2024		Owhi Dam	Dam Maintenance - Design	WA - 04			TBD					
2024		Dam Maintenance	Routine Nation Wide Maintenance				TBD		Ongoing			
			Dam Maintenance				17,631					
			Dam Projects				52,539					
			2024 Total Resources Management Construction				90,351					

Indian Affairs Resources Management Construction Five-Year Plan -- FY 2024 - 2028

Fund Year	Priority Within the FY	Facility or Unit/Program Name	Project Title	Cong. District	Total Project Cost	Funded to Date	Funding Request	Remaining to be Funded	Future Years of Plan with Funding	Investment Category/ Work Classification	Funding Sources for Other Phases	DOI Score
2025		Navajo Indian Irrigation Project	Program Coordination	NM - 03			916		Ongoing			
2025		Navajo Indian Irrigation Project	Correction of Office of Inspector General audit and transfer stipulation deficiencies	NM - 03			100					
2025		Navajo Indian Irrigation Project	Automation and power factor correction	NM - 03			500					
2025		Navajo Indian Irrigation Project	Block 9 Stage 2 Design Updates	NM - 03			1,920					
			Navajo Indian Irrigation Project				3,436					
2025		Blackfeet Indian Irrigation Project	K Canal Chute	MT -01			TBD					
2025		Colorado River Indian Irrigation Project	Radial Gate rehabilitation	AZ - 04			TBD					
2025		Flathead Indian Irrigation Project	Flathead Pumping Plant Construction	MT - 01			TBD					
2025		Fort Hall Irrigation Project	Reservation Canal Headworks Rehabilitation	ID - 01			TBD					
2025		Pine River Irrigation Project	Dr Morrison Diversion Rehabilitation	CO - 03			TBD					
2025		Uintah Indian Irrigation Project	Grey Mountain Canal Flume - Construction	UT - 01			TBD					
2025		Wapato Indian Irrigation Project	Drop 1 Screening System and Pump Rehabilitation	WA - 04			TBD					
2025		Wapato Indian Irrigation Project	Wapato Diversion Construction	WA - 04			TBD					
2025		Deferred maintenance on BIA owned irrigation facilities-multiple	Multiple projects at various locations				TBD					
2025		WIIN Act Funds - deferred maintenance reduction	Distributed to all 17 Indian Irrigation Projects			10,000	10,000					
			Irrigation Projects - Rehabilitation				29,865					
			Irrigation Project Construction				33,301					
2025		Engineering and Supervision	Multiple projects at various locations				2,815		Ongoing			
			Engineering and Supervision				2,815					
2025		Survey and Design	Multiple projects at various locations				1,016		Ongoing			
			Survey and Design				1,016					
2025		Federal Power Compliance (FERC)	Multiple projects at various locations				680		Ongoing			
			Federal Power Compliance (FERC)				680					
2025		Ghost Hawk Dam	Safety of Dams - Construction	SD - AL			TBD					
2025		Neopit Dam	Safety of Dams - Construction	WI - 08			TBD					
2025		Pushmataha Dam	Safety of Dams - Construction	MS - 03			TBD					
2025		Tufa Stone	Safety of Dams - Construction	AZ - 02			TBD					
			Total Design and Construction				19,880					
2025		Safety of Dams Program Coordination					6,528		Ongoing			
2025		Expedited Issues - Mitigation of high risks failure modes	Multiple projects at various locations				315		Ongoing			
2025		Issues Evaluations	Multiple projects at various locations				150		Ongoing			
2025		Security	Multiple projects at various locations				35		Ongoing			
2025		Emergency Management Systems	Multiple projects at various locations				2,000		Ongoing			
2025		Safety of Dams Inspection/Evaluations	Multiple projects at various locations				6,000		Ongoing			
			Safety of Dams				34,908					
2025		Acomita Dam	Dam Maintenance - Design	NM - 02			TBD					
2025		Pushmataha Dam	Dam Maintenance - Construction	MS - 03	ļ		TBD					
2025		Tufa Stone Dam	Dam Maintenance - Construction	AZ - 02	ļ		TBD					
2025		Dam Maintenance	Routine Nation Wide Maintenance				TBD		Ongoing			
			Dam Maintenance				17,631					
			Dam Projects				52,539		ļ			
			2025 Total Resources Management Construction				90,351					

Indian Affairs Resources Management Construction Five-Year Plan -- FY 2024 - 2028

Fund Year	Priority Within the FY	Facility or Unit/Program Name	Project Title	Cong. District	Total Project Cost	Funded to Date	Funding Request	Remaining to be Funded	Future Years of Plan with Funding	Investment Category/ Work Classification	Funding Sources for Other Phases	DOI Score
2026		Navajo Indian Irrigation Project	Program Coordination	NM - 03			916		Ongoing			
2026		Navajo Indian Irrigation Project	Correction of Office of Inspector General audit and transfer stipulation deficiencies	NM - 03			100					
2026		Navajo Indian Irrigation Project	Automation and power factor correction	NM - 03			500					
2026		Navajo Indian Irrigation Project	Block 9 Stage 2 Construction	NM - 03			1,920					
			Navajo Indian Irrigation Project				3,436					<u> </u>
2026		Colorado River Indian Irrigation Project	Radial Gate rehabilitation	AZ - 04			TBD					<u> </u>
2026		Flathead Indian Irrigation Project	Flathead Pumping Plant Construction	MT - 01			TBD					<u> </u>
2026		Fort Belknap Irrigation Project	Drain D-1C and Lateral 11A Drain Recirculation	MT - 01			TBD					<u> </u>
2026		Pine River Indian Irrigation Project	West Side Heading	CO - 03			TBD					
2026		Uintah Indian Irrigation Project	Dry Gulch Canal Rehabilitation	UT - 01			TBD					<u> </u>
2026		Uintah Indian Irrigation Project	Grey Mountain Canal Flume - Construction	UT - 01			TBD					<u> </u>
2026		Uintah Indian Irrigation Project	North Fork Dry Gulch Canal	UT - 01			TBD					
2026		Wapato Indian Irrigation Project	Lateral 3 Headworks Rehabilitation	WA - 04			TBD					
2026		Wapato Indian Irrigation Project	Wapato Diversion Construction	WA - 04			TBD					
2026		Deferred maintenance on BIA owned irrigation facilities-multiple projects at various locations. Emergency Projects, Expedited Issues - Safety Improvement Projects, Program Coordination, Planning / Predesign.	Multiple projects at various locations				TBD					
2026		WIIN Act Funds - deferred maintenance reduction	Distributed to all 17 Indian Irrigation Projects			10,000	10,000					<u> </u>
			Irrigation Projects - Rehabilitation				29,865					<u> </u>
			Irrigation Project Construction				33,301					<u> </u>
2026		Engineering and Supervision	Multiple projects at various locations				2,815		Ongoing			<u> </u>
			Engineering and Supervision				2,815					<b>↓</b>
2026		Survey and Design	Multiple projects at various locations				1,016		Ongoing			<u> </u>
			Survey and Design				1,016					<u> </u>
2026		Federal Power Compliance (FERC)	Multiple projects at various locations				680		Ongoing			<u> </u>
			Federal Power Compliance (FERC)				680					<u> </u>
2026		Pushmataha Dam	Safety of Dams - Construction	MS - 03			TBD					
2026		C.C. CD. D. C. T. C.	Total Design and Construction				19,880		0 :			<u> </u>
2026		Safety of Dams Program Coordination	Note: 1 to a second control of				6,528		Ongoing			<b>├</b> ──
2026		Expedited Issues - Mitigation of high risks failure modes	Multiple projects at various locations				315		Ongoing			<u> </u>
2026		Issues Evaluations	Multiple projects at various locations				150		Ongoing			<u> </u>
2026		Security	Multiple projects at various locations				35		Ongoing			<u> </u>
2026		Emergency Management Systems	Multiple projects at various locations				2,000		Ongoing			<u> </u>
2026		Safety of Dams Inspection/Evaluations	Multiple projects at various locations	-	1	1	6,000		Ongoing		<del>                                     </del>	<del></del>
2026		4 % D	Safety of Dams	3134 02	1		34,908				-	₩
2026		Acomita Dam	Dam Maintenance - Construction	NM - 02	<b> </b>		TBD					₩
2026		Owhi Dam Dam Maintenance	Dam Maintenance - Construction	WA - 04			TBD		0 :			<del></del>
2026		Dam Maintenance	Routine Nation Wide Maintenance				TBD		Ongoing			<del>                                     </del>
$\vdash$			Dam Maintenance	-	<b> </b>		17,631		-			<del>                                     </del>
			Dam Projects 2026 Total Resources Management Construction				52,539 <b>90,351</b>					

Indian Affairs Resources Management Construction Five-Year Plan — FY 2024 - 2028

Fund Year	Priority Within the FY	Facility or Unit/Program Name	Project Title	Cong. District	Total Project Cost	Funded to Date	Funding Request	Remaining to be Funded	Future Years of Plan with Funding	Investment Category/ Work Classification	Funding Sources for Other Phases	DOI Score
2027		Navajo Indian Irrigation Project	Program Coordination	NM - 03			916		Ongoing			
2027		Navajo Indian Irrigation Project	Correction of Office of Inspector General audit and transfer stipulation deficiencies	NM - 03			100					
2027		Navajo Indian Irrigation Project	Automation and power factor correction	NM - 03			500					
2027		Navajo Indian Irrigation Project	Block 9 Stage 2 Construction	NM - 03			1,920					
			Navajo Indian Irrigation Project				3,436					
2027		Colorado River Indian Irrigation Project	Radial Gate rehabilitation	AZ - 04			TBD					
2027		Colorado River Indian Irrigation Project	Station 11 Spill	AZ - 04			TBD					
2027		Fort Belknap Irrigation Project	Milk River Diversion	MT - 01			TBD					
2027		Uintah Indian Irrigation Project	North Fork Dry Gulch Canal	UT - 01			TBD					
2027		Wapato Indian Irrigation Project	Lateral 3 Headworks Rehabilitation	WA - 04			TBD					
2027		Wapato Indian Irrigation Project	Satus Feeder Canal Headgates and Operators	WA - 04			TBD					
2027		Wapato Indian Irrigation Project	Toppenish Creek discharge pipeline, Rehabilitation.	WA - 04			TBD					
2027		Wapato Indian Irrigation Project	Wapato Diversion Construction	WA - 04			TBD					
2027		Deferred maintenance on BIA owned irrigation facilities-multiple projects at various locations. Emergency Projects, Expedited Issues - Safety Improvement Projects, Program Coordination, Planning / Predesign.	Multiple projects at various locations				TBD					
2027		WIIN Act Funds - deferred maintenance reduction	Distributed to all 17 Indian Irrigation Projects				10,000					
			Irrigation Projects - Rehabilitation				29,865					
			Irrigation Project Construction				33,301					
2027		Engineering and Supervision	Multiple projects at various locations				2,815		Ongoing			
			Engineering and Supervision				2,815					
2027		Survey and Design	Multiple projects at various locations				1,016		Ongoing			
			Survey and Design				1,016					
2027		Federal Power Compliance (FERC)	Multiple projects at various locations				680		Ongoing			
			Federal Power Compliance (FERC)				680					
2027		Construction-TBD	Safety of Dams - Construction				TBD					
2027		Design-TBD	Safety of Dams - Design				TBD					
			Total Design and Construction				19,880					
2027		Safety of Dams Program Coordination					6,528		Ongoing			
2027		Expedited Issues - Mitigation of high risks failure modes	Multiple projects at various locations				315		Ongoing			
2027		Issues Evaluations	Multiple projects at various locations				150		Ongoing			
2027		Security	Multiple projects at various locations				35		Ongoing			$oxed{oxed}$
2027		Emergency Management Systems	Multiple projects at various locations		1		2,000		Ongoing			
2027		Safety of Dams Inspection/Evaluations	Multiple projects at various locations				6,000		Ongoing			لــــــــــــــــــــــــــــــــــــــ
			Safety of Dams		<del>                                     </del>		34,908		<b>.</b>			╙
2027		Construction - TBD	Dam Maintenance - Construction				TBD					$\vdash$
2027		Dam Maintenance	Routine Nation Wide Maintenance				TBD		Ongoing			$\vdash$
			Dam Maintenance		1		17,631					$\vdash$
			Dam Projects		_		52,539					-
			2027 Total Resources Management Construction				90,351					

Indian Affairs Resources Management Construction Five-Year Plan — FY 2024 - 2028

Fund Year	Priority Within the FY	Facility or Unit/Program Name	Project Title	Cong. District	Total Project Cost	Funded to Date	Funding Request	Remaining to be Funded	Future Years of Plan with Funding	Investment Category/ Work Classification	Funding Sources for Other Phases	DOI Score
2028		Navajo Indian Irrigation Project	Program Coordination	NM - 03			916		Ongoing			
2028		Navajo Indian Irrigation Project	Correction of Office of Inspector General audit and transfer stipulation deficiencies	NM - 03	57,609	54,753	100					
2028		Navajo Indian Irrigation Project	Automation and power factor correction	NM - 03	10,215	5,205	500					
2028		Navajo Indian Irrigation Project	Block 9 Stage 2 Construction	NM - 03			1,920					
			Navajo Indian Irrigation Project				3,436					لــــــــــــــــــــــــــــــــــــــ
2028		Flathead Indian Irrigation Project	Kicking Horse Feeder Canal	MT - 01			TBD					لــــــــــــــــــــــــــــــــــــــ
2028		Flathead Indian Irrigation Project	Moiese MA Canal	MT - 01			TBD					لــــــــــــــــــــــــــــــــــــــ
2028		Flathead Indian Irrigation Project	Pablo Feeder Diversion N. Crow Creek Rehabilitation	MT - 01			TBD					
2028		Fort Belknap Irrigation Project	Milk River Diversion	MT - 01			TBD					
2028		Uintah Indian Irrigation Project	Lower Bench Canal	UT - 01			TBD					<b>  </b>
2028		Uintah Indian Irrigation Project	Midview Wasteway Rehabilitation	UT - 01			TBD					
2028		Wapato Indian Irrigation Project	Lateral 2 Drain 2 Check Structure at Main Canal  Lateral 3 Check Structure Harrah Drain Headworks Rehabilitation	WA - 04			TBD					
2028		Wapato Indian Irrigation Project	Toppenish Creek discharge pipeline, Rehabilitation.	WA - 04	-		TBD					
2028		Wapato Indian Irrigation Project	Toppenish Creek discharge pipeline, Renabilitation.	WA - 04			TBD					<del>├─</del> ┤
2028		Deferred maintenance on BIA owned irrigation facilities-multiple projects at various locations. Emergency Projects, Expedited Issues - Safety Improvement Projects, Program Coordination, Planning / Predesign.	Multiple projects at various locations				TBD					
2028		WIIN Act Funds - deferred maintenance reduction	Distributed to all 17 Indian Irrigation Projects				10,000					
			Irrigation Projects - Rehabilitation				29,865					
			Irrigation Project Construction				33,301					
2028		Engineering and Supervision	Multiple projects at various locations				2,815		Ongoing			
2020		la In :	Engineering and Supervision				2,815					
2028		Survey and Design	Multiple projects at various locations		-		1,016		Ongoing			<del>                                     </del>
2028		Federal Power Compliance (FERC)	Survey and Design		-		1,016 680		0 .			<del>                                     </del>
2028		rederal Power Compliance (FERC)	Multiple projects at various locations  Federal Power Compliance (FERC)				680		Ongoing			+
2028		Construction-TBD	Safety of Dams - Construction				TBD					+-+
2028		Design-TBD	Safety of Dams - Construction Safety of Dams - Design				TBD					+
2020		Design-190	Total Design and Construction				19.880					$\vdash$
2028		Safety of Dams Program Coordination	Total Besign and Construction				6,528		Ongoing			<b>—</b>
2028		Expedited Issues - Mitigation of high risks failure modes	Multiple projects at various locations				315		Ongoing			$\vdash$
2028		Issues Evaluations	Multiple projects at various locations				150		Ongoing			
2028		Security	Multiple projects at various locations				35		Ongoing			
2028		Emergency Management Systems	Multiple projects at various locations				2,000		Ongoing			1
2028		Safety of Dams Inspection/Evaluations	Multiple projects at various locations				6,000		Ongoing			
			Safety of Dams				34,908					
2028		Construction-TBD	Dam Maintenance - Construction				TBD					
2028		Dam Maintenance	Routine Nation Wide Maintenance				TBD		Ongoing			
	<u> </u>		Dam Maintenance				17,631					
			Dam Projects				52,539					
			2028 Total Resources Management Construction				90,351					

# BUREAU OF INDIAN AFFAIRS Project Data Sheet

Total Project Score/Ranking: 100

Planned Funding FY 2024 - 2027: \$ TBD

Funding Source: Resources Management Construction / Navajo Indian Irrigation Project - A1121

#### **Project Identification**

Project Title: Navajo Indian Irrigation Project, Block 9 Stage 2 Design Updates and Construction

Project Number: NIIP

Unit/Facility Name: Navajo Indian Irrigation Project

Region/Area/District: Navajo Region

Congressional District: 3

State: NM

#### **Project Justification**

#	DOI Asset Code	Real Property Unique ID #	API:	FCI-Before:
1	40160000	NIIP	100	0.8

#### **Project Description:**

The Navajo Indian Irrigation Project (NIIP) is an on-going irrigation construction project on the Navajo Indian Reservation in northwest New Mexico. The NIIP started construction in 1964. The NIIP was authorized by Pub.L. 87-483 (76 Stat.96), signed into law on June 13, 1962, as a settlement of a specific issue and is the initial stage of the San Juan Chama Project in New Mexico and Colorado. This legislation authorized the delivery of irrigation water to 110,630 acres.

Currently, the irrigation system can deliver up to 77,685 acres of irrigated land. The NIIP has been under construction for approximately 57 years. The Indian Affairs (IA) funds the operation and maintenance of the NIIP. The Navajo Indian Irrigation Project (NIIP), authorized under Pub.L. 87-483, as amended (Pub.L. 111-11) authorizes up to 110,630 acres to be developed with irrigation. Currently, the irrigation delivery system can deliver water to 80,488 acres through eight of the 11 blocks, and Block 9, Stage 1. The addition of Block 9, Stage 2 will allow the development of approximately 10,000 acres.

#### Scope of Benefits (SB):

The NIIP support the Interior/IA's core mission by:

Supporting IA's mission to enhance the quality of life, to promote economic opportunity, and to
carry out the responsibility to protect and improve the trust assets of American Indians, Indian
Tribes, and Alaska Natives. This is to be accomplished through the delivery of quality services,
and by maintaining government-to-government relationships within the spirit of Indian selfdetermination.

- Carrying out the mission of the Office of Trust Services in protecting and preserving Trust lands and Trust resources. This project protects and preserves trust resources through the on-going construction of the NIIP.
- Carrying out the authorization under the Navajo Indian Irrigation Project: San Juan Chama Project (*Pub.L. 87-483*, *as amended*) and the initial stage of the San Juan Chama Project in New Mexico and Colorado. This legislation authorized the Secretary of the Interior to construct, operate, and maintain the Navajo Indian Irrigation Project.

The project clearly demonstrates a major and measurable contribution to established goals and objectives of the Department and IA, aligning with specific outputs and outcomes detailed in the strategic plans. The NIIP beneficially impacts the economy of the geographic area and the Navajo Nation (NN), including employment and multiple benefits to local, regional, and national economies. The NIIP has four Pub.L. 93-638 contracts with the Navajo Agricultural Products Industry (NAPI), Navajo Nation's Tribal farming and agri-business enterprise. The NAPI provides operation, maintenance, corrects transfer deficiencies, and performs minor construction to irrigation systems on the completed segments. NAPI impacts not just the local economy but other areas through national and international marketing of consumer goods produced by the NAPI. The NIIP fulfills the location and partnership initiatives of the Department and IA.

#### **Investment Strategy (IS):**

NIIP investment strategy demonstrates a steady state position on operation and maintenance costs and a moderate leveraging of non-DOI resources.

#### Consequences of Failure to Act (CFA):

Failure to complete the NIIP would have a major and measurable direct impact on public or employee health and safety.

#### **Ranking Categories:**

Category	Percent	Score
FCI Rating:	n/a	0.8
API Rating:	n/a	100
API/FCI Score:	(40%)	40
SB Score:	(20%)	20
IS Score:	(20%)	20
CFA Score:	(20%)	20
T-4-1 C	(1000/)	100

Total Score: (100%) 100

Combined ranking factors = (0.40 x API/FCI score) + (0.20 x SB score) + (0.20 x IS score) + (0.20 x CFA score)

#### **Capital Asset Planning**

Capital Plan Business Case Required: N/A VE Study: Scheduled 2011, Completed 2011

#### **Project Costs and Status**

#### **Project Cost Estimate (this PDS):**

Activity		Dollars in thousands		
Maintenance/Repair Work:	\$	TBD	100	
Capital Improvement Work:	\$	TBD	100	
Total:	S	TBD	100	

#### **Project Funding History (entire project):**

History	Dolla	rs in thousands
Funded to Date:	\$	20,100
FY 2024 Resources Management Construction Funding (this PDS):	\$	TBD
FY 202# [FLREA/FLTP/Donation, etc.] Funding:	\$	0
Future Funding to Complete Project:	\$	TBD
Total:	\$	TBD

#### Class of Estimate: C

Estimate Escalated to: FY 2027/Q# 4

#### **Planning and Design Funds:**

Planning Funds Received in FY 202#: \*\$ TBD Design Funds Received in FY 202#: \*\$ TBD

#### **Major Milestones**

Construction Award/Start

Scheduled: FY 2011/Q1Actual: FY 2011/Q1

#### Project Complete

Scheduled: FY 2027/Q# 4Actual: FY 202#/Q#

#### **Project Data Sheet**

Prepared/Last Updated: 02/2023

DOI Approved: YES

#### **Annual Operations & Maintenance Costs \$**

Current: \$ 5,500 Projected: \$ 5,500 Net Change: +/-\$ 0

<sup>\*</sup> These amounts for planning and design are included in the total formulated to the FY 2024 budget on this project data sheet.

#### **BUREAU OF INDIAN AFFAIRS**

#### **Project Data Sheet**

Total Project Score/Ranking: 100 Planned Funding FY 2024: \$TBD

Funding Source: Resources Management Construction / Irrigation Projects – Rehabilitation A1128

#### **Project Identification**

Project Title: Bannock Pumping Plant Rehabilitation

Project Number:

Unit/Facility Name: Fort Hall Indian Irrigation Project

Region/Area/District: Northwest Region

Congressional District: 01

State: ID

Project Justification		
eal Property Unique ID #	API:	FCI-I

#	DOI Asset Code	Real Property Unique ID #	API:	FCI-Before:
1	AD9840	P04I06OS	80	0.15

#### **Project Description:**

This structure is a pumping plant that supplies the Bannock Canal as well as the High Lift Line. The trash racks are mostly rusted out and should be replaced. There needs to be a handrail above the intake. Each of the High Lift and Low Lift Lines have three units apiece including three pumps. Many of the pump bowls have bolts that are completely corroded away. These bolts should be replaced with stainless steel. There is no security fencing around the site. Two of the ventilation fans in the building are missing. The three low lift pumps serve separate discharge pipes that convene in a stand tower on the bench above the pumping plant. The three 36" flap gates within this tower should be sandblasted and recoated. Also, the ladder going into the tower is corroded badly making it unsafe. A single pipe leaves the stand tower and conveys flows to the Bannock Canal. The three discharge pipes from the High Lift pumps combine within a thrust block near the pumping plant and flows continue in a 42" concrete pipe. Replace three low lift pumps and motors. Replace electric panel to provide greater flow control. Rehabilitate sump collection system.

Asset has an FCI of 0.15 and an API of 80

Therefore, the Asset Priority versus Facility Condition Index, API/FCI = 100

#### Scope of Benefits (SB):

The project demonstrates a major and measurable contribution to established goals and objectives of the Department and the Bureau, aligning with specific strategic plan outputs and outcomes. 100 pts

#### **Investment Strategy (IS):**

The project demonstrates a major and measurable net savings for the Government, strongly supports financial sustainability efforts, or leverages significant non-DOI resources. 100 pts

#### **Consequences of Failure to Act (CFA):**

Failure to complete this project would have major direct impacts on public or employee health and safety. 100 pts

#### **Ranking Categories:**

Category	Percent	Score
FCI Rating:	n/a	0.75
API Rating:	n/a	100
API/FCI Score:	(40%)	40
SB Score:	(20%)	20
IS Score:	(20%)	20
CFA Score:	(20%)	20
<b>Total Score:</b>	(100%)	100

Combined ranking factors = (0.40 x API/FCI score) + (0.20 x SB score) + (0.20 x IS score) + (0.20 x CFA score)

#### **Capital Asset Planning**

Capital Plan Business Case Required: NO VE Study: Scheduled 1/2024, Completed TBD

#### **Project Costs and Status**

#### **Project Cost Estimate (this PDS):**

Activity		Dollars in thousands		
Maintenance/Repair Work:	\$	TBD	100	
Capital Improvement Work:	\$	0	100	
Total:	\$	TBD	100	

#### **Project Funding History (entire project):**

History	Dollar	rs in thousands
Funded to Date:	\$	TBD
FY 2024 Resources Management Construction Funding (this PDS):	\$	TBD
FY 202# [FLREA/FLTP/Donation, etc.] Funding:	\$	0
Future Funding to Complete Project:	\$	TBD
Total:	\$	TBD

#### Class of Estimate: C

Estimate Escalated to: FY 2022/Q# 4

#### **Planning and Design Funds:**

Planning Funds Received in FY 202#: \*\$ TBD Design Funds Received in FY 202#: \*\$ TBD

<sup>\*</sup> These amounts for planning and design are included in the total formulated to the FY 2024 budget on this project data sheet.

### **Major Milestones**

Construction Award/Start

Scheduled: FY 2027/Q1Actual: FY 202#/Q#

#### Project Complete

Scheduled: FY 2032/Q1Actual: FY 202#/Q#

#### **Project Data Sheet**

Prepared/Last Updated: 02/2023

DOI Approved: Yes

#### **Annual Operations & Maintenance Costs \$**

Current: \$0\$ Projected: \$0\$ Net Change: +/-\$







Title

#### **BUREAU OF INDIAN AFFAIRS**

#### **Project Data Sheet**

Total Project Score/Ranking: 100 Planned Funding FY 2024: \$TBD

Funding Source: Resources Management Construction / Irrigation Projects – Rehabilitation A1128

#### **Project Identification**

Project Title: Reservation Canal Headworks

Project Number:

Unit/Facility Name: Fort Hall Indian Irrigation Project

Region/Area/District: Northwest Region

Congressional District: 01

**DOI Asset Code** 

State: ID

Project Justification		
Real Property Unique ID #	API:	FCI-Before:
P04I06OS	100	0.72

#### **Project Description:**

AD6913

Replace existing structure including but not limited to the five 5' x 5' slide gates, overshot gate, handrail, expanded steel walkway, trash rack, and concrete structure.

Asset has an FCI of 0.72 and an API of 100.

Therefore, the Asset Priority versus Facility Condition Index, API/FCI = 100

#### Scope of Benefits (SB):

The project demonstrates a major and measurable contribution to established goals and objectives of the Department and the Bureau, aligning with specific strategic plan outputs and outcomes. 100 pts.

#### **Investment Strategy (IS):**

The project demonstrates a major and measurable net savings for the Government, strongly supports financial sustainability efforts, or leverages significant non-DOI resources. 100 pts

#### **Consequences of Failure to Act (CFA):**

Failure to complete this project would have major direct impacts on public or employee health and safety. 100 pts.

#### **Ranking Categories:**

Category	Percent	Score
FCI Rating:	n/a	0.72
API Rating:	n/a	100
API/FCI Score:	(40%)	40
SB Score:	(20%)	20

<b>Total Score:</b>	(100%)	100
CFA Score:	(20%)	20
IS Score:	(20%)	20

Combined ranking factors = (0.40 x API/FCI score) + (0.20 x SB score) + (0.20 x IS score) + (0.20 x CFA score)

#### **Capital Asset Planning**

Capital Plan Business Case Required: NO VE Study: Scheduled 1/2022, Completed TBD

#### **Project Costs and Status**

#### **Project Cost Estimate (this PDS):**

Activity	Dollars in th	Dollars in thousands	
Maintenance/Repair Work:	\$	TBD	100
Capital Improvement Work:	\$	0	100
Total:	\$	TBD	100

#### **Project Funding History (entire project):**

History		Dollars in thousands	
Funded to Date:	\$	TBD	
FY 2024 Resources Management Construction Funding (this PDS):	\$	TBD	
FY 202# [FLREA/FLTP/Donation, etc.] Funding:	\$	0	
Future Funding to Complete Project:	\$	TBD	
Total:	<u>\$</u>	TBD	

#### Class of Estimate: C

Estimate Escalated to: FY 2027/Q4

#### **Planning and Design Funds:**

Planning Funds Received in FY 202#: \*\$ TBD Design Funds Received in FY 202#: \*\$ TBD

#### **Major Milestones**

Construction Award/Start

Scheduled: F Y 2024/Q4Actual: FY 202#/Q#

#### Project Complete

Scheduled: FY 2029/Q# 4Actual: FY 202#/Q#

#### **Project Data Sheet**

Prepared/Last Updated: 02/2023

<sup>\*</sup> These amounts for planning and design are included in the total formulated to the FY 2024 budget on this project data sheet.

## **Annual Operations & Maintenance Costs \$**

Current: \$0\$ Projected: \$0\$ Net Change: +/-\$

# BUREAU OF INDIAN AFFAIRS Project Data Sheet

Total Project Score/Ranking: 100 Planned Funding FY 2024: \$ TBD

Funding Source: Resources Management Construction / Irrigation Projects – Rehabilitation A1128

#### **Project Identification**

Project Title: Power System Rehabilitation

Project Number: TBD

Unit/Facility Name: San Carlos Irrigation Project - Power Division

Region/Area/District: Western Congressional District: 2

State: AZ

#### **Project Justification**

#	DOI Asset Code	Real Property Unique ID #	API:	FCI-Before:
1	Multiple		100	0.20

#### **Project Description:**

The San Carlos Irrigation Project–Power Division (Project) provides power to San Carlos Indian Reservation, Gila River Indian Reservation, and to areas in Arizona outside the reservation boundaries. The Project purchases approximately 353,000 MWh annually through the Western Area Power Administration (WAPA). Approximately 265,000 MWh, from the Southwest Public Power Agency (SPPA), 82,000 MWh from the Parker Davis Project (PDP), and 6,000 MWh from the Salt Lake City Area Integrated Projects and the Colorado River Storage Project (CRSP). The Project had power generating facilities at Coolidge Dam, but the power facility at the dam was damaged by flooding in 1983 and had been non-operational since.

There are a number of structures that need to be rehabilitated. BIA contracted with HDR to provide an engineering evaluation and condition assessment of the power project. The final reports for this work have been used to develop the project priority list.

Asset has an FCI of 0.92 and an API of 100.

Therefore, the Asset Priority versus Facility Condition Index, API/FCI = 100

#### **Scope of Benefits (SB):**

The project demonstrates a major and measurable contribution to established goals and objectives of the Department and the Bureau, aligning with specific strategic plan outputs and outcomes. Additionally, the project will greatly improve worker safety. 100 pts

#### **Investment Strategy (IS):**

The project demonstrates a major and measurable net savings for the Government, strongly supports financial sustainability efforts, or leverages significant non-DOI resources. 100 pts

# **Consequences of Failure to Act (CFA):**

Failure to complete this project would have major direct impacts on public or employee health and safety. It would also have a direct impact on the power users. 100 pts

#### **Ranking Categories:**

Category	Percent	Score
FCI Rating:	n/a	-
API Rating:	n/a	
API/FCI Score:	(40%)	40
SB Score:	(20%)	20
IS Score:	(20%)	20
CFA Score:	(20%)	20
<b>Total Score:</b>	(100%)	100

Combined ranking factors = (0.40 x API/FCI score) + (0.20 x SB score) + (0.20 x IS score) + (0.20 x CFA score)

# **Capital Asset Planning**

Capital Plan Business Case Required: N/A VE Study: Scheduled TBD, Completed TBD

# **Project Costs and Status**

#### **Project Cost Estimate (this PDS):**

Activity	<b>Dollars in thousands</b>		Percent
Maintenance/Repair Work	\$	TBD	100
Capital Improvement Work:	\$	TBD	100
Total:	\$	TBD	100

# **Project Funding History (entire project):**

History	Dollar	s in thousands
Funded to Date:	\$	TBD
FY 2024 Resources Management Construction Funding (this PDS):	\$	TBD
FY 202# [FLREA/FLTP/Donation, etc.] Funding:	\$	0
Future Funding to Complete Project:	\$	TBD
Total:	\$	TBD

#### Class of Estimate: C

Estimate Escalated to: FY 2027/Q4

# **Planning and Design Funds:**

Planning Funds Received in FY 202#: \*\$ TBD Design Funds Received in FY 202#: \*\$ TBD

\* These amounts for planning and design are included in the total formulated to the FY 2024 budget on this project data sheet.

# **Major Milestones**

Construction Award/Start

• Scheduled: FY 202#/Q# TBD

• Actual: FY 202#/Q#

# Project Complete

• Scheduled: FY 202#/Q# TBD

• Actual: FY 202#/Q#

# **Project Data Sheet**

Prepared/Last Updated: 02/2023

DOI Approved: YES

# **Annual Operations & Maintenance Costs \$**

Current: \$0\$ Projected: \$0\$ Net Change: +/-\$

#### **BUREAU OF INDIAN AFFAIRS**

### **Project Data Sheet**

Total Project Score/Ranking: 100 Planned Funding FY 2024: \$TBD

Funding Source: Resources Management Construction / Irrigation Projects – Rehabilitation A1128

# **Project Identification**

Project Title: Grey Mountain Canal Flume and Canal Lining

Project Number:

Unit/Facility Name: Uintah Indian Irrigation Project

Region/Area/District: Western Region

Congressional District: 01

State: UT

Project Justification				
#	DOI Asset Code	Real Property Unique ID #	API:	FCI-Before:
1	AD95398		70	0.18

### **Project Description:**

The Grey Mountain Canal Flume is a relatively new structure which reportedly backs up flow in the canal upstream. A temporary bypass around the structure has been excavated out of the adjacent hillside in order to route flows around the structure and prevent the backwater effects. This project would need to be accomplished before installing the Grey Mountain Canal lining.

The Grey Mountain Canal itself needs to be lined. The project consists of installing approximately 10,000 linear feet of HDPE or geomembrane lining within the Grey Mountain Canal. Seepage losses from this reach of the canal are high and individuals that own homes north of the canal report that seepage causes damage to the basements and crawl spaces of the homes.

Asset has an FCI of 0.18 and an API of 70.

Therefore, the Asset Priority versus Facility Condition Index, API/FCI = 40

#### **Scope of Benefits (SB):**

The project demonstrates a major and measurable contribution to established goals and objectives of the Department and the Bureau, aligning with specific strategic plan outputs and outcomes. 100 pts.

#### **Investment Strategy (IS):**

The project demonstrates a major and measurable net savings for the Government, strongly supports financial sustainability efforts, or leverages significant non-DOI resources. 100 pts

#### **Consequences of Failure to Act (CFA):**

Failure to complete this project would have major direct impacts on public or employee health and safety.

100 pts.

# **Ranking Categories:**

Category	Percent	Score
FCI Rating:	n/a	1.0
API Rating:	n/a	90
API/FCI Score:	(40%)	16
SB Score:	(20%)	20
IS Score:	(20%)	20
CFA Score:	(20%)	20
<b>Total Score:</b>	(100%)	76

Combined ranking factors = (0.40 x API/FCI score) + (0.20 x SB score) + (0.20 x IS score) + (0.20 x CFA score)

# **Capital Asset Planning**

Capital Plan Business Case Required: NO VE Study: Scheduled 1/2026, Completed TBD

# **Project Costs and Status**

# **Project Cost Estimate (this PDS):**

Activity	Dollars in thousands		Percent
Maintenance/Repair Work:	\$	TBD	100
Capital Improvement Work:	\$	0	100
Total:	\$	TBD	100

# **Project Funding History (entire project):**

History	Dollar	s in thousands
Funded to Date:	\$	TBD
FY 2024 Resources Management Construction Funding (this PDS):	\$	TBD
FY 202# [FLREA/FLTP/Donation, etc.] Funding:	\$	0
Future Funding to Complete Project:	\$	TBD
Total:	\$	TBD

# **Class of Estimate: C**

Estimate Escalated to: FY 2027/Q4

# **Planning and Design Funds:**

Planning Funds Received in FY 202#: \*\$ TBD Design Funds Received in FY 202#: \*\$ TBD

\* These amounts for planning and design are included in the total formulated to the FY 2024 budget on this project data sheet.

#### **Major Milestones**

Construction Award/Start

• Scheduled: FY 2024/Q 1

• Actual: FY 202#/Q#

Project Complete

Scheduled: FY 2029/Q# 1Actual: FY 202#/Q#

# **Project Data Sheet**

Prepared/Last Updated: 02/2023

DOI Approved: Yes

# **Annual Operations & Maintenance Costs \$**

Current: \$0Projected: \$0Net Change: +/-\$

#### **BUREAU OF INDIAN AFFAIRS**

#### **Project Data Sheet**

Total Project Score/Ranking: 100 Planned Funding FY 2024: \$ TBD

Funding Source: Resources Management Construction / Irrigation Projects – Rehabilitation A1128

#### **Project Identification**

Project Title: Drop 1 Screening System and Pump Rehab

Project Number:

Unit/Facility Name: Wapato Indian Irrigation Project

Region/Area/District: Northwest Region

Congressional District: 04

State: WA

### **Project Justification**

#	DOI Asset Code	Real Property Unique ID #	API:	FCI-Before:
1	AD109149	P08I01OS	100	1.0

#### **Project Description:**

Repair concrete on left downstream apron, replace downstream flume wall, install handrail, repair spalled concrete. Repair or replace pumps and motors. Install new automated screening/trashrake system to improve worker safety and provide for less flow interruptions.

Asset has an FCI of 1.0 and an API of 100.

Therefore, the Asset Priority versus Facility Condition Index, API/FCI = 100

#### **Scope of Benefits (SB):**

The project demonstrates a major and measurable contribution to established goals and objectives of the Department and the Bureau, aligning with specific strategic plan outputs and outcomes. 100 pts.

# **Investment Strategy (IS):**

The project demonstrates a major and measurable net savings for the Government, strongly supports financial sustainability efforts, or leverages significant non-DOI resources. 100 pts

# **Consequences of Failure to Act (CFA):**

Failure to complete this project would have major direct impacts on public or employee health and safety. 100 pts.

#### **Ranking Categories:**

Category	Percent	Score
FCI Rating:	n/a	1.0
API Rating:	n/a	100
API/FCI Score:	(40%)	40

Total Score:	(100%)	100
CFA Score:	(20%)	20
IS Score:	(20%)	20
SB Score:	(20%)	20

Combined ranking factors = (0.40 x API/FCI score) + (0.20 x SB score) + (0.20 x IS score) + (0.20 x CFA score)

# **Capital Asset Planning**

Capital Plan Business Case Required: NO VE Study: Scheduled 1/2022, Completed TBD

## **Project Costs and Status**

# **Project Cost Estimate (this PDS):**

Activity	Dollars in	<b>Dollars in thousands</b>	
Maintenance/Repair Work:	\$	TBD	100
Capital Improvement Work:	\$	0	100
Total:	\$	TBD	100

#### **Project Funding History (entire project):**

History		s in thousands
Funded to Date:	\$	0
FY 2024 Resources Management Construction Funding (this PDS):	\$	TBD
FY 202# [FLREA/FLTP/Donation, etc.] Funding:	\$	0
Future Funding to Complete Project:	\$	TBD
Total:	\$	TBD

# Class of Estimate: C

Estimate Escalated to: FY 2027/Q4

#### **Planning and Design Funds:**

Planning Funds Received in FY 202#: \*\$ TBD Design Funds Received in FY 202#: \*\$ TBD

\* These amounts for planning and design are included in the total formulated to the FY 2024 budget on this project data sheet.

#### **Major Milestones**

Construction Award/Start

Scheduled: FY 2024/Q# 1Actual: FY 202#/Q#

# Project Complete

Scheduled: FY 2029/Q# 1Actual: FY 202#/Q#

# **Project Data Sheet**

Prepared/Last Updated: 02/2023

DOI Approved: Yes

# **Annual Operations & Maintenance Costs \$**

Current: \$0\$ Projected: \$0\$ Net Change: +/-\$

# BUREAU OF INDIAN AFFAIRS Project Data Sheet

Total Project Score/Ranking: 100 Planned Funding FY 2024: \$TBD

Funding Source: Resources Management Construction / Irrigation Projects – Rehabilitation A1128

#### **Project Identification**

Project Title: Wapato Diversion Dam Rehabilitation and Modernization

Project Number:

Unit/Facility Name: Wapato Indian Irrigation Project

Region/Area/District: Northwest Region

Congressional District: 04

State: WA

		<b>Project Justification</b>		
#	DOI Asset Code	Real Property Unique ID #	API:	FCI-Before:
1	AD106574	P08I01OS	100	0.75

#### **Project Description:**

The Wapato Diversion Dam and Headworks is the main irrigation facility that serves approximately 132,000 acres on the Yakama Nation located in central Washington.

The Wapato Dam is the major diversion structure serving the Wapato Irrigation Project (WIP). It supplies water to a majority of the irrigated acreage. It is located on the Yakima River at RM 106.6, a mile south of Union Gap, near the northwest corner of the Yakama Reservation. It consists of two structures, referred to as the east and a west segment, as the Yakima River is split into two branches (east and west) at this point by an island. The crest length of the east segment is 420 feet, and the crest length of the west segment is 200 feet. Both segments are concrete structures; the west segment was originally 14 feet high and the east segment, 12 feet high (BOR 1984a). During the construction of fish ladders in the 1980s, the crest of both segments was raised approximately 1 foot, resulting in a hydraulic height of approximately 9 feet for both segments. The two segments are connected by a cross dike that traverses the island, containing a sheet pile cutoff wall.

The dam was constructed in the early part of the 20th century. In 1916, Congress appropriated \$200,000 for the construction of a diversion dam on the Yakima River to divert water for a major expansion of irrigation on the Yakama Reservation. Construction of the dam was completed in 1917. In its 86 years, Wapato Dam has been the subject of relatively little maintenance activity. Inspections of the dam after the 1996 and 1997 floods have revealed significant undercutting and scouring at various locations. Corrective actions are currently in the planning stage.

The Main Canal Headwork's and intake are located immediately upstream of and adjacent to the right abutment of the west segment of Wapato Dam. The headworks consist of six concrete intake bays with slide gates, a building situated atop the intake bays that houses the controls for the sliding gates, and a

sluice gate on the far-right side of the dam immediately adjacent to the right abutment. The slide gates are adjusted by electric motors. To prevent large debris from entering the intake bays, a trash rack structure is located in the fore-bay approximately 30 feet out from the intake bays. The trash rack is cleaned by a motorized rake that runs on tracks situated on top of the structure.

Asset has an FCI of 0.75 and an API of 100.

Therefore, the Asset Priority versus Facility Condition Index, API/FCI = 100

#### Scope of Benefits (SB):

The rehabilitation and modernization of the Diversion Dam and Headworks will improve worker safety, increase operational efficiency, prolong the structure's service life, and potentially enhance fish passage. The project demonstrates a major and measurable contribution to established goals and objectives of the Department and the Bureau, aligning with specific strategic plan outputs and outcomes. 100 pts

#### **Investment Strategy (IS):**

The Wapato Diversion Dam and Headworks investment strategy demonstrates an on-going position on operation and maintenance costs and a moderate leveraging of non-DOI resources through the use of Operation and Maintenance funds. The project demonstrates a major and measurable net savings for the Government, strongly supports financial sustainability efforts, or leverages significant non-DOI resources. 100 pts

# **Consequences of Failure to Act (CFA):**

Failure to rehabilitate the Wapato Diversion Dam and Headworks could have a major and measurable direct impact on employee health and safety. The effect on the local economy would be catastrophic as well. The economic benefits generated by the Wapato Irrigation Project to the local economy are estimated to be as high as \$900,000,000 on an annual basis. As alluded to earlier, the majority of the acres within the Wapato Irrigation Project are served by water that flows through the Wapato Diversion Dam and Headworks. Failure to complete this project would have major direct impacts on public or employee health and safety. 100 pts

#### **Ranking Categories:**

Category	Percent	Score
FCI Rating:	n/a	0.75
API Rating:	n/a	100
API/FCI Score:	(40%)	40
SB Score:	(20%)	20
IS Score:	(20%)	20
CFA Score:	(20%)	20
Total Score	(100%)	100

Combined ranking factors = (0.40 x API/FCI score) + (0.20 x SB score) + (0.20 x IS score) + (0.20 x CFA score)

#### **Capital Asset Planning**

Capital Plan Business Case Required: NO VE Study: Scheduled 1/2022, Completed TBD

#### **Project Costs and Status**

# **Project Cost Estimate (this PDS):**

Activity		thousands	Percent
Maintenance/Repair Work:	\$	TBD	100
Capital Improvement Work:	\$	0	100
Total:	S	TRD	100

#### **Project Funding History (entire project):**

History		Dollars in thousands	
Funded to Date:	\$	TBD	
FY 2024 Resources Management Construction Funding (this PDS):	\$	TBD	
FY 202# [FLREA/FLTP/Donation, etc.] Funding:	\$	0	
Future Funding to Complete Project:	\$	TBD	
Total:	\$	TBD	

# Class of Estimate: C

Estimate Escalated to: FY 2027/Q# 4

# **Planning and Design Funds:**

Planning Funds Received in FY 202#: \*\$ TBD Design Funds Received in FY 202#: \*\$ TBD

# **Major Milestones**

Construction Award/Start

Scheduled: FY 2023/Q1Actual: FY 2023/Q1

# Project Complete

Scheduled: FY 2028/Q# 1Actual: FY 202#/Q#

# **Project Data Sheet**

Prepared/Last Updated: 02/2023

DOI Approved: Yes

# **Annual Operations & Maintenance Costs \$**

Current: \$ 25,000 Projected: \$ 25,000 Net Change: +/-\$ 0

<sup>\*</sup> These amounts for planning and design are included in the total formulated to the FY 2024 budget on this project data sheet.

# BUREAU OF INDIAN AFFAIRS Project Data Sheet

Total Project Score/Ranking: 100 Planned Funding FY 2024: \$TBD

Funding Source: Resources Management Construction / Safety of Dams Projects – Rehabilitation A1124

& Dam Maintenance Projects – Rehabilitation A1125

#### **Project Identification**

Project Title: Neopit Dam-SOD Modifications

Project Number: 40160000, AN.WFXD0700.NEO00

Unit/Facility Name: Neopit Dam Region/Area/District: Midwest Region

Congressional District: 8

State: WI

Project Justification				
<b>DOI Asset Code</b>	FRPP Unique Id#	API:	FCI-Before:	
40160000	Neopit Dam	95	1.56	

#### **Project Description:**

Neopit Dam is located on the Menominee Indian Reservation, about 12 miles northwest of Keshena, Wisconsin. The dam is an embankment dam with a concrete spillway located near the left abutment. The dam has a structural height of about 18 feet and a reported crest length of approximately 237 feet. The features associated with this dam include the left and right embankment sections, the concrete spillway, concrete powerplant, and the water treatment facility. The water treatment facility and the concrete powerplant are abandoned, although the tribe is discussing the potential of re-building the powerplant.

A dam failure flood at Neopit Dam would potentially endanger a Population-At-Risk (PAR) of up to roughly 30 persons on bridges and in homes downstream from the dam. Twelve potential failure modes were evaluated during the course of this Comprehensive Review (CR) and seven of the potential failure modes identified are currently considered to present unacceptably high risks of dam failure, such that they are viewed to represent potential dam safety deficiencies. Five of the potential failure modes are associated with normal operating conditions and two potential failure modes are associated with the spillway and overtopping of the dam during a flood event.

The potential failure modes under normal conditions involve potential erosion at the spillwayembankment contact, internal erosion through the embankment, internal erosion along buried conduits, erosion through the foundation, and failure of the concrete. The risks for these potential failure modes are high due to the uncertainty associated with the estimates for current conditions. The uncertainty is largely a result of the lack of documentation and construction information. There are two potential failure modes associated with flood loadings that warrant expedited action (outstanding EDSA); one is overtopping of the dam and failure due to headward erosion that leads to uncontrolled reservoir releases and the second potential failure mode is similar but is due to debris plugging the spillway and causing overtopping.

The remaining five potential failure modes relate to potential seepage-related failures. Repairing and rehabilitating the dam of these failure modes will bring this dam into an acceptable safety category.

#### Scope of Benefits (SB):

The Safety of Dams (SOD) Program is primarily a public safety program, with the intent to reduce the risks, which are posed by dams located on Indian Reservations, to people, property, and the environment. The SOD program protects the public by identifying and implementing necessary corrective actions to make dams as safe as practically possible and to reduce the potential threat to human life and property due to a catastrophic dam failure. When structural modifications are required to correct safety of dams deficiencies, the program ensures that modifications are completed in an economically, technically, environmentally, and culturally sound manner. The program monitors performance of dams through regular examinations and instrumentation monitoring. The program provides a consistent and logical approach to manage and reduce the risk posed by dams that are under the jurisdiction of the Bureau.

#### **Investment Strategy (IS):**

The Neopit Dam investment strategy demonstrates a steady state position on operation and maintenance costs and a moderate leveraging of non-DOI resources.

### **Consequences of Failure to Act (CFA):**

Failure to complete the Neopit Dam would have a major and measurable direct impact on public or employee health and safety

#### **Ranking Categories:**

Category	Percent	Score
FCI Rating:	n/a	1.56
API Rating:	n/a	95
API/FCI Score:	(40%)	40
SB Score:	(20%)	20
IS Score:	(20%)	20
CFA Score:	(20%)	20
<b>Total Score:</b>	(100%)	100

Combined ranking factors = (0.40 x API/FCI score) + (0.20 x SB score) + (0.20 x IS score) + (0.20 x CFA score)

#### **Capital Asset Planning**

Capital Plan Business Case Required: NO VE Study: Scheduled TBD Completed

#### **Project Costs and Status**

# **Project Cost Estimate (this PDS):**

Activity	<b>Dollars</b> in thousands	Percent
Maintenance/Repair Work:	\$ TBD	100
Capital Improvement Work:	\$	
Total:	\$ TDB	100

# **Project Funding History (entire project):**

History	Dollars in thousands
Funded to Date:	\$ 890
FY 2021 [21XA2301DD] Funding (this PDS):	\$ 890
FY 2024 [24XA2301DD] Funding (this PDS):	\$ TBD
FY 202# [FLREA/FLTP/Donation, etc.] Funding:	\$
Future Funding to Complete Project:	\$ TBD
Total:	\$ TBD

# Class of Estimate: C

Estimate Escalated to: TBD

# **Planning and Design Funds:**

Planning Funds Received in FY 202#:\* \$ TBD (in thousands)

Design Funds Received in FY 202#:\* \$ TBD (in thousands)

#### **Major Milestones**

Construction Award/Start

• Scheduled: 2025

• Actual: TBD

# **Project Complete**

Scheduled: TBDActual: TBD

#### **Project Data Sheet**

Prepared/Last Updated: 02/2023

DOI Approved: YES

# **Annual Operations & Maintenance Costs \$**

Current: \$ 5,000 Projected: \$ 5,000 Net Change: +/-\$ 0

<sup>\*</sup> These amounts for planning and design are included in the total formulated to the FY 2024 budget on this project data sheet.

# BUREAU OF INDIAN AFFAIRS Project Data Sheet

Total Project Score/Ranking: 100 Planned Funding FY 2024: \$TBD

Funding Source: Resources Management Construction / Safety of Dams Projects - Rehabilitation A1124

#### **Project Identification**

Project Title: Tufa Stone Dam Rehabilitation

Project Number: 40160000, AN.WHXD0303.TUF00 Unit/Facility Name: Tufa Stone Dam Rehabilitation

Region/Area/District: Western Region

Congressional District: 2

State: AZ

Project Justification					
<b>DOI Asset Code</b>	DOI Asset Code FRPP Unique Id# API: FCI-Before:				
40160000	Tufa Stone Dam	95	1.27		

#### **Project Description:**

Tufa Stone Dam is an earthen embankment located in Gila County, Arizona, on the San Carlos Indian Reservation, approximately 2 miles northwest of the town of San Carlos, Arizona. The dam was constructed on Tufa Stone Creek, reportedly by the San Carlos Apache Tribe in 1944 for recreation and flood control. Original and modification design and construction records are not available. It originally had a maximum height of approximately 27.5 feet and a reservoir capacity of about 110 acre-feet. The crest was 920 feet long and the total volume of embankment material was approximately 24,000 yd<sup>3</sup>. In 1952, the dam was raised from elevation 2776.8 to 2781.5 to provide increased water storage, and two unlined spillways were constructed with crest elevations of 2777.0 and 2779.5 feet at the left and right abutments, respectively.

The fatality rate used for the PAR of 43 (people in homes) was 0.1, and to this result, 3 fatalities at a road crossing were added. The worst case scenario as a seepage failure mode, with a failure occurring at night and with no warning time the life loss estimate is 7.

Three potential failure modes (FM) were identified in the course of this Issue Evaluation (IA); FM #1 – Internal erosion of embankment material into or along the outlet pipe during a flood, FM #2 – Internal erosion through the embankment under flood loadings conditions, FM #3 – Internal erosion through foundation during the flood.

FY 2024 funding will allow for the rehabilitation design of Tufa Stone Dam and future funding for rehabilitation construction will bring all potential failure modes within safe program guidelines. Rehabilitation construction will restore the safety of the dam and will provide for recreation and proper flood control protection to San Carlos and surrounding community.

#### **Scope of Benefits (SB):**

The Safety of Dams (SOD) Program is primarily a public safety program, with the intent to reduce the risks, which are posed by dams located on Indian Reservations, to people, property, and the environment. The SOD program protects the public by identifying and implementing necessary corrective actions to make dams are as safe as practically possible and to reduce the potential threat to human life and property due to a catastrophic dam failure. When structural modifications are required to correct safety of dams deficiencies, the program ensures that modifications are completed in an economically, technically, environmentally, and culturally sound manner. The program monitors performance of dams through regular examinations and instrumentation monitoring. The program provides a consistent and logical approach to manage and reduce the risk posed by dams that are under the jurisdiction of the Bureau.

### **Investment Strategy (IS):**

The Tufa Stone Dam investment strategy demonstrates a steady state position on operation and maintenance costs and a moderate leveraging of non-DOI resources.

#### **Consequences of Failure to Act (CFA):**

Failure to complete the Tufa Stone Dam would have a major and measurable direct impact on public or employee health and safety.

#### **Ranking Categories:**

Category	Percent	Score	
FCI Rating:	n/a	1.27	
API Rating:	n/a	95	
API/FCI Score:	(40%)	74.8	
SB Score:	(20%)	20	
IS Score:	(20%)	20	
CFA Score:	(20%)	20	
<b>Total Score:</b>	(100%)	100	

Combined ranking factors = (0.40 x API/FCI score) + (0.20 x SB score) + (0.20 x IS score) + (0.20 x CFA score)

## **Capital Asset Planning**

Capital Plan Business Case Required: Yes VE Study: Scheduled TBD Completed

#### **Project Costs and Status**

# **Project Cost Estimate (this PDS):**

Activity		thousands	Percent
Maintenance/Repair Work:	\$ T	BD	100
Capital Improvement Work:	\$ 0	1	0
Total:	S T	BD	100

# **Project Funding History (entire project):**

History	Dolla	rs in thousands
Funded to Date:	\$	500
FY 2024 [24XA2301DD] Funding (this PDS):	\$	TBD
FY 202# [FLREA/FLTP/Donation, etc.] Funding:	\$	0
Future Funding to Complete Project:	\$	TBD
Total:	\$	TBD

# **Class of Estimate: C**

Estimate Escalated to: TBD

# **Planning and Design Funds:**

Planning Funds Received in FY 2024: \* \$ 0

Design Funds Received in FY 2024: \* \$ 1,000 (in thousands)

# **Major Milestones**

Construction Award/Start

Scheduled: 2026Actual: TBD

Project Complete

Scheduled: TBDActual: TBD

#### **Project Data Sheet**

Prepared/Last Updated: 02/2023

DOI Approved: Yes

# **Annual Operations & Maintenance Costs \$**

Current: \$ 10,000 Projected: \$ 10,000 Net Change: +/-\$ 0

<sup>\*</sup> These amounts for planning and design are included in the total formulated to the FY 2024 budget on this project data sheet.

# BUREAU OF INDIAN AFFAIRS Project Data Sheet

Total Project Score/Ranking: 100 Planned Funding FY 2024: \$TBD

Funding Source: Resources Management Construction / Dam Maintenance Projects - Rehabilitation

A1125

#### **Project Identification**

Project Title: Ghost Hawk Dam-SOD Modifications Project Number: 40180000, AA.K400GHHK.00000

Unit/Facility Name: Ghost Hawk Dam Region/Area/District: Great Plains Region

Congressional District: AL

State: SD

Project Justification							
DOI Asset Code FRPP Unique Id# API: FCI-Before:							
40180000	Ghost Hawk Dam	95	1.28				

#### **Project Description:**

Ghost Hawk Dam is a homogeneous earthfill structure located on the Rosebud Reservation approximately 3 miles northwest of Rosebud, SD on a tributary of the Little White River. The dam was constructed in 1975 as part of Hwy No. 7. The dam impounds 160 ac-ft. at elevation 2443. The dam is 42 ft. high with a crest length of 500 ft. and a crest with of 44 ft. the dam has an overall Safety of Dams condition classification of poor, with a downstream hazard classification of high. If this dam fails, the population at risk is 46 according to the Dam Consequence Rating and threatens significant cultural and historic sites. The dam has a high probability for overtopping and the Comprehensive Review listed overtopping as an Expedited Safety Action item. The project will look at reducing the potential for overtopping, spillway replacement and also to reduce the potential for seepage through the dam embankment. The BIA completed the Issue Evaluation study in FY 2012 on the facilities to determine which deficiencies are high risk and should be included in this project.

# Scope of Benefits (SB):

The Safety of Dams (SOD) Program is primarily a public safety program, with the primary intent to reduce the potential loss of life and other risks, which are posed by dams located on Indian Reservations, to people, property, and the environment. The SOD program protects the public by identifying and implementing necessary corrective actions to make dams are as safe as practically possible and to reduce the potential threat to human life and property due to a catastrophic dam failure. When structural modifications are required to correct safety of dams deficiencies, the program ensures that modifications are completed in an economically, technically, environmentally, and culturally sound manner. The program monitors performance of dams through regular examinations and instrumentation monitoring. The program provides

a consistent and logical approach to manage and reduce the risk posed by dams that are under the jurisdiction of the Bureau.

# **Investment Strategy (IS):**

The Ghost Hawk Dam investment strategy demonstrates a steady state position on operation and maintenance costs and a moderate leveraging of non-DOI resources.

# **Consequences of Failure to Act (CFA):**

Failure to complete the Ghost Hawk Dam would have a major and measurable direct impact on public or employee health and safety.

# **Ranking Categories:**

Category	Percent	Score
FCI Rating:	n/a	1.28
API Rating:	n/a	95
API/FCI Score:	(40%)	40
SB Score:	(20%)	20
IS Score:	(20%)	20
CFA Score:	(20%)	20
<b>Total Score:</b>	(100%)	100

Combined ranking factors = (0.40 x API/FCI score) + (0.20 x SB score) + (0.20 x IS score) + (0.20 x CFA score)

# **Capital Asset Planning**

Capital Plan Business Case Required: NO VE Study: Scheduled TBD Completed

# **Project Costs and Status**

#### **Project Cost Estimate (this PDS):**

Activity	<b>Dollars in thousands</b>	Percent
Maintenance/Repair Work:	\$	
Capital Improvement Work:	\$ TBD	100
Total:	\$ TBD	100

#### **Project Funding History (entire project):**

History	<b>Dollars</b> in thousands
Funded to Date:	\$ 11,528
FY 2024 [24XA2301DD] Funding (this PDS):	\$ TBD
FY 2017 [14XA2301DD] Funding:	\$ 770
FY 2018 [21XA2301DD] Funding:	\$ 500
FY 2021 [21XA2301DD] Funding:	\$ 660
FY 2022 [22XA2301DD] Funding:	\$ 498
FY 202# [FLREA/FLTP/Donation, etc.] Funding:	\$
Future Funding to Complete Project:	\$ TBD
Total:	\$ TBD

# Class of Estimate: C

Estimate Escalated to: TBD

# **Planning and Design Funds:**

Planning Funds Received in FY 2017:\* \$ 770
Design Funds Received in FY 2018:\* \$ 500
Design Funds Received in FY 2021:\* \$ 660
Design Funds Received in FY 2022:\* \$ 498

# **Major Milestones**

Construction Award/Start

Scheduled: 2024Actual: TBD

# Project Complete

Scheduled: TBDActual: TBD

# **Project Data Sheet**

Prepared/Last Updated: 02/2023

DOI Approved: YES

# **Annual Operations & Maintenance Costs \$**

Current: \$ 23,000 Projected: \$ 23,000 Net Change: +/-\$ 0

<sup>\*</sup> These amounts for planning and design are included in the total formulated to the FY 2024 budget on this project data sheet.

# BUREAU OF INDIAN AFFAIRS Project Data Sheet

Total Project Score/Ranking: 100 Planned Funding FY 2024: \$TBD

Funding Source: Resources Management Construction / Dam Maintenance Projects - Rehabilitation

A1125

#### **Project Identification**

Project Title: Owhi Dam Rehabilitation

Project Number: 40180000, AA.WPXD0650.OWH00

Unit/Facility Name: Owhi Dam

Region/Area/District: Northwest Region

Congressional District: 4

State: WA

Project Justification							
<b>DOI Asset Code</b>	FRPP Unique Id#	API:	FCI-Before:				
40180000	Owhi Dam	95	1.28				

# **Project Description:**

Owhi Dam is located on located on the Little Nespelem River, within the Colville Indian Reservation in northeast Washington. Owhi Dam is a combination embankment and concrete dam. The dam is approximately 20 miles northeast of Grand Coulee Dam and 5 miles northeast of Nespelem, Washington. Owhi Dam was constructed for the Little Nespelem Irrigation Project in 1915, and was rehabilitated in 1952 and 2001. The dam was built at the outfall of the glacially formed lake and has a capacity of approximately 21,500 acre-feet at the spillway crest elevation. The spillway structure raises the Normal High Water Level of the lake by about 8 feet. The dam is operated and maintained by the Confederated Tribes of the Colville Reservation.

The design documentation of the various elements of the dam has not been located and likely does not exist. The dam has a maximum height of approximately 12 feet and a hydraulic height of approximately 8 feet. The length of the dam is approximately 150 feet long across the natural lake's outlet channel. The main dam consists primarily of an ungated concrete spillway/outlet works structure with embankments extending from either end to fill the natural drainage channel. In FY 2016, BIA initiated final design activity.

#### Scope of Benefits (SB):

The Safety of Dams (SOD) Program is primarily a public safety program, with the primary intent to reduce the potential loss of life and other risks, which are posed by dams located on Indian Reservations, to people, property, and the environment. The SOD program protects the public by identifying and implementing necessary corrective actions to make dams are as safe as practically possible and to reduce the potential threat to human life and property due to a catastrophic dam failure. When structural modifications are

required to correct safety of dams deficiencies, the program ensures that modifications are completed in an economically, technically, environmentally, and culturally sound manner. The program monitors performance of dams through regular examinations and instrumentation monitoring. The program provides a consistent and logical approach to manage and reduce the risk posed by dams that are under the jurisdiction of the Bureau.

#### **Investment Strategy (IS):**

The Owhi Dam investment strategy demonstrates a steady state position on operation and maintenance costs and a moderate leveraging of non-DOI resources.

# **Consequences of Failure to Act (CFA):**

Failure to complete the Owhi Dam Rehabilitation would have a major and measurable direct impact on public or employee health and safety.

# **Ranking Categories:**

Category	Percent	Score
FCI Rating:	n/a	1.28
API Rating:	n/a	95
API/FCI Score:	(40%)	40
SB Score:	(20%)	20
IS Score:	(20%)	20
CFA Score:	(20%)	20
<b>Total Score:</b>	(100%)	100

Combined ranking factors = (0.40 x API/FCI score) + (0.20 x SB score) + (0.20 x IS score) + (0.20 x CFA score)

# **Capital Asset Planning**

Capital Plan Business Case Required: NO VE Study: Scheduled TBD Completed

# **Project Costs and Status**

# **Project Cost Estimate (this PDS):**

Activity	Dollars in thousands	Percent
Maintenance/Repair Work:	\$ TBD	100
Capital Improvement Work:	\$	
Total:	\$ TBD	100

#### **Project Funding History (entire project):**

History	<b>Dollars in thousands</b>
Funded to Date:	\$ 700
FY 2024 [24XA2301DD] Funding (this PDS):	\$ TBD
FY 2016 [14XA2301DD] Funding:	\$ 770
FY 202# [FLREA/FLTP/Donation, etc.] Funding:	\$
Future Funding to Complete Project:	\$ TBD
Total:	\$ TBD

# Class of Estimate: C

Estimate Escalated to: TBD

# **Planning and Design Funds:**

Planning Funds Received in FY 2016:\* \$ 700 Design Funds Received in FY 2024:\* \$ 1,000

\* These amounts for planning and design are included in the total formulated to the FY 2024 budget on this project data sheet.

# **Major Milestones**

Construction Award/Start

Scheduled: 2027Actual: TBD

Project Complete

Scheduled: TBDActual: TBD


# **Project Data Sheet**

Prepared/Last Updated: 02/2023

DOI Approved: YES

# **Annual Operations & Maintenance Costs \$**

Current: \$ 23,000 Projected: \$ 23,000 Net Change: +/-\$ 0



Other Program Construction

# OTHER PROGRAM CONSTRUCTION

(Dollars in thousands)

Subactivity Program Element	2022 Enacted	2023 Enacted	2024 Fixed Costs (+/-)	2024 Internal Transfers (+/-)	2024 Program Changes (+/-)	2024 Request	Change from 2023 Enacted (+/-)
Telecommunications Improvement &							
Repair	1,419	2,419				2,419	
FTE							
Facilities/Quarters Improvement &							
Repair	4,069	4,619			+6,763	11,382	+6,763
FTE							
Construction Program Management	19,410	19,497	+104	-10,000	+750	10,351	-9,146
[Ft. Peck Water System]	[3,358]	[3,445]			[+32]	[3,477]	[+32]
[Water Safety and Sanitation]	[10,000]	[10,000]		[-10,000]			[-10,000]
FTE	11	11		-1	+8	18	+7
Water Safety & Sanitation				+10,000		10,000	+10,000
FTE				+1		1	+1
<b>Total Requirements</b>	24,898	26,535	+104		+7,513	34,152	+7,617
FTE	11	11			+8	19	+8

# **Summary of 2023 Program Changes:**

Request Component	Amount	FTE
Program Changes		
Facilities/Quarters Improvement & Repair	+6,763	
Construction Program Management	+750	+8
TOTAL, Program Changes	+7,513	+8

# **Program Description:**

The budget reflects the Biden-Harris Administration's commitments to Indian Country to ensure safe Native communities and address high-priority infrastructure needs. The Other Program Construction program provides funding for the rehabilitation and repair needs of structures in the Indian Affairs (IA) inventory that serve Regional and Agency offices across the Nation, telecommunications towers and equipment, BIA-owned water and wastewater systems, and transitioning the Indian Affairs fleet to all zero emission vehicles by 2030.

# **2024 Activities:**

The 2024 request supports:

• national strategic, operational, and liaison support for the facilities programs.

- facilities improvement and repair projects on the IA inventory of administrative buildings, housing units, telecommunication towers, drinking and wastewater infrastructure, and a wide variety of other constructed assets such as warehouses, storage facilities, and garages.
- upgrade of field communications equipment.
- the BIA fleet conversion to all Zero Emission Vehicles (ZEVs). The BIA Division of Facilities Management and Construction will provide electric vehicle Charging Stations per the IA-Fleet ZEV Acquisition and distribution plan.

# **Justification of 2024 Program Changes:**

The FY 2024 budget request for Other Program Construction program is \$34,152,000 and 19 FTE, a program change of +\$7,513,000 and +8 FTE from the 2023 Enacted.

## Facilities/Quarters Improvement & Repair (+\$6,763,000 / +0 FTE):

Zero Emission Fleet Modernization – The request includes a \$6.8 million increase to fully transition the Department's light duty fleet acquisitions to zero emission vehicles. This funding will provide critical planning and coordination capabilities, utility build-out and charging infrastructure, and zero emission vehicles. The planning includes prioritizing locations for deployment, determining infrastructure needs such as increased electrical supply and access for electric vehicle supply equipment, and coordinating installation to ensure Interior can maximize the use of these charging stations. By leveraging the buying power of the Federal Government and transforming its fleet of more than 600,000 cars and trucks to an all-electric fleet, the Administration can both save money for American taxpayers and accelerate the Nation's industrial capacity to supply domestically produced zero emission vehicles and electric batteries to create new good-paying jobs and address the climate crisis.

#### Construction Program Management (+\$750,000 / +8 FTE):

Funding in 2024 will allow IA to fully fund the Fort Peck water system as well as provide funding for facilities improvement and repair. Funding will also support additional staff to manage all major construction or renovation projects, ensuring effective resource protection and improved overall operation of programs in the most cost effective and environmentally responsible manner possible.

# **Other Program Construction Overview:**

The Other Program Construction program major activities include:

- Telecommunications Improvement and Repair
- Facilities/Quarters Improvement and Repair (F/QI&R)
- Construction Program Management

#### **Subactivity - Telecommunications Improvement & Repair (FY 2024: \$2,419,000):**

# Program Overview:

IA operates telecommunication sites that are critical to the Bureaus' mission. Identifying and remediating telecommunication issues are critical to the continuity of operations. Telecommunication projects target the repair or replacement of radio towers, base stations, and infrastructure; correction of safety conditions; and damage caused by fire, acts of nature, vandalism, etc. Telecommunication projects ensure compliance with regulations, correct identified life safety deficiencies, replace systems that fall outside the narrowband requirements, and provide emergency repairs.

Funding in FY 2024 includes \$609,000 to continue implementation of the Department of the Interior Field Communication Modernization (DIFCOM) program, which, in BIA, will support Tribal land and resource management, emergency services, scientific studies, law enforcement, and/or wildland fire suppression. This is \$391,000 less than the FY 2023 Enacted amount. These funds will be used for other Telecommunications Improvement and Repair purposes.

# Subactivity - Facilities/Quarters Improvement & Repair (FY 2024: \$11,382,000; FTE: 0):

#### Program Overview:

IA performs facilities/quarters improvement and repair (F/QI&R) work on existing administrative facilities. The program prioritizes projects to improve the safety and protect the health of employees and public in administrative buildings.

### Minor Improvement and Repair [\$2,729,000]:

Funds are used to correct priority deficiencies and support code compliance repairs necessary to provide safe, functional facilities and minimize program personnel's exposure to potential life, safety, and health hazards. In FY 2024, the program will focus on the disposal backlog of facilities that are ready for demolition or transfer to Tribes within the General Administration portfolio.

#### Facility Condition Assessments [\$640,000]:

The purpose of the program is to complete a comprehensive condition assessment and inventory validation of all IA-owned or -leased real property assets on a three-year cycle. Assessments identify new deficiencies and validate existing deficiencies tracked in the Indian Affairs Facilities Management System (IA-FMS) for assets that provide Trust Services to Tribes and Tribal members. Condition assessments identify Deferred Maintenance (DM) needs and include a computation of the current replacement value of each asset, which is necessary to calculate the asset's Facility Condition Index (FCI). Condition assessments include major building systems such as fire and life safety, HVAC, and electrical systems, as well as structural integrity evaluations.

#### **Emergency Repairs [\$200,000]:**

The Emergency Repairs program provides reimbursement funds to mitigate or eliminate immediate threats to life, safety, health or property.

#### **Environmental Projects [\$350,000]:**

The Environmental Projects program addresses environmental clean-up in accordance with environmental laws and regulations. Specifically, funds are used to assess, characterize, remediate, and monitor potential or actual releases of environmental contaminants at IA-owned general administration facilities. Environmental projects include the upgrade or replacement of storage tanks, wastewater systems, water systems, water towers, or wells; removal and disposal of contaminated soils and hazardous or toxic materials; abatement of asbestos and lead paint; and sampling and analysis of environmental contaminants, including testing for and mitigation of radon gas.

#### **Zero Emission Vehicles and Charging Infrastructure [\$7,463,000]:**

In support of the President's goal of transitioning to a fully Zero Emission Vehicle Federal fleet, IA's budget includes \$7.463 million for zero emission vehicle (ZEV – battery, electric, plug-in electric hybrid, and hydrogen fuel cell vehicles) acquisitions and deploying necessary vehicle charging and refueling infrastructure. The IA's ZEV acquisitions may include vehicles for both its agency-owned and GSA-leased segments of its vehicle fleet, including incremental costs of leased vehicles and lease payments to GSA for conversion of agency-owned vehicles to GSA's leased fleet where appropriate.

To ensure effective and efficient deployment of ZEVs, IA will prioritize transition to ZEVs where it is simplest and allow time for additional planning where mission demands pose a challenge to transitioning based on current technologies. Integral to this preparation is growth in the number of agency-accessible re-fueling points (vehicle charging stations). In installing this infrastructure on-site to support acquired ZEVs, IA will take the long-term view to ensure efficiencies and thereby ensure wise infrastructure decisions that limit total expenditures.

To manage the ZEV fleet, IA will rely on a cross-functional team from operations, facilities, finance, and acquisition departments with executive leadership support. IA's fleet and facility managers will work closely and employ existing training and tools to control utility costs by managing the overall charging load and ensure a seamless operation that now will involve building systems and vehicles together.

#### Subactivity - Construction Program Management (FY 2024: \$10,351,000; FTE: 18):

#### Program Overview:

Construction Program Management provides for national strategic, operational, and liaison support for facilities programs. Additional staff will assist the program to ensure all major construction or renovation projects materially contribute to effective resource protection and improved overall operation of programs in the most cost effective and environmentally responsible manner possible. The program also manages and oversees all maintenance programs, which are accomplished through commercial contracts, Pub. L. 93-638 contracts, Pub. L. 100-297 grants, or compacts with Tribes or Tribal organizations.

#### Construction Program Management [\$5,374,000; FTE: 18]:

Construction program management staff supports the construction, repair, and replacement of administrative facilities that provide Trust Services to Tribes across the IA inventory which includes 61,024 buildings—more than 30.6 million square feet—nation-wide and includes all associated site

utilities. The buildings are located in 28 States and are distributed over approximately 407 sites that are often remote and isolated.

#### **Indian Affairs-Facility Management System (IA-FMS) [\$1,500,000]:**

The IA-FMS is a suite of applications that integrate work management and asset management functions of the IA construction program. IA-FMS is built on the facility maintenance management system used by all DOI bureaus. DOI has an enterprise license agreement on behalf of the bureaus to address licensing requirements. Each bureau is required to pay a DOI License Cost Allocation each year to DOI. The IA-FMS interfaces with the DOI system of record, the Financial and Business Management System (FBMS), on facility maintenance activities associated with IA-funded assets that include schools, detention centers, telecommunication towers, and general administration facilities. The IA-FMS serves as the primary tool for gathering, tracking, and monitoring maintenance data on IA-funded assets.

#### **Fort Peck Water System [\$3,477,000]:**

In accordance with the requirements of the Fort Peck Reservation Rural Water System Act of 2000, BIA funds operations, maintenance, and repair for the completed sections of the Fort Peck Water System located within the Fort Peck Indian Reservation boundaries. This system ensures a safe and adequate municipal, rural, and industrial water supply for the residents of the Fort Peck Indian Reservation in the State of Montana, as well as the citizens of Roosevelt, Sheridan, Daniels, and Valley counties in the State, outside the Fort Peck Indian Reservation.

# Subactivity – Water Safety & Sanitation (FY 2024: \$10,000,000; FTE: 1):

#### Program Overview:

In prior years, this funding was part of the Construction Program Management subactivity. Indian Affairs is requesting a separate subactivity for this program in FY 2024 in order to more effectively track and implement this program. This program supports improvement and repair projects that address public health and safety compliance issues at BIA-owned drinking water and sanitation systems. These Water Safety & Sanitation funds will be used to address EPA notice of violations, contamination issues, critical risks of system failure, water quality, supply, system deficiencies, systems near end of service life, review of historic evaluations to determine potential future preventative measures, system upgrades as needed, and removal of lead plumbing from Indian Affairs facilities. Additionally, the program will conduct assessments of BIA water systems to guide investments that will systematically improve water sanitation. The activities planned for this Program support the Justice40 initiative's goals to invest in disadvantaged communities.

Fund Year	Priority Within the FY	Facility or Unit/Program Name	Project Title	Cong. District	Total Project Cost	Funded to Date	Funding Request	Remaining to be Funded	Future Years of Plan with Funding	Investment Category/ Work Classification	Funding Sources for Other Phases	DOI Score
2024		Telecommunications Improvement and Repair	Multiple projects at various locations				1,810					
2024		Telecommunications Improvement and Repair	Department-wide radio modernization Interior Field Communications Modernization Project (DIFCOM)				609					
			Telecommunications Improvement and Repair				2,419					
2024		Facilities/Quarters Improvement and Repair	Minor Improvement and Repair				2,729		Ongoing			
2024		Facilities/Quarters Improvement and Repair	Facility Condition Assessments				640		Ongoing			
2024		Facilities/Quarters Improvement and Repair	Emergency Repairs				200		Ongoing			
2024		Facilities/Quarters Improvement and Repair	Environmental Projects				350		Ongoing			
2024		Facilities/Quarters Improvement and Repair	Zero Emission Vehicles and Charging Infrastructure				7,463					
			Facilities / Quarters Improvement and Repair				11,382					
2024		Program Management	Oversight for all IA Facilities Programs				5,374		Ongoing			
2024		Indian Affairs-Facility Management System	Facility/Asset Management Software				1,500		Ongoing			
2024		[Ft. Peck Water System]	OM&R of completed portions of the water system	MT - AL			3,477		Ongoing			
			Construction Program Management				10,351					
2024		Water Safety and Sanitation					10,000					
			Water Safety and Sanitation				10,000					
			2024 Total Other Program Construction				34,152					

Fund Year	Priority Within the FY	Facility or Unit/Program Name	Project Title	Cong. District	Total Project Cost	Funded to Date	Funding Request	Remaining to be Funded	Future Years of Plan with Funding	Investment Category/ Work Classification	Funding Sources for Other Phases	DOI Score
2025		Telecommunications Improvement and Repair	Multiple projects at various locations				2,419					
			Telecommunications Improvement and Repair				2,419					
2025		Facilities Improvement and Repair	Multiple projects at various locations				11,382		Ongoing			
			Facilities / Quarters Improvement and Repair				11,382					
2025		Program Management	Oversight for all IA Facilities Programs				5,374		Ongoing			
2025		Indian Affairs-Facility Management System	Facility/Asset Management Software				1,500		Ongoing			
2025		[Ft. Peck Water System]	OM&R of completed portions of the water system	MT - AL			3,477		Ongoing			
			Construction Program Management				10,351					
2025		Water Safety and Sanitation					10,000					
			Water Safety and Sanitation				10,000					
			2025 Total Other Program Construction				34,152					

Fund Year	Priority Within the FY	Facility or Unit/Program Name	Project Title	Cong. District	Total Project Cost	Funded to Date	Funding Request	Remaining to be Funded	Future Years of Plan with Funding	Investment Category/ Work Classification	Funding Sources for Other Phases	DOI Score
2026		Telecommunications Improvement and Repair	Multiple projects at various locations				2,419					
			Telecommunications Improvement and Repair				2,419					
2026		Facilities Improvement and Repair	Multiple projects at various locations				11,382		Ongoing			
			Facilities / Quarters Improvement and Repair				11,382					
2026		Program Management	Oversight for all IA Facilities Programs				5,374		Ongoing			
2026		Indian Affairs-Facility Management System	Facility/Asset Management Software				1,500		Ongoing			
2026		[Ft. Peck Water System]	OM&R of completed portions of the water system	MT - AL			3,477		Ongoing			
			Construction Program Management				10,351					
2026		Water Safety and Sanitation					10,000					
			Water Safety and Sanitation				10,000					
			2026 Total Other Program Construction				34,152					

Fund Year	Priority Within the FY	Facility or Unit/Program Name	Project Title	Cong. District	Total Project Cost	Funded to Date	Funding Request	Remaining to be Funded	Future Years of Plan with Funding	Investment Category/ Work Classification	Funding Sources for Other Phases	DOI Score
2027		Telecommunications Improvement and Repair	Multiple projects at various locations				2,419					
			Telecommunications Improvement and Repair				2,419					
2027		Facilities Improvement and Repair	Multiple projects at various locations				11,382		Ongoing			
			Facilities / Quarters Improvement and Repair				11,382					
2027		Program Management	Oversight for all IA Facilities Programs				5,374		Ongoing			
2027		Indian Affairs-Facility Management System	Facility/Asset Management Software				1,500		Ongoing			
2027		[Ft. Peck Water System]	OM&R of completed portions of the water system	MT - AL			3,477		Ongoing			
			Construction Program Management				10,351					
2027		Water Safety and Sanitation					10,000					
	•		Water Safety and Sanitation				10,000			•		
			2027 Total Other Program Construction				34,152					

Fund Year	Priority Within the FY	Facility or Unit/Program Name	Project Title	Cong. District	Total Project Cost	Funded to Date	Funding Request	Remaining to be Funded	Future Years of Plan with Funding	Investment Category/ Work Classification	Funding Sources for Other Phases	DOI Score
2028		Telecommunications Improvement and Repair	Multiple projects at various locations				2,419					
			Telecommunications Improvement and Repair				2,419					
2028		Facilities Improvement and Repair	Multiple projects at various locations				11,382		Ongoing			
			Facilities / Quarters Improvement and Repair				11,382					
2028		Program Management	Oversight for all IA Facilities Programs				5,374		Ongoing			
2028		Indian Affairs-Facility Management System	Facility/Asset Management Software				1,500		Ongoing			
2028		[Ft. Peck Water System]	OM&R of completed portions of the water system	MT - AL			3,477		Ongoing			
			Construction Program Management				10,351					
2028		Water Safety and Sanitation					10,000					
			Water Safety and Sanitation				10,000					
			2028 Total Other Program Construction				34,152					

## Land and Water Conservation Fund – Tribal Land Acquisition

#### DEPARTMENT OF THE INTERIOR

#### **BUREAU OF INDIAN AFFAIRS**

#### **LWCF - Tribal Land Acquisition**

For financial assistance to Tribes to acquire land, water, or interests in land or water for purposes consistent with chapter 2003 of title 54, United States Code, in accordance with criteria determined by the Secretary in consultation with Tribes, \$12,000,000, to be derived from the Land and Water Conservation Fund and to remain available until expended: Provided, That payments to Tribes may be made by the Secretary of the Interior through direct expenditure, grants, or cooperative agreements: Provided further, That of the amounts provided under this heading, up to \$1,000,000 shall be available for Federal administrative expenses.

Justification of Proposed Language Changes LWCF – Tribal Land Acquisition

1. Addition of LWCF – Tribal Land Acquisition

For financial assistance to Tribes to acquire land, water, or interests in land or water for purposes consistent with chapter 2003 of title 54, United States Code, in accordance with criteria determined by the Secretary in consultation with Tribes, \$12,000,000, to be derived from the Land and Water Conservation Fund and to remain available until expended: Provided, That payments to Tribes may be made by the Secretary of the Interior through direct expenditure, grants, or cooperative agreements: Provided further, That of the amounts provided under this heading, up to \$1,000,000 shall be available for Federal administrative expenses.

Justification of change: Addition of appropriations language for the authority to use unobligated discretionary balances in the LWCF to support Tribal land acquisitions for conservation and outdoor recreation purposes consistent with the LWCF.

#### **Summary of Requirements**

#### **Bureau of Indian Affairs**

#### LWCF TRIBAL LAND ACQUISITION

Dollars in Thousands (\$000)

ACCOUNT ACTIVITY Sub Activity Program Flowers	2022 Enacted		2023 Enacted		2024 Request Fixed Costs (+/-)	2024 Request Internal Transfers (+/-)	l Program		2024 Request		2024 Request TOTAL Change from 2023 (+/-)
Program Element	Amount	FTE	Amount	FTE	Amount	Amount	Amount	FTE	Amount	FTE	Amount
LWCF TRIBAL LAND ACQUISITION											
LWCF TRIBAL LAND ACQUISITION	-	-	-	-	-	-	+12,000	-	12,000	-	12,000
TOTAL, LWCF TRIBAL LAND ACQUISITION	-	-	-	-	-	-	+12,000	-	12,000	-	12,000

#### LWCF TRIBAL LAND ACQUISITION

(Dollars in thousands)

			2024 Fixed	2024 Internal	2024 Program		Change from 2023
Subactivity	2022	2023	Costs	Transfers	Changes	2024	Enacted
Program Element	Enacted	Enacted	(+/-)	(+/-)	(+/-)	Request	(+/-)
LWCF Tribal Land Acquisition					+12,000	12,000	+12,000
F7	Έ						
<b>Total Requirements</b>					+12,000	12,000	+12,000
F7	E						

#### **Summary of 2023 Program Changes**

Request Component	Amount	FTE
Program Changes		
LWCF Tribal Land Acquisition	+12,000	
TOTAL, Program Changes	+12,000	

#### **Program Description:**

The Land and Water Conservation Fund (LWCF) Tribal Land Acquisition program will use unobligated funding derived from the discretionary Land and Water Conservation Fund (LWCF) to support land acquisition activities for conservation and outdoor recreation and program administration.

#### **2024 Activities:**

The 2024 request supports:

- The LWCF Tribal Land Acquisition program will allow for the purchase of additional land
  interests across Indian Country for conservation and outdoor recreation purposes thereby
  increasing the amount of Tribal trust land for stewardship and other uses deemed beneficial by
  Tribes, consistent with the LWCF. These efforts will support Tribal sovereignty and selfdetermination through Tribal co-stewardship.
- The program will consult and coordinate closely with Tribes and utilize efficient and costeffective processes and procedures for acquiring land interests.

#### **Justification of 2024 Program Changes:**

The FY 2024 budget request for the LWCF Tribal Land Acquisition program is \$12,000,000 and 0 FTE, a program change of +\$12,000,000 and 0 FTE from the 2023 enacted amount.

#### **LWCF Tribal Land Acquisition (+\$12,000,000):**

The funding request includes \$12 million for Tribal land acquisition for conservation and outdoor recreation purposes consistent with the purposes of the LWCF. During LWCF listening sessions held in 2021, Tribes identified this as one of their top priorities. By using unobligated prior discretionary amounts deposited in the LWCF Fund, the proposal does not take annual funding away from long-standing LWCF programs. This proposal complements Tribal sovereignty over land and resource management through Tribal co-stewardship.

#### **LWCF Tribal Land Acquisition Overview:**

#### **Subactivity – LWCF Tribal Land Acquisition (FY 2024: \$12,000,000):**

#### **Program Overview:**

The Land and Water Conservation Fund (LWCF) Tribal Land Acquisition program will allow for the purchase of additional land interests across Indian Country for conservation and outdoor recreation purposes thereby increasing the amount of Tribal trust land for stewardship and other uses deemed beneficial by Tribes, consistent with the LWCF. These efforts will further enhance the ability of Tribes to continue traditional land-based activities like forestry and agriculture while supporting Tribal sovereignty and self-determination through Tribal co-stewardship.

BIA will conduct Tribal consultation on the approach for implementing the Tribal LWCF land acquisition program. It is expected the majority of funding will be awarded to Tribes for them to conduct land acquisition; however, there may be cases where it is appropriate for BIA to acquire lands on behalf of Tribes. As an example of the type or project envisioned, funding could be provided to a Tribe to purchase lands which protect ancient cultural sites as well as preserve habitat for critical species of concern and support co-stewardship with adjacent Federal land managers. The lands purchased by Tribes would be managed in perpetuity consistent with the purposes of the LWCF Act.

# Indian Land & Water Claim Settlements & Miscellaneous Payments

#### DEPARTMENT OF THE INTERIOR

#### **BUREAU OF INDIAN AFFAIRS**

### Indian Land and Water Claim Settlements and Miscellaneous Payments to Indians

For payments and necessary administrative expenses for implementation of Indian land and water claim settlements pursuant to Public Laws 99–264 [,114–322,] and [116–260] 101–618, and for implementation of other land and water rights settlements, [\$825,000] \$976,000, to remain available until expended. (Department of the Interior, Environment, and Related Agencies Appropriations Act, 2023.)

Justification of Proposed Language Changes

Indian Land and Water Claim Settlements and Miscellaneous Payments to Indians

1. Deletion of Public Laws 114–322 and 116–260.

"pursuant to Public Laws 99–264 [,114–322,] and [116–260] 101–618,"

Justification of change: The 2024 budget does not request discretionary funding for tribal water rights settlement payments. Public Law 114-322, enacted December 16, 2016, included the Blackfeet Water Rights Settlement and the Pechanga Water Rights Settlement. Public Law 116-260, enacted December 27, 2020, included the Montana Water Rights Protection Act, which satisfied the water rights claims of the Confederated Salish and Kootenai Tribes of the Flathead Indian Reservation, and the Navajo Utah-Utah Water Rights Settlement, which settled all claims to water rights in the State of Utah for the Navajo Nation. The BIA responsibility for payments to all water settlements has been satisfied either through discretionary appropriations or the Indian Water Rights Settlement Completion Fund established in Division G of the Bipartisan Infrastructure Law (P.L. 117–58) to satisfy Federal obligations to active tribal water settlements approved and authorized by an Act of Congress before the date of enactment of the BIL, November 15, 2021.

The remaining activities include the White Earth Reservation Land Settlement Act (P.L. 99–264) and miscellaneous payments associated with the Truckee River Operating Agreement (P.L. 101–618).

#### **Summary of Requirements**

#### **Bureau of Indian Affairs**

#### INDIAN LAND & WATER CLAIM SETTLEMENTS & MISCELLANEOUS PAYMENTS TO INDIANS

Dollars in Thousands (\$000)

ACCOUNT ACTIVITY Sub Activity	2022 Enacto		202 Enac		2024 Request Fixed Costs (+/-)	2024 Request Internal Transfers (+/-)	2024 Req Progra Chang (+/-)	m	2024 Request		2024 Request TOTAL Change from 2023 (+/-)		
Program Element	Amount	FTE	Amount	FTE	Amount	Amount	Amount	FTE	Amount	FTE	Amount		
INDIAN LAND & WATER CLAIM SETTLEMENT	INDIAN LAND & WATER CLAIM SETTLEMENTS & MISCELLANEOUS PAYMENTS TO INDIANS												
LAND SETTLEMENTS:													
White Earth Land Settlement Act (Adm.)	[625]	-	[625]	-	-	-	-	-	[625]	-	-		
MISCELLANEOUS PAYMENTS:													
Truckee River Operating Agreement	[200]	-	[200]	-	-	-	[+151]	-	[351]	-	151		
UNALLOCATED <sup>27</sup>	1,000	-	825	-	-	-	+151	-	976	-	151		
TOTAL, SETTLEMENTS/MISC. PAYMENTS	1,000	-	825	-	-	-	+151	-	976	-	151		

<sup>1/</sup> The BIA allotment from the \$2.5 billion Indian Water Rights Settlement Fund established in the Bipartisan Infrastructure Law (P.L. 117-58) met the BIA estimated total need for active water settlements, therefore no funding is requested for water settlement payments in 2024

<sup>&</sup>lt;sup>27</sup> FY23 was Enacted as unallocated, bracketed amounts show allocation of funding as submitted in spending plan to the Congress; FY24 unallocated distribution is TBD, bracketed amounts show possible allocations.

## INDIAN LAND AND WATER CLAIM SETTLEMENTS AND MISCELLANEOUS PAYMENTS TO INDIANS

(Dollars in thousands)

Subactivity Program Element LAND SETTLEMENTS:	2022 Enacted	2023 Enacted	2024 Fixed Costs (+/-)	2024 Internal Transfers (+/-)	2024 Program Changes (+/-)	2024 Request	Change from 2023 Enacted (+/-)
White Earth Land Settlement Act (Adm.) (Pub.L. 99-264)	[625]	[625]				[625]	
MISCELLANEOUS PAYMENTS:							
Truckee River Operating Agreement (Pub.L. 101-618)	[200]	[200]				[351]	[+151]
UNALLOCATED	1,000	825			+151	976	+151
Total Requirements	1,000	825			+151	976	+151
FTE							

#### **Summary of 2024 Program Changes:**

Request Component	Amount	FTE
Program Changes		
Unallocated	+151	
TOTAL, Program Changes	+151	

#### **Program Description:**

The Biden-Harris Plan for Tribal Nations includes a commitment to clean, safe drinking water and water infrastructure in Indian Country and all communities. Securing Tribal and individual Indian rights to historic land and ensuring permanent access to clean reliable water supply is important to Tribal sovereignty, quality of life, economic security, and sustained fundamental cultural values. To support these goals, DOI implements enacted Indian land and water rights settlements. Settlements often end decades of controversy and contention among Tribes and neighboring communities. Enacted settlements have become increasingly costly for the Federal government in the last several years making payments difficult to accommodate within discretionary appropriations limitations.

To support the funding stability for water settlements enacted after the Bipartisan Infrastructure Law (BIL), Pub.L. 117-58, the 2024 Budget proposes legislation to expand the Indian Water Rights Settlement Completion Fund to provide a mandatory funding source for future settlements. The proposal would provide a total of \$2.8 billion in mandatory funding to the Indian Water Rights Settlement Completion Fund; \$250 million annually over ten years for enacted and future water rights settlements, and \$34 million annually over ten years for requirements associated with the Ak Chin Indian Water Rights Settlement Project, the Animas-La Plata Project (Colorado Ute Settlement), the Columbia and Snake River Salmon Recovery Project (Nez Perce Settlement), and the Navajo-Gallup Water Supply Project.

#### **Justification of 2024 Program Changes:**

The FY 2024 budget request for the Indian Land and Water Claim Settlements and Miscellaneous Payments to Indians is \$976,000 and 0 FTE, a program change of +\$151,000 and 0 FTE from the 2023 enacted amount.

#### **UNALLOCATED (+\$151,000):**

The 2024 budget request will be directed to Federal obligation of the Truckee River Operating Agreement (TROA), Pub.L. 101-618. Additional funds will be used for BIA's assessed amount for Operations & Maintenance at Boca Dam and Reservoir that is now part of the TROA Federal court order requiring a Federal share.

### <u>Indian Land and Water Claim Settlements and Miscellaneous Payments to Indians (FY 2024:</u> \$976,000)

#### Program Overview:

The Biden-Harris Administration maintains a strong commitment to reach settlements, sometimes requiring federal appropriations, to resolve Tribal land and water rights claims and ensure Tribes and individual Indians have rightful ownership to land and rights to water to meet domestic, economic, cultural, and ecological needs. These investments improve the health and well-being of Tribal members and preserve existing economies and, over the long-term, bring the potential for jobs and economic development. The 2024 budget proposes to fund the following enacted settlements and agreement:

#### White Earth Land Settlement Act (Administration) (Pub.L. 99-264)

The White Earth Land Settlement Funds are used to investigate and verify questionable transfers of land by which individual Indian allottees or their heirs were divested of ownership and to achieve the payment of compensation to allottees or heirs in accordance with Pub.L. 99-264. A major portion of work is contracted under the authority of Pub.L. 93-638, as amended, to the White Earth Reservation Business Committee.

#### **Truckee River Operating Agreement (Pub.L. 101-618)**

Funds will be used to pay the BIA share of ongoing administrative fees for the Truckee River Operating Agreement authorized in Section 205 of the Truckee-Carson-Pyramid Lake Water Settlement Act for services provided to implement the settlement. In addition, funds will be used to pay the BIA share of the cost of operation and maintenance of Boca Dam and Reservoir pursuant to Section 7 of the Truckee River Operating Agreement.

Part of TROA administrative fees pay to retain a Special Hearing Officer, whose responsibility it is to hear disagreements among all TROA parties. The TROA administration fee also pays for the TROA Administrator to operate and maintain the Truckee River Operations model, a 15-month model, the output from which is used by all TROA parties to plan storage and use of their water.

## Indian Guaranteed Loan Program

#### DEPARTMENT OF THE INTERIOR

#### **BUREAU OF INDIAN AFFAIRS**

#### **Indian Guaranteed Loan Program Account**

For the cost of guaranteed loans and insured loans, [\$13,884,000]\$15,461,000, to remain available until September 30, [2024] 2025, of which [\$2,680,000]\$3,257,000 is for administrative expenses, as authorized by the Indian Financing Act of 1974: *Provided,* That such costs, including the cost of modifying such loans, shall be as defined in section 502 of the Congressional Budget Act of 1974: *Provided further,* That these funds are available to subsidize total loan principal, any part of which is to be guaranteed or insured, not to exceed [\$150,213,551]\$202,268,963. (Department of the Interior, Environment, and Related Agencies Appropriations Act, 2023.)

#### **Summary of Requirements**

#### **Bureau of Indian Affairs**

#### INDIAN GUARANTEED LOAN PROGRAM

Dollars in Thousands (\$000)

ACCOUNT ACTIVITY Sub Activity Program Element	2022 Enacte		202 Enac		2024 Request Fixed Costs (+/-)	2024 Request Internal Transfers (+/-)	2024 Req Progra Chang (+/-)	ım	2024 Req	uest	2024 Request TOTAL Change from 2023 (+/-)
Frogram Element	Amount	FTE	Amount	FTE	Amount	Amount	Amount	FTE	Amount	FTE	Amount
INDIAN GUARANTEED LOAN PROGRAM							•				
SUBSIDIES	10,204	-	11,204	-	-	-	+1,000	-	12,204	-	1,000
PROGRAM MANAGEMENT	1,629	-	2,680	-	+77	-	+500	-	3,257	-	577
TOTAL, INDIAN GUARANTEED LOAN PROGRAM	11,833	-	13,884	-	+77	-	+1,500	-	15,461	-	1,577

#### **Bureau of Indian Affairs LOANS**

## Justification of Fixed Costs Changes (Dollars In Thousands)

Fixed Cost Element	2023 Enacted Total or Change	2023 Enacted to 2024 Request Change	Description
Change in Number of Paid Days	-6	+6	This column reflects changes in pay associated with the change in the number of paid days between 2023 and 2024. 2024 has one day more than 2023.
Pay Raise	+66	+71	The President's Budget for 2024 includes one quarter of the 4.6% pay raise for 2023 and three quarters of a planned 5.2% pay raise for 2024.
Employer Share of Federal Employee Retirement System (FF	0	0	This column reflects no budgeted increase to the employer contribution to the Federal Employee Retirement System and a 0.6% increase to the employer contribution for the Law Enforcement Federal Employees Retirement System.
Loans Total Fixed Cost		+77	

#### INDIAN GUARANTEED LOAN PROGRAM

(Dollars in thousands)

Subactivity Program Element	2022 Enacted	2023 Enacted	2024 Fixed Costs	2024 Internal Transfers	2024 Program Change	2024 Request	Change from 2023 (+/-)
Subsidies	10,204	11,204			+1,000	12,204	+1,000
Program Management	1,629	2,680	+77		+500	3,257	+577
Total Requirements	11,833	13,884	+77		+1,500	15,461	+1,577

#### **Summary of 2024 Program Changes:**

Request Component	Amount	FTE
Program Changes		
• Subsidies	+1,000	
Program Management	+500	
TOTAL, Program Changes	+1,500	

#### **Program Description:**

The Indian Guaranteed Loan Program (IGLP) is part of the Office of Indian Economic Development and is managed by the Division of Capital Investment (DCI). The IGLP supports the President's commitment to expand economic and community development in Indian Country by aiding Indian businesses to obtain loans from private lenders, by issuing loan guarantees, and insuring loans, all of which increases lending to Indian businesses by reducing the risk to lenders. The IGLP propels Tribal community development by promoting the creation or expansion of Indian businesses that provide goods and services to Tribal communities and by advancing infrastructure development in Indian Country. A direct result of the IGLP's activity is the creation and retention of jobs with wages that can support decent living conditions and economic expansion in the communities the IGLP serves.

#### 2024 Activities:

The 2024 request supports:

- Loan guarantees and insurance for up to \$202.3 million in loan principal for new loans made by private lenders to Indian-owned businesses in Indian country.
- Effective management of previously issued loan guarantees and loan insurance, including timely processing of loan modification requests, claims for loss, and collection action.
- Development and implementation of program policies and internal controls.
- Management of distressed loans that are at risk of default or have defaulted.
- Technical assistance to borrowers, lenders, Tribes, and the public.

#### **Justification of FY 2024 Program Changes:**

The FY 2024 budget request for the Indian Guaranteed Loan Program activity is \$15,461,000 and 0 FTE, a program change of +\$1,500,000 from the 2023 Enacted amount.

#### **Subsidies (+\$1,000,000):**

The 2024 budget request amount supports subsidies on \$202.3 million of loan principal, based on 2024 subsidy rates developed by the Office of Management and Budget (OMB). This is an increase of \$52.1 million over the amount supported by the 2023 Enacted funding level. The increased subsidy will enhance the positive economic impact of supported Indian businesses. The subsidy will support more projects traditional to economic development. It will also help Indian Country address current daunting challenges, such a shift in energy production away from fossil fuels, ongoing COVID response, the buildup of plastic and other persistent trash, the creation and renewal of key infrastructure, the need for adequate Internet and cellular service coverage, IT cybersecurity, and more. There is significant demand for the Indian Loan Guarantee Program and it could easily grow by a third each year, for several years, without running short of worthy applications. Program use is closely tied to projects lenders and borrowers believe it can support. The increased funding requested will result in more business innovation and economic development across Indian Country.

#### Program Management (+\$500,000):

An increase in program management funding will improve the program's ability to support Indian Country. The increase would assist OIED in finding creative ways to support and deliver this valuable program and while maintaining low loss rates, accessibility to borrowers and lenders, and regular, responsible reporting to officials at Treasury, OMB, Congress, and other stakeholders.

The increase will support additional and expanded Technical Assistance to applicants and lenders. The program will be able to expand business and loan structuring advice, better analyze applications, and address the administrative functions necessitated by modern IT, training, reporting and record-keeping functions. The increase will support the program's ability to improve risk management, work collaboratively with lenders and borrowers to optimize economic development opportunities, and ensure the program is in the position of closely monitoring lenders and loans to get ahead of and mitigate new issues as they emerge.

Note: This increase does not show an increase in FTE. This office falls within the Office of the Secretary-Indian Affairs and all FTE are reflected as reimbursable FTE with the Office of the Secretary.

#### **Indian Guaranteed Loan Program Overview:**

Funding for IGLP supports subsidies of new loans issued under the Loan Guarantee, Insurance and Interest Subsidy program, part of the Indian Financing Act of 1974 (Pub.L. 93-262), as amended. Loan guarantees and insurance for new loans made by private lenders to Indian-owned businesses in Indian country cover up to 90 percent of outstanding loan principal and accrued interest to reduce lender risk and make Indian business financing more readily available.

In addition to IGLP loans, the program's credit portfolio includes loan guarantees issued prior to FY 1992, originally supported by the Indian Loan Guarantee and Insurance Fund, which is no longer in existence. The IGLP also supports monitoring and enforced collection of direct loans made under the Indian Financing Act prior to 1995, when that program was terminated, some with terms as long as 30 years.

#### **Subactivity - Subsidies (FY 2024: \$12,204,000; FTE: 0):**

#### Program Overview:

Loan Guarantees - This program directly supports Indian business efforts to become and remain competitive in an economy that is linked regionally, nationally, and internationally. Loans guaranteed or insured by the program support everything from business start-ups to business expansion, to renovation required to remain competitive, to restructuring. Many of the loans the program makes possible have a profound impact on a local Indian community's quality of life: facilitating cultural museums, health clinics, services otherwise unavailable to a geographically remote community, well-designed and properly functioning administrative buildings, and similar projects.

Loan Insurance - The program issues loan insurance primarily for smaller projects, many of them start-ups. Lenders and borrowers benefit from both the cost and speed of this credit enhancement program. Loan insurance premiums are just one percent of the insured loan amount, as opposed to two percent for loan guarantees. Because DCI normally does not have to review the lender's underwriting before insurance becomes effective, borrowers and lenders can proceed rapidly to loan closing, without waiting for government approval. Some borrowers have successfully entered the health food manufacturing industry. Others have opened or expanded businesses offering their communities services such as tailoring, hauling, restaurants, childcare, and other essential services, enhancing the local quality of life.


The 2024 budget will support an increasingly diverse and sophisticated array of Indian businesses, including the types of Indian-owned businesses Tribal members have historically had to go off-reservation to obtain, such as health care, recreational options, restaurants, clothing, plumbing services, etc. The Indian Loan Guarantee and Insurance Program addresses potential lender concerns for servicing Indian communities and allows lenders to offer financing on commercially reasonable terms.

#### Subactivity - Program Management (FY 2024: \$3,257,000; FTE: 0):

#### Program Overview:

Funds are used to pay for salaries, travel, training, program marketing and outreach, program management software, file management, and operational costs. Program management includes DCI's administration of the program's credit portfolio, development of program policies, oversight of regulatory compliance, application review, loan modification analysis, claim for loss review, and enforced collection of assigned guaranteed and insured loans once there has been payment on a claim for loss and DCI is subrogated to the rights of the lender. DCI staff interact directly with lenders, borrowers, and local economic development organizations to provide technical assistance for loan guarantee applications. Field representatives monitor, prepare reports on, and, when necessary, address problems with outstanding loans. To ensure sound program management and oversight, DCI works regularly with

representatives of the Department of Justice and Department of the Treasury, as well as the DOI Office of the Solicitor.						



Permanent Appropriations

## DEPARTMENT OF THE INTERIOR BUREAU OF INDIAN AFFAIRS PERMANENT APPROPRIATIONS

14-2204	White	Earth Settlement Fund				
14-99250	Miscel	laneous Permanent Appropriations				
14-	5468	Power Revenues, Indian Irrigation Projects				
14-	5240	Operations and Maintenance, Irrigation Systems				
14-	5442	Alaska Resupply Program				
14-	2623	Claims and Treaty Obligations				
14-5051	Operat	tion and Maintenance of Quarters				
14-5740 Selis-Q		Olispe Ksanka Settlement Trust Fund				
14-2699	Indian	Water Rights Settlement Completion Fund				
14-2628	Indian	Guaranteed Loan Program Account				
14-4409	Revolv	ving Fund for Loans Liquidating Account				
14-4410	Indian	Loan Guaranty and Insurance Fund Liquidating Account				
14-4415	Indian	Guaranteed Loan Financing Account				
14-4416	Indian	Direct Loan Financing Account				

#### WHITE EARTH SETTLEMENT FUND

(Dollars in thousands)

	2022	2023	2024 Fixed Costs	2024 Internal Transfers	Changes	2024	Change from 2023 Enacted
Account	Enacted	Enacted	(+/-)	(+/-)	(+/-)	Request	(+/-)
White Earth Land Settlement fund	215	1,750				1,750	
FTE	0	0				0	
Total Requirements	215	1,750				1,750	
Total FTE	0	0				0	

#### White Earth Land Settlement Fund (FY 2024: \$1,750,000):

#### Program Overview:

The White Earth Reservation Land Settlement Act of 1985 (Pub.L. 99-264) authorizes the payment of funds to eligible allottees or heirs as defined in the Act. The payment of funds shall be treated as the final judgment, award, or compromise settlement under the provisions of Title 31, United States Code, section 1304. Compensation is paid for the fair market value as of the date of questionable taking of allotted land, less any compensation actually received, plus compound interest to the date of payments.

#### MISCELLANEOUS PERMANENT APPROPRIATIONS

(Dollars in thousands)

	2022	2023	2024 Fixed Costs	2024 Internal Transfers	2024 Program Changes	2024	Change from 2023 Enacted
Account	Enacted	Enacted	(+/-)	(+/-)	(+/-)	Request	(+/-)
Power Revenues, Indian Irrigation Projects	77,775	75,388			+7	75,395	+7
FTE	86	86				86	0
O&M Indian Irrigation Systems	37,982	38,647			+193	38,840	+193
FTE	167	167				167	0
Alaska Resupply Program	293	1,115			-26	1,089	-26
FTE	1	1				1	0
Claims and Treaty Obligations	41	41				41	0
FTE							0
Total Requirements	116,091	115,191			+174	115,365	+174
Total FTE	254	254				254	0

#### Activity – Power Revenues, Indian Irrigation Projects (FY 2024: \$75,395,000; FTE: 86):

#### Program Overview:

The BIA owns three power projects, two in Arizona and one in Montana. The BIA operates and maintains the San Carlos Irrigation and Power Project and the Colorado River Power Project in Arizona. The Confederated Salish and Kootenai Tribes of the Flathead Reservation operate Mission Valley Power in Northwest Montana under a Pub.L. 93-638 contract. The BIA-owned power projects distribute power to approximately 38,000 customers, both on and off the reservations.

These power projects generate revenue through the issuance of bills and associated collections from power consumers and users of the three power projects based on statutory requirements pursuant to section 4 of the Permanent Appropriation Repeal Act (48 Stat. 1227), signed June 26, 1934. Power rates are reviewed annually and published as necessary in the Federal Register when changes are proposed. As authorized by the FY 1984 Appropriations Act (Pub.L. 98-146), collections are invested in interest-bearing securities until needed by a project.

The collected revenues are deposited in the U.S. Treasury for use by the respective projects. BIA administers the revenues to operate, maintain, and rehabilitate power system infrastructure on each project. Infrastructure includes power generating facilities, power substations, electrical switching stations, transmission lines, distribution lines, and other related equipment including deteriorated infrastructures.

#### Activity – Operations and Maintenance, Irrigation Systems (FY 2024: \$38,840,000; FTE: 167):

#### **Program Overview:**

These receipts are obtained through the annual collection from water users of irrigated lands where assessments are levied pursuant to section 4 of the Permanent Appropriation Repeal Act (48 Stat. 1227), signed June 26, 1934, which allows assessments to be levied on irrigation projects constructed and owned by the United States for delivering service to Indian and non-Indian landowners and water users.

Fifteen of the irrigation projects owned by the BIA charge their water users an annual operations and maintenance fee to fund the cost of operating and maintaining the project and are considered self-supporting. The per acre assessment rate is calculated by estimating the cost of operations and maintenance (O&M) for the project, divided by the acreage. Assessment rates are published annually in the Federal Register notice. The collected funds are deposited in the U.S. Treasury, which BIA administers for operations and maintenance of the respective projects. As authorized by the FY 1984 Appropriations Act (Pub.L.98-146), collections are invested in interest-bearing securities until required for project operations.

Indian Affairs operates and maintains the irrigation infrastructure to deliver available water during the irrigation season for the authorized users at each project. Infrastructure includes 1) water storage reservoirs, diversion structures, and pumping plants and 2) canals and water control structures.

#### Activity – Alaska Resupply Program (FY 2024: \$1,089,000; FTE: 1):

#### Program Overview:

The Alaska Resupply Program (Pub.L. 77-457, as amended by Pub.L. 102-154) provides a supply of essential life-sustaining commodities, such as heating fuel and gasoline, to remote Alaskan Native villages and IA facilities. The commodities are purchased by the recipients and collected revenues are deposited into a special fund in the Treasury, to be available to carry out the provisions of the Alaska Resupply Program. The program is managed by Indian Affairs' Seattle Support Center in Seattle, Washington.

#### Activity – Claims and Treaty Obligations (FY 2024: \$40,500):

#### **Program Overview:**

This appropriation allows annual payments to fulfill continuing treaty requirements as follows:

*Treaties with the Seneca Tribe of Indians of New York* - Funds are paid in equal shares to members of the Seneca Nation as provided by the Act of February 19, 1831 (4 Stat. 442).

Treaties with the Six Nations of New York - The Six Nations are comprised of the Seneca, Tonawanda Band of Seneca, Tuscarora, Onondaga, Oneida, and Cayuga Tribes. The funds are allocated as follows: \$2,700 to the New York Indians for the purchase of dress goods, implements of husbandry, and other utensils suited to their circumstances. The remaining of \$1,800 is distributed per capita to the Oneida Indians under the jurisdiction of the Great Lakes Agency, Wisconsin, as provided by the Treaty of November 11, 1794, and the Act of February 25, 1799 (1 Stat. 618, 619).

Treaties with the Pawnees of Oklahoma – This money is distributed per capita to the Pawnees as provided by the Treaty of September 24, 1857, Article 2 (11 Stat. 729).

#### **OPERATION AND MAINTENANCE OF QUARTERS**

(Dollars in thousands)

Account	2022 Enacted	2023 Enacted	2024 Fixed Costs (+/-)	2024 Internal Transfers (+/-)		2024 Request	Change from 2023 Enacted (+/-)
Operation and Maintenance of Quarters	6,172	6,173			+38	6,211	+38
FTE	40	40				40	0
Total Requirements	6,172	6,173			+38	6,211	+38
Total FTE	40	40				40	0

#### Operation and Maintenance of Quarters (FY 2024: \$6,211,000; FTE: 40):

#### Program Overview:

The Federal Employees Quarters Facilities Act (Pub.L. 98-473, as amended (5 U.S.C. 5911)), authorizes Federal agencies to provide housing and related conveniences to their employees when conditions of employment or availability of housing warrant such action. The Law requires collection of rent and charges for related conveniences made available in connection with the occupancy of the housing unit. Funds collected are deposited into an account in the Treasury and made available to the Indian Affairs Operation and Maintenance (O&M) of Quarters program through annual appropriations. These funds are distributed to the servicing quarter's management program and expended for daily O&M activities at the location where the monies were collected. O&M of Quarters includes housing units for BIE employees. Funding and rent receipts associated with BIE quarters will continue to be managed by BIA in 2024.

The O&M Quarters program oversees management of over 2,500 housing units leased to IA employees, including single family houses, duplexes, triplexes, apartments, mobile homes, and trailer spaces. Rental rates for government-owned housing are determined through the Internet Quarters Management Information System (iQMIS), a centralized, web-based database and management tool. Rental rates take into consideration such factors as remoteness, age, and physical conditions of the quarters. The iQMIS interfaces with the Financial Business and Management System (FBMS), creating transparency coupled with improved audits, reconciliation, tracking, and distribution of funds. This system provides real time data for management and reporting. The Office of Facilities, Property, & Safety Management (OFPSM) provides management oversight for the O&M of quarters and maintains the national iQMIS database. Regions and agencies provide oversight at the local levels.

Quarters operation activities and costs include administrative services, utility system services/expenses, refuse disposal, fire protection, maintenance vehicle costs, communications costs, and pest control. Maintenance and repair activities and costs include routine preventive, routine cyclical, and unscheduled (emergency) work for quarters units and related structures (i.e., detached quarters garages), equipment and utility system repairs.

In FY 2024, the Operations and Maintenance of Quarters program will continue to address and provide oversight management; coordinate/process complaints, evictions, and appeals; on-site compliance reviews; housing requirements analysis; routine preventive maintenance and unscheduled maintenance including emergency repairs and improvement projects through established work ticket processes; and complete iQMIS and FBMS inventory updates. In accordance with OMB Circular A-45, as amended, the program will implement new survey rents and Consumer Price Index (CPI) adjustments to rental rates for all IA quarters nationwide.

#### SELIS-QLISPE KSANKA SETTLEMENT TRUST FUND

(Dollars in thousands)

Account	2022 Enacted	2023 Enacted	2024 Fixed Costs (+/-)	2024 Internal Transfers (+/-)	2024 Program Changes (+/-)	2024 Request	Change from 2023 Enacted (+/-)
Selis-Qlispe Ksanka Settlement Trust Fund	1,128,655	90,000				90,000	0
FTE	0	0				0	0
Total Requirements	1,128,655	90,000				90,000	0
Total FTE	0	0				0	0

#### Selis-Qlispe Ksanka Settlement Trust Fund (FY 2024: \$90,000,000):

#### Program Overview:

The Montana Water Rights Protection Act included in the Consolidated Appropriations Act, 2021 (Pub.L. 116-260) settles water rights claims of the Confederated Salish and Kootenai Tribes of the Flathead Indian Reservation. The Act establishes the Selis-Qlispe Ksanka Settlement Trust Fund (Fund) and authorizes appropriations to rehabilitate and modernize the existing Flathead Indian Irrigation Project, among other things. The CSKT settlement authorizes \$1.0 billion in discretionary appropriations and \$900 million in mandatory appropriations to be deposited into the Fund. Final discretionary amounts to satisfy settlement must be appropriated by FY 2030 to meet the terms of the settlements. The Act authorizes mandatory payments be funded at \$90 million per year for 10 years, FY 2021-2030.

#### INDIAN WATER RIGHTS SETTLEMENT COMPLETION FUND

(Dollars in thousands

Account	2022 Enacted	2023 Enacted	2024 Fixed Costs (+/-)	2024 Internal Transfers (+/-)	2024 Program Changes (+/-)	2024 Request	Change from 2023 Enacted (+/-)
Indian Water Rights Settlement Completion Fund	701,362	0				250,000	+250,000
FTE	0	0				0	0
Total Requirements	701,362	0				250,000	+250,000
Total FTE	0	0				0	0

#### **Indian Water Rights Settlement Completion Fund (FY 2024: \$250,000,000):**

#### Program Overview:

Division G of the Bipartisan Infrastructure Law (BIL) (Pub.L. 117-58) establishes the Indian Water Rights Settlement Completion Fund (Fund). Appropriations to the Fund are used for transfer to funds or accounts authorized to receive discretionary appropriations, or to satisfy other obligations identified by the Secretary of the Interior, under an Indian water settlement approved and authorized by an Act of Congress before the date of enactment of the Act, November 15, 2021. The BIL authorizes \$2.5 billion as a lump sum in mandatory funding to be deposited in the Fund to remain available until expended.

To support the funding stability for water settlements enacted after the BIL, the Administration is interested in working with Congress on an approach to provide a mandatory funding source for future settlements. The 2024 Budget proposes legislation to expand the Indian Water Rights Settlement Completion Fund to cover the costs of enacted and future water rights settlements and address the ongoing Operation, Maintenance, and Repair requirements associated with four enacted Indian Water Rights Settlements managed by the Bureau of Reclamation. The proposal would provide a total of \$2.8 billion; \$250 million annually over ten years for enacted and future water rights settlements, and \$34 million annually over ten years to be transferred to the Bureau of Reclamation for operations, maintenance, and rehabilitation requirements associated with the Ak Chin Indian Water Rights Settlement Project, the Animas-La Plata Project (Colorado Ute Settlement), the Columbia and Snake River Salmon Recovery Project (Nez Perce Settlement), and the Navajo-Gallup Water Supply Project.

#### INDIAN GUARANTEED LOAN PROGRAM ACCOUNT

Account	2022 Enacted	2023 Enacted	2024 Fixed Costs (+/-)	2024 Internal Transfers (+/-)	2024 Program Changes (+/-)	2024 Request	Change from 2023 Enacted (+/-)
Indian Guaranteed Loan Program Account	2,558	2,000			-2,000	0	-2,000
FTE	0	0				0	0
Total Requirements	2,558	2,000			-2,000	0	-2,000
Total FTE	0	0				0	0

<u>Account Description:</u> As required by the Federal Credit Reform Act of 1990, this account supports the subsidy costs associated with guaranteed and insured loans committed in 1992 and beyond (including modifications of loan guarantees that resulted from obligations or commitments in any year), as well as administrative expenses of this program including improvements to information technology systems.

#### REVOLVING FUND FOR LOANS LIQUIDATING ACCOUNT

Account Description: As required by the Federal Reform Act of 1990, this account records all cash flows to and from the Government resulting from direct loans obligated prior to 1992. This account is shown on a cash basis. All new activity in this program in 1992 and beyond (including modifications of direct loans that resulted from obligations or commitments in any year) is recorded in corresponding program and financing accounts.

The Federal Credit Reform Act of 1990 (2 U.S.C. 661) changed the Revolving Fund for loans to a Liquidating Account for loans made prior to FY 1992. The program collects repayments, interest, and fees from borrowers of pre-1992 direct loans. Receipts from loans made from 1935 to 1991 are deposited into the Revolving Fund and returned to the General Fund of the U.S. Treasury. The liquidating account does not make new loan disbursements.

#### INDIAN LOAN GUARANTY AND INSURANCE FUND LIQUIDATING ACCOUNT

Account Description: As required by the Federal Reform Act of 1990, this account records all cash flows to and from the Government resulting from direct loans obligated prior to 1992. This account is shown on a cash basis. All new activity in this program in 1992 and beyond (including modifications of direct loans that resulted from obligations or commitments in any year) is recorded in corresponding program and financing accounts.

#### INDIAN GUARANTEED LOAN FINANCING ACCOUNT

Account Description: As required by the Federal Credit Reform Act of 1990, this non-budgetary account records all cash flows to and from the Government resulting from loan guarantees and insured loans committed in 1992 and beyond (including modifications of loan guarantees and insured loans that resulted from commitments in any year). The amounts in this account are a means of financing and are not included in the budget totals.

#### INDIAN DIRECT LOAN FINANCING ACCOUNT

<u>Account Description:</u> As required by the Federal Credit Reform Act of 1990, this non-budgetary account records all cash flows to and from the Government resulting from direct loans committed in 1992 and beyond (including modifications of direct loans that resulted from obligations in any year). The amounts in this account are a means of financing and are not included in the budget totals.

## Bipartisan Infrastructure Law

## Bureau of Indian Affairs Bipartisan Infrastructure Funding

# Irrigation, Safety of Dams and Water Sanitation Construction, Climate Resilience and Relocation

### **FY 2024 Annual Spend Plan**

### Introduction

The Bipartisan Infrastructure Law provides the Bureau of Indian Affairs a total of \$466 million to be spent over a period of five years. In each of the BIL programs, especially Climate Resilience, Indian Affairs continues to build staff capacity for technical assistance and coordination to provide support over the duration of the program.

### **BIL Funding Plan**

Funding of \$466 million is provided as emergency appropriations and is available for obligation until expended. The following table details the proposed allocation of funding identified in "Division J" of P.L. 117-58 through FY 2024.

### Bureau of Indian Affairs Total Bipartisan Infrastructure Law Funding

Enacted Amounts Available (dollars in 000s)

Program	Activity	FY 2022	FY 2023	FY 2024
Operation of Indian Programs (OIP)*				
Trust Natural Resources/Tribal Climate	Adaptation Planning			
Resilience	Projects	17,114	17,114	17,114
Trust Natural Resources/Tribal Climate	Community Relocation			
Resilience		25,870	25,870	25,870
Office of the Inspector General	Directed Transfer			
	(specified in bill)	216	216	216
OIP, TOTAL		43,200	43,200	43,200
Construction*				
Infrastructure Investments/Irrigation &	Irrigation & Power	10,000	10,000	10,000
Power Systems	Systems- Improvement			
	Repair & Maintenance			
Infrastructure Investments/Dams &	Water Sanitation			
Water Projects		10,650	8,250	8,250
Infrastructure Investments/Dams &	Dam Safety			
Water Projects		27,600	30,000	30,000
BIL Construction Admin		1,500	1,500	1,500
Office of the Inspector General	Directed Transfer			
	(specified in bill)	250	250	250
Construction, TOTAL		50,000	50,000	50,000
Bureau of Indian Affairs, TOTAL		93,200	93,200	93,200

<sup>\*</sup>Up to 3% of funding can be used for administrative purposes.

### **BIL Program Implementation Status**

### **Operation of Indian Programs (OIP)**

The BIL provides \$43.2 million each year for fiscal years 2022 – 2026 for the Operation of Indian Programs (OIP) programs. This funding is available until expended. Over 5 years, the BIL will provide BIA \$216 million for Tribal climate resilience, adaptation, and community relocation planning, design, and implementation of projects which address the varying climate challenges facing Tribal communities across the country. Bill language requires that \$130 million is directed toward Community Relocation and \$86 million is directed toward Climate Resilience and Adaptation Projects.

### **Tribal Climate Resilience**

Tribal needs are diverse. Each Tribe has its own various climate resilience capacities, needs, and issues to address. The existing Tribal Climate Resilience Awards Program has been focused on training, capacity building, and planning since its inception in 2011. BIL funds will enable the Awards Program to take the next step to add funding for implementation. It also allows for capacity building through a coordinator position to complement the Relocation, Managed Retreat, and Protect-in-Place funding. Lastly, it allows for the implementation of three community-driven relocation demonstration projects and eight community-driven planning and preparation relocation projects.

### **Adaptation Planning Projects**

Adaptation projects assist Tribal governments with climate adaptation and preparedness through planning and project implementation. Projects and funding are not limited to coastal resilience and all Tribes are eligible regardless of location. Tribes also use the funding to prioritize climate resilience due to concerns about availability of subsistence resources, regenerative agricultural resources, ecological biodiversity resources, water, and other necessities. The program supports Tribal governments and trust land managers with training, data, tools, and access to technical experts in order to understand community vulnerabilities to landscape-and ecosystem level change and identify risk management strategies. The program will emphasize use of Indigenous Knowledge (IK) in program design and will continue to build upon learning and Tribal input to make process and implementation improvements.

### FY 2022 Accomplishments

- The program provided funding for Climate Adaptation at approximately \$17 million.
- The program added a new funding category into the FY 2022 BIA Tribal Climate Resilience Annual Awards solicitation: Category 10. Implementation of Climate Adaptation Strategies (maximum request: \$2,000,000).
- The program managed the annual awards solicitation and advertisement of Request for Proposals, published a Frequently Asked Questions (FAQ) document to the Tribal Climate Resilience (TCR) Webpage and held an informational webinar in summer 2022.
- Award notifications were completed in November 2022.
- Planning is underway to coordinate Climate Resilience and Adaption investments of the Inflation Reduction Act with the BIL and annual appropriations. Tribal Consultation on the implementation of the Inflation Reduction Act was held on December 12, 2022, and December 15, 2022.

### FY 2023 Planned Activities and Milestones

- The program anticipates funding for Climate Adaptation at approximately \$17 million.
- Initial funding availability will be announced in the spring of 2023 followed by an FAQs webinar, a grant-writing webinar, and extensive communication with partners to distribute the opportunity throughout multiple networks.
- Estimated award notifications are anticipated by the end of FY 2023. The final number of project awards will depend on the proposal requests received to aid Tribal efforts.

### FY 2024 Planned Activities and Milestones

- The program anticipates funding for Climate Adaptation at approximately \$17 million.
- Initial funding availability will be announced in the spring of 2024 followed by an FAQs webinar, a grant-writing webinar, and extensive communication with partners to distribute the opportunity throughout multiple networks.
- Estimated award notifications are anticipated by the end of FY 2024. Funded Pub.L. 93-638 ("638") contracts, compacts and 638 construction contracts are anticipated to be released in October of 2024. The final number of project awards will depend on the proposal requests received to aid Tribal efforts.

### **Community Relocation Projects**

The Community Relocation activity received \$25.87 million for fiscal years 2022 through 2026. Many Tribes across Alaska and some Tribes in parts of the Lower 48 are facing growing risks related to extreme weather, sea level rise, melting permafrost, erosion, flooding, wildfires, and more to the extent they are considering decisions surrounding full community relocation to a new site, managed retreat of at-risk infrastructure or culturally significant resources, or protect-in-place measures, all of which require significant resources and coordination across multiple governing entities. BIL funding provides the Bureau with the opportunity to assist the Tribes through expanding award opportunities, identifying pilot projects, and ongoing technical coordination.

### FY 2022 Accomplishments

- Expanded the FY 2022 BIA Tribal Climate Resilience Annual Awards program by adding two new funding categories related to community relocation. BIL funding of \$25.870 million is put toward the two new categories.
  - Category 11 Implementation of Community Relocation, Managed Retreat, or Protect-in-Place Actions (maximum request: \$3,000,000)
  - Category 12 Relocation, Managed Retreat, or Protect-in-Place (RMP) Coordinator (maximum request: \$150,000 per year for up to three years)
- The following awards were announced on November 30, 2022:
  - Relocation Award Demonstration Pilot project locations. Two locations selected in Alaska and one in the Lower 48.
    - Newtok Village (Alaska)
    - Native Village of Napakiak (Alaska)
    - Quinault Indian Nation (Washington)

- O Planning and Preparation Award Pilot project locations.
  - Native Village of Point Lay (Alaska)
  - Huslia Village (Alaska)
  - Native Village of Fort Yukon (Alaska)
  - Native Village of Nelson Lagoon (Alaska)
  - Havasupai Tribe (Arizona)
  - Yurok Tribe (California)
  - Chitimacha Tribe (Louisiana)
  - Passamaquoddy Indian Tribe (Maine)
- TCR established a scoping committee for Relocation Managed Retreat and Protect-in-Place Coordinator Cohort training. The first cohort kick off meeting was held on August 29, 2022, at the National Tribal and Indigenous Climate Conference. This 12-month cohort training will support coordinators in the necessary items needed to identify funding sources, apply for funding, coordinate federal efforts, and inform on relocation activities both federal and non-federal.

### FY 2023 Planned Activities and Milestones

- Funding for demonstration pilot relocation and planning and preparation projects as well as Community Driven Climate Relocation related efforts such as cohort training, and funding for Tribes to hire their own Relocation, Managed Retreat, and Protect-in-Place Coordinator for 2023 are anticipated at approximately \$24-\$25 million.
- Initial funding availability will be announced in the spring of 2023 followed by an FAQs webinar, a grant-writing webinar, and extensive communication with partners to distribute the opportunity throughout multiple networks. Estimated award notifications are anticipated by the end of FY 2023. The final number of project awards will depend on the proposal requests received to aid Tribal efforts.
- The program will collaborate with interagency working groups and coordination of funding sources.
- The program will work to ensure regional and geographic diversity of projects with the understanding that all Tribal communities are impacted by global climate change.
- The program will work with Tribes to process lessons learned and refine cost-estimation methodology on pilot projects. Additionally, planning is underway to coordinate Climate Resilience and Adaption investments of the Inflation Reduction Act with the BIL and annual appropriations. Tribal Consultation on the implementation of the Inflation Reduction Act was held on December 13, 2022, and December 15, 2022.
- The first in-person Cohort Training for Relocation Coordinators took place on 02/28/2023-3/2/2023 in Anchorage Alaska. This training curriculum was developed by the Institute for Tribal Environmental Professionals.

### FY 2024 Planned Activities and Milestones

• Funding for demonstration pilot relocation and planning and preparation projects as well as Community-Driven Climate Relocation related efforts such as cohort training, and funding for

- Tribes to hire their own Relocation, Managed retreat, and Protect-in-Place coordinator for 2024 are anticipated at approximately \$24-\$25 million.
- Initial funding availability will be announced in the spring of 2024 followed by an FAQs webinar, a grant-writing webinar, and extensive communication with partners to distribute the opportunity throughout multiple networks. Estimated award notifications are anticipated by the end of FY 2024. The final number of project awards will depend on the proposal requests received to aid Tribal efforts.
- The program will collaborate with interagency working groups and coordination of funding sources.
- The program will work with Tribes to process lessons learned and refine cost-estimation methodology on pilot projects.

### Construction

The BIL provides \$50.0 million each year for fiscal years 2022 – 2026 for BIA Construction programs. This funding is available until expended. Over 5 years, the BIL will provide \$250 million for construction, repair, improvement, and maintenance of irrigation and power systems, safety of dams, water sanitation, and other facilities. At least \$50 million must be used to address irrigation and power systems and \$200 million will be used to address safety of dams, water sanitation, and other facilities.

### **Infrastructure Investments**

This funding will expand work on Indian Affairs-owned and -operated irrigation and power facilities. Many of these facilities have antiquated infrastructure that needs major capital improvements. These funds may also address deficiencies identified in condition assessments and audit reports prepared by BIA and by the Office of the Inspector General (OIG) on Indian Affairs' irrigation projects. These funds further support the goals of the Justice40 initiative by supporting irrigation projects in historically underserved Tribal communities.

### Irrigation & Power Systems – Improvement, Repair & Maintenance

BIL funding of \$10.0 million will be allocated for Irrigation and Power program in 2024. These programs provide management, oversight, and engineering technical assistance to the irrigation and power projects under IA's jurisdiction. The program addresses deferred maintenance needs at 17 congressionally authorized irrigation projects located on Indian reservations across the Rocky Mountain, Northwest, Southwest, Navajo, and Western Regions. The BIA operates and maintains the San Carlos Irrigation and Power Project and the Colorado River Power Project in Arizona. The Confederated Salish and Kootenai Tribes of the Flathead Reservation operate Mission Valley Power in Northwest Montana under a P.L. 93-638 contract. BIL funding, which started in 2022, was the first-time appropriations have been made available for the three BIA owned power utilities which are operated and maintained through user fees. BIA plans to invest a portion of BIL funds in updating specific power utility components that reduce risk of component failure and improve reliability, consistent with information from the 2021 Condition Assessment Reports.

### FY 2022 Accomplishments

- Provided \$3 million in funding to the three power utilities for priorities identified in the 2021
  Condition Assessment Report. Construction has started on two of the power utilities projects
  Mission Valley Power (MT) Kerr Substation Upgrades and the Colorado River Agency (AZ) Headgate Rock Dam Power Plant Unit 3 Overhaul. The third project San Carlos Irrigation
  Project (AZ) Casa Grande Substation is in the design phase.
- Invested \$7 million in funding to numerous irrigation projects for design and construction
  activities identified in Condition Assessment Reports and Modernization Studies. Construction
  has started on the Fort Peck Irrigation Project (MT) Wiota and Frazer Pumping Stations
  Rehabilitation. Ongoing design activities continues for Colorado River Indian Irrigation Project
  (AZ) Radial Gate Rehabilitation and the Wapato Irrigation Project (WA) Wapato Main
  Diversion Structure.

### FY 2023 Accomplishments and Planned Activities

- Provide \$3 million in funding to the three power utilities for priorities identified in the 2021 Condition Assessment Report.
- Invest \$7 million in funding to numerous irrigation projects for design and construction activities identified in Condition Assessment Reports and Modernization Studies.

### FY 2024 Planned Activities and Milestones

- Provide \$3 million in funding to the three power utilities for priorities identified in the 2021 Condition Assessment Report.
- Invest \$7 million in funding to numerous irrigation projects for design and construction activities identified in Condition Assessment Reports and Modernization Studies.

### **Water Sanitation and Other Facilities**

This new program, first enacted for funding in the 2022 appropriations bill, supports improvement and repair projects that address public health and safety compliance issues at BIA-owned drinking water and sanitation systems. BIL funding of \$8.25 million in FY 2024 supplements the proposed annual appropriations funding. Water Sanitation funds are expected to be used to address EPA notice of violations, contamination issues, critical risks of system failure, water quality, supply, system deficiencies, systems near end of service life, review of historic evaluations to determine potential future preventative measures, system upgrades as needed, and removal of lead plumbing from Indian Affairs facilities. The activities planned for this program support the Justice40 initiative's goals to invest in disadvantaged communities.

### FY 2022 Accomplishments

- Announced, awarded, and initiated three projects, totaling \$10.65 million of BIL funding, to address water systems with compliance violations or critical risks of system failure:
  - o Hopi Arsenic Management Project 8-mile Keams Canyon transmission line and storage
  - o Columbia River In-Lieu Treaty Fishing Access sites water sanitation projects
  - o North Idaho Water System upgrades, including well construction
- Began assessments at IA-owned water systems to identify additional critical infrastructure needs using annual appropriations funds.

### FY 2023 Planned Activities and Milestones

The \$8.25 million will first be used, if needed, to finish the projects started in FY 2022. It is projected the projects started in FY 2022 will be fully funded with the FY 2022 funding. Any remaining FY 2023 funding will be allocated for projects beginning in FY 2024.

- If needed, complete projects identified in FY 2022:
  - Hopi Arsenic Management Project 8-mile Keams Canyon transmission line and storage
  - o Columbia River In-Lieu Treaty Fishing Access sites water sanitation projects
  - o North Idaho Water System upgrades, including well construction
- Prioritize initiation of new projects addressing the most critical infrastructure needs using completed assessments and data from BIA/BIE environmental programs.

### FY 2024 Planned Activities and Milestones

Remaining funding from FY 2023 and \$8.25 million from FY 2024, will support the following activities:

- Award and begin projects identified from FY 2023 assessments and projects identified by regions.
- Complete facility assessments to identify additional projects for FY 2025.

### **Dam Safety**

BIL funding of \$27.6 million was allocated to the BIA Safety of Dams (SOD) program in FY 2022 and \$30.0 million for projects in FY 2023 and FY 2024. The SOD program was established under the Indian Dams Safety Act of 1994, P.L. 103-302 (25 U.S.C. § 3801 et seq.). Its mission is to reduce the potential loss of human life and property damage caused by dam failure by making BIA dams as safe as practically possible. SOD is responsible for dams on Indian land. These dams form a significant part of the water-resources infrastructure on Indian reservations.

Dam safety activities include but are not limited to: (1) risk management and risk reduction; (2) emergency management, including Emergency Action Plans (EAPs) and Early Warning Systems (EWS); (3) inspections and evaluations; (4) maintenance and repairs; and (5) security.

Funding distribution is planned to follow current program practices. The BIA Safety of Dams Branch routinely performs inspections and analysis of all high-hazard potential program dams to understand the risk each structure presents to downstream residents. BIA uses the results of this work to prioritize distribution of design and construction funding to the highest risk dams. The prioritized list is updated as additional information, investigations and analyses are made available. Projects completed with this funding are intended to reduce risk below Department of Interior established guidelines.

### FY 2022 Accomplishments

BIL funding in FY 2022 advanced rehabilitation designs for select dams and allocated partial construction funds to one dam project. The SOD program revised its initial list of anticipated dam designs due to the timing of the receipt of BIL funding. Planned BIL projects were adjusted to reflect this.

\$27.6 million supports the following project:

• Oglala Dam – Pine Ridge, SD: Completed 30% design and is anticipated to go out for bid no later than April 2023 (\$25M)

### FY 2023 Planned Activities and Milestones

The BIA Safety of Dams Branch routinely performs inspections and analysis of all high-hazard program dams to understand the risk each structure presents to downstream residents. BIA will use the results of this work to prioritize distribution of the \$30 million for design and construction of the highest risk dams.

### FY 2024 Planned Activities and Milestones

The BIA Safety of Dams Branch routinely performs inspections and analysis of all high-hazard program dams to understand the risk each structure presents to downstream residents. BIA will use the results of this work to prioritize distribution of the \$30 million for design and construction of the highest risk dams.

Appendices

Program Descriptions Table

Functional	Title	within individual program elements. Descriptions do not include any funding that is being requested in FY 2024.)  Description
Area	OPERATION OF INDIAN PROGRAMS	
	TRIBAL GOVERNMENT	In 1975, the Congress enacted the Indian Self-Determination and Education Assistance Act (the Act), P.L. 93-638, as amended. The Act assured that Tribes had involvement in the direction of services provided by the Federal Government in an attempt to target the delivery of such services to the needs and desires of the local communities. The Tribal Government activity endorses and constantly encourages, to the greatest extent possible, the participation of American Indian and Alask Native tribal governments in the management and operation of programs and services formerly administered by the Federal Government.
A0T90	Aid to Tribal Government (TPA)	The Aid to Tribal Government subactivity provides assistance to federally recognized Tribes to achieve and maintain stable government program and operational services. The line provides baseline funding for Tribal government programs and operational services to help Tribes ensure adherence and compliance with their own governing documents. This line also provides funding for Federal staff support to Tribes at the agency level in the 12 BIA regions.
A0T91	Consolidated Tribal Gov't Program (TPA)	The program was initiated in 1982 to allow Tribes to combine various contracted programs with similar or compatible objectives into a single agreement, i.e., all education and training programs or all natural resources programs. The administrative and reporting requirements of the Tribe are greatly reduced by utilizing this simplified contracting procedure All funding moving in or out of this line is done at the direction of Tribes by Tribal transfer requests.
A0T92	Self-Governance Compacts (TPA)	Self-Governance Compacts implement the Tribal Self-Governance Act of 1994 (P.L.103-413), by providing resources to new and existing self-governance Tribes, enabling them to plan, conduct, consolidate, and administer programs, services, functions, and activities for Tribal citizens according to priorities established by their Tribal governments. Tribes have greater control and flexibility in the use of these funds, including reduced reporting requirements, the ability to reallocate funds during the year, and carry over unspent funds into the next fiscal year without Secretarial approval. All funding moving in or out of this line is done at the direction of Tribes by Tribal transfer requests.
A0T95	New Tribes (TPA)	This program provides initial funding to newly recognized tribes. This funding usually remains in the New Tribes category for three years. By the third year, new Tribal governments generally have built government systems and set funding priorities that address the needs of their communities and funds are then base transferred into the Aid to Tribal Government program for the tribe.
А0Т97	Small Tribes Supplement (TPA)	In 1993, the Small Tribes Initiative was created to support P.L. 93-638 by fostering a stable Tribal governments' ability to exercise their authority as sovereign nations. The purpose of the initiative was to provide small Tribes with a minimum TP/base funding by which they could run viable Tribal governments.
A0T96	Road Maintenance (TPA)	The Road Maintenance program provides the primary source of funds for maintenance of all IA-owned roads and bridges and administers Highway Trust Fund resources provided by the Federal Highways Administration Tribal Transportation Program through direct funding agreements with federally recognized Tribes to provide safe and adequate transportation are public road access to and within Indian reservations, Indian lands, and Alaska Native Village communities.
	Tribal Government Program Oversight	
A0T50	Central Oversight	The Tribal Government Central Program Oversight activity supports Headquarters staff and comprises less than one percen of the total Tribal Government activity funding. The Tribal Government Program Oversight staff serves as the tribal government experts for the Assistant Secretary-Indian Affairs and the Director, Bureau of Indian Affairs.
A0T60	Regional Oversight	The Regional Oversight funding provides for staff and costs associated with the Tribal Government Program Oversight activity services performed at the regional office level, including negotiating, monitoring, and providing technical assistance to self-determination contracts.
	HUMAN SERVICES	The objective of the Human Services activity is to improve the quality of life for individual Indians who live on or near Indian reservations and to protect children, the elderly, and disabled from abuse and neglect.
А0Н90	Social Services (TPA)	Social Services funding provides support to Bureau staff at the Regional Office and Agency levels and to contracted/compacted Tribal social workers. The Social Service staff processes applications for financial assistance and delivery of critical protective services to the elderly, children, and families. Tiwahe funding is also included within this line.
А0Н91	Welfare Assistance (TPA)	This program provides welfare assistance to American Indians and Alaska Natives who have no access to Temporary Assistance to Needy Families (TANF), who do not meet eligibility criteria for TANF, or have exceeded the lifetime limit for TANF services. The Welfare Assistance programs are designed to be secondary in nature. Welfare Assistance has traditionally played a large role in the ability of Tribes to take care of their citizens and supports Tribal self-determination at self-governance.
А0Н92	Indian Child Welfare Act (TPA)	This program prevents the separation of Indian families and also provides assistance for the reunification of families. Tribal ICWA directors have become central contact points for Tribas and Indian families in seeking assistance for temporary and permanent placement of Indian children. The work of ICWA staff has resulted in improved coordination and compliance with the Indian Child Welfare Act, thereby recognizing the Tribal authority over Indian children in need of permanent placement. Tiwahe funding is also included within this line.
А0Н93	Housing Program (TPA)	The Housing Program (HP) is designed to serve as a safety net program, targeting those neediest individual Indians residing within approved service areas who cannot meet income requirements set forth by Tribes administering Department of Housing and Urban Development (HUD) housing programs. This program improves the quality of life of Indians qualified to participate in the program by eliminating substandard housing and homelessness on or near federally recognized reservation communities.
А0Н94	Human Services Tribal Design (TPA)	This program supports American Indians and Alaska Natives by allowing flexibility to redesign their Social Service program delivery as authorized under the Snyder Act of 1924. Improvements realized by a number of Tribes include combining resources between similar program areas to achieve cost savings in administration, such as using the same staff to process applications for two to three programs. All funding moving in or out of this line is done at the direction of Tribes by
		Tribal transfer requests.
	Human Services Program Oversight	
А0Н50	Human Services Program Oversight  Central Oversight  Regional Oversight	This funding provides for staff and costs associated with the services listed above that are performed at the Headquarters level. Funds also support the annual operational and maintenance costs of the Financial Assistance and Social Services – Case Management System (FASS-CMS).  This funding provides for staff and costs associated with the technical assistance, training, and monitoring of human service

(This Functional		within individual program elements. Descriptions do not include any funding that is being requested in FY 2024.)
Area	Title	Description
	TRUST - NATURAL RESOURCES MANAGEMENT	The primary function of the Trust - Natural Resources Management program is to assist Tribes in the management, development, and protection of Indian Trust land and natural resource assets. The resource management activities undertaken provide many benefits to the landowner such as revenue, jobs, and the protection of cultural, spiritual, and traditional resources.
A0N9A	Natural Resources (TPA)	Natural Resources supports the strategy of improving management, protection, and development of Indian land and natural resource assets by allowing Tribes to manage their own natural resources and compliance with various regulations and requirements related to natural resource assets. It also provides land acquisition activities for conservation and outdoor recreation purposes.
A0N30	Irrigation Operations and Maintenance	The Irrigation Operations and Maintenance program primarily funds payments required by established legal directives to manage water resources on Indian lands. Funds are used to operate, maintain, and rehabilitate irrigation infrastructures in accordance with accepted industry standards and the for the purchase of power for SCIP.
A0N31	Rights Protection Implementation	The Rights Protection Implementation program supports the implementation of Federal court orders that resulted from decisions in complex, off-reservation treaty rights litigation. These cases were based on large land cession treaties in which the signatory tribes conveyed land to the United States and reserved the right to hunt, fish and gather within the territory ceded. These rights apply beyond particular reservation boundaries and are shared among multiple Tribes.
A0N32	Tribal Management/Development Program	Individual Tribes have jurisdiction over hunting and fishing activities on trust lands, and the Tribal  Management/Development Program (TMDP) supports Tribal self-determination by allowing tribes to determine how best to ensure the proper management of Tribal fish and game programs on Indian reservations.
A0N3A	Endangered Species	This program coordinates Indian Affairs and tribal responsibilities associated with compliance with the Endangered Species Act (ESA), P.L. 93-205, and the related protection and preservation of trust lands and resources. It supports the improvement of conditions for the environment, cultural resources, and endangered species on Indian lands by coordinating activities required to comply with the ESA.
A0N33	Tribal Climate Resilience	The Tribal Climate Resilience (TCR) program supports Tribal governments and trust land managers to understand potential vulnerabilities of communities to landscape level change, identify risk management strategies, and develop technical information and decision support tools to support planning and preparedness and enable Tribal communities and trust managers to implement strategies for resilient communities, to encourage cooperative solutions and implement relocation. The TCR program funds proposals for Tribal planning and preparedness, foundational information needs (vulnerability assessments and monitoring), training, pilot projects, cooperative management coordination, identification of science needs, and youth development. The TCR provides the tools for Tribes and managers to identify and address risks through adaptation management and relocation implementation.
A0N3B	Integrated Resource Information Program	This program provides Geographic Information Services (GIS) software, training, technical support including geospatial database management, and programming and project support. This work is required for land status title mapping and sound management of natural resources on over 10 million acres belonging to individual Indians and 50 million acres held in trust or restricted status for Indian Tribes.
	Agriculture & Range	
A0N9B	Agriculture Program (TPA)	Under the authority of the American Indian Agricultural Resource Management Act, P.L. 103-177, and the Indian Self Determination Act, P.L. 93-638, the Agriculture and Range program promotes conservation and beneficial use on trust land dedicated to agricultural and livestock production through both direct administration and support of Tribal agriculture programs under contract or compact.
A0N3C	Invasive Species	On-the-ground management and treatment of invasive species is the primary emphasis of this activity. The program uses several implementation strategies to accomplish its goals such as coordination with all land users and government entities through the development of integrated pest management strategies. The funding within this line is primarily for noxious weed eradication, but a small portion of funding is appropriated for wildlife and water invasives as well.
	Forestry	
A0N9C	Forestry Program (TPA)	Forestry (TPA) is for the cut and sale of timber. The Forestry Program undertakes forest land management activities on Indian forest land to develop, maintain, and enhance the forest resources in accordance with the principles of sustained yield and with the standards and objectives set forth in forest management plans.
A0N3E	Forestry Projects	Forestry projects focuses on the development of Forest Management Plans, reforestation, thinning and other management of forest lands for the protection and enhancement of Indian forestland and natural resource assets.
	Water Resources	forest failus for the protection and elimancement of indian forestiand and natural resource assets.
A0N9D	Water Resources Program (TPA)	The primary goal of this program is to assist the improvement of water resource management capabilities by providing the support to Tribes and regional offices for the administration and management of water programs.
A0N34	Water Mgmt., Planning & PreDevelopment	Water Management, Planning, and Pre-development program is used primarily by Tribes for priority projects that aid in the protection and management of their water resources. These projects typically include, but are not limited to, ground and surface water studies regarding quantity and quality of water, water needs assessments, stream gauging, and the preparation of comprehensive water management plans.
	Fish, Wildlife and Parks	
A0N9E	Wildlife & Parks Program (TPA)	This program supports the Wildlife and Parks program at the agency or Tribal level. Funding is provided to Tribes through local priority setting process determined by the Tribe and BIA to fund Tribal activities in the areas of fisheries, wildlife, outdoor recreation, and public use management, conservation enforcement, and related fields. Activities conducted are determined by Tribes, and cover a broad array of diverse fisheries, wildlife, conservation enforcement, public use, habitat management, and related programs. Tribes, through the local priority setting process, will determine any changes in annual finding and performance.
A0N3F	Fish, Wildlife & Parks Projects	This funding is provided to fish-producing Tribes in support of Fish Hatchery Operations and associated hatching, rearing, and stocking programs. Tribal fish hatchery facilities are provided with base funding for aquaculture and enable cost share/i kind cooperative work with neighboring Tribes, Federal agencies, and state fishery managers. Funding also supplements Fish Hatchery Maintenance. Maintenance is mandatory to extend the life of the hatcheries and rearing facilities so Tribes ca continue their fishery programs. Funding is provided to fish-producing Tribes based on an annual ranking of maintenance project proposals received. The ranking factors utilize procedures and criteria in the areas of health and safety, water quality compliance, economic benefits, rights protection, and resource enhancement.

Functional	table only outlines existing funds through 2023 v Title	within individual program elements. Descriptions do not include any funding that is being requested in FY 2024.)  Description
Area	Energy & Minerals	•
A0N9F	Energy & Minerals Program (TPA)	The Energy & Minerals Program promotes and provides technical assistance for the development of renewable energy, conventional energy, and mineral resources. In consultation with Tribes and Indian allottees, the Division of Energy and Mineral Development (DEMD) assists in the exploration and development of trust lands with active and potential energy and mineral resources.
A0N3G	Energy & Minerals Projects	This program provides energy related technical assistance and competitive project funding to Tribes. The program delivers projects to Tribes that incorporate solutions for their existing and anticipated energy, mineral and economic demands to contribute to a sustainable future.
A0N5B	Energy & Minerals Central Oversight	Energy & Minerals Central Oversight provides for staff to meet specific legislative requirements concerning trust responsibilities, such as those stated in the Linowes Commission and Indian Mineral Development Act (IMDA). This subactivity includes support for the Indian Energy Service Center staffed by BIA, the Office of Natural Resources Revenue (ONRR), the Bureau of Land Management (BLM), and the Bureau of Trust Funds Administration (BTFA). The Service Center facilitates energy development in Indian Country by expediting leasing, permitting, and reporting for conventional and renewable energy on Indian lands, and importantly, provide resources to ensure development occurs safely, protects the environment, and manages risks appropriately by providing funding and technical assistance to support assessment of the social and environmental impacts of energy development.
A0N6B	Energy & Minerals Regional Oversight	This funding supports technical and administrative assistance support to Tribes under the IMDA outreach and trust responsibility tracking services. Central office staff facilitates key energy and mineral resource development opportunities or Indian lands while assuring consistency with the execution of Federal trust responsibilities over such resources for Tribes and individual Indian allottees. Regional office staff provides realty and administrative functions for energy and mineral lease development. There exists a current backlog of permitting applications on several reservations due to the lack of BIA personnel.
	Resource Management Program Oversight	
A0N5A	Central Oversight	Natural Resources oversight allows for the proper management and administration of the Natural Resources program. The functions performed by central office staff include enhancing Tribal management of Indian natural resources through the use of Integrated Resource Management Plans, conducting annual program reviews, and ensuring compliance with various regulations and requirements related to the management of Indian natural resource trust assets.
A0N6A	Regional Oversight	Natural Resources oversight allows for the proper management and administration of the Natural Resources program. The functions performed by regional office staff include enhancing tribal management of Indian natural resources through the use of IRMPs, conducting annual program reviews, and ensuring compliance with various regulations and requirements related to the management of Indian natural resource trust assets.
	TRUCT DEAL ESTATE SERVICES	The Target Park Control of the Contr
	TRUST - REAL ESTATE SERVICES	The Trust Real Estate Services activity addresses its Indian fiduciary trust responsibilities through the strategy of improving Indian trust ownership and other information. This activity supports IA responsibilities in the areas of trust services, probate, and land titles and records. Trust management also incorporates programs that coordinate and support the Department's trust reform improvement efforts.
A0R9A	Trust Services (TPA)	This program supports the overall management responsibility for the operation of trust functions at the agency and Tribal levels with regard to real estate services, probate, environmental cultural resource compliance, the Alaska Native Claims Settlement Act (ANCSA) and Alaska National Interest Land Conservation Act (ANILCA) programs, Rights Protection, and implementing the Navajo-Hopi Settlement Act and the Klamath Basin Restoration Agreement. This subactivity also funds the lockbox coordinators who distribute trust funds to individual Indian beneficiaries.
A0R30	Navajo-Hopi Settlement Program	This program supports the Indian Affairs mission by improving the management of land and natural resource assets and providing for the protection and preservation of Indian trust lands and Indian trust resources of the Navajo Nation and the Hopi Tribe by implementing the provisions of the Navajo-Hopi Settlement Act of 1974, as amended (P.L. 93-531).
A0R9B	Probate (TPA)	Indian Affairs is responsible for the preparation and submission of the record of probate documentation to Federal administrative adjudicators for determination of the legal heirs or devisees, and for the subsequent distribution of the trust estate. The Probate program is working to improve the accuracy and efficiency of estate distributions by improving probate case preparation and distribution activities.
A0R6A	Land Title and Records Offices	This program improves ownership information and protects and preserves trust lands and trust resources through efficient and accurate processing of land titles. The Land Titles and Records Offices (LTRO) program will provide for the normal day-to-day operations and maintenance costs of the eight program offices. The timely processing of all trust land title conveyance and encumbrance transactions supports upholding the trust responsibility.
	Real Estate Services	
A0R9C	RES Program (TPA)	The TPA real estate program element improves ownership information and administering and managing all land held in trust for the benefit of individual Indians and Tribes. Activities include land ownership record-keeping, which is often complicated by highly fractionated ownership, both surface and subsurface. Staff provide real property management, counseling and land use planning services to individual Indian allottees, Tribes and Alaska Natives who own an interest in subsurface minerals estates held in trust by the United States.
A0R3A	RES Projects	The program supports the Indian Affairs' Real Estate Services program in the management of Tribal and individually owned trust and restricted surface lands (surface and subsurface) through the determination of the legal boundaries to ensure that property and resources are accounted for, managed and protected. This program improves ownership information by securing Bureau of Land Management (BLM) cadastral surveys of trust lands (both Tribal and allotted).
_	Land Records Improvement	
A0R5B	LRI - Central	This program supports the Department's trust reform efforts by improving trust asset management by providing partial funding for the Trust Asset and Accounting Management System (TAAMS). The TAAMS System provides mission critical land ownership information to process trust land resource management conveyances and encumbrances, and to allocate trust income to the owners of trust and restricted lands and resources throughout all of Indian Country.
A0R6B	LRI - Regional	The program enhances the Bureau's ability to protect and preserve trust land and resources and enables the landowners to maximize income by providing adequate services to Alaska Natives who are the beneficial recipients of the trust resources. The LRI program at the Alaska Region processes documents associated with the Alaska Native Allotment Act of 1906, which allows for eligible Alaska Natives to receive an allotment of land.

Functional	Title	within individual program elements. Descriptions do not include any funding that is being requested in FY 2024.)  Description
Area	Environmental Quality	Description
A0R9D	EQ Program (TPA)	This program provides direction, oversight, planning and policy guidance to ensure consistent regulatory compliance, thorough documentation of environmental conditions and impacts, and reliable protection of the environment and cultural resources in Indian country. The program also maintains the inventory and assesses the condition of Indian Affairs owned museum property; and administers permits under the Archaeological Resources Protection Act of 1979 (ARPA).
A0R3B	EQ Projects	This program has primary responsibility for achieving and maintaining Indian Affairs' federally mandated environmental compliance with all provisions of Federal environmental and cultural resources statutes, regulations and policies, as well as with applicable State, local, and Tribal requirements.
	Alaskan Native Programs	with applicable State, local, and Tribal requirements.
A0R90	Alaskan Native Programs (TPA)	This program upholds the directives prescribed in the Alaska National Interest Lands Conservation Act (ANILCA), which provides for the coordination and consultation with Alaska's Federal land managing agencies, the State of Alaska, Alaska Tribal governments, and the Federal Subsistence Program's Regional Advisory Councils, on the subsistence preference for rural Alaskans, including Alaska Natives living in rural areas, and the administration of programs affecting Native allotments under the 1906 Native Allotment Act.
	Rights Protection	
A0R91	Rights Protection (TPA)	Indian Affairs staff consults and cooperates with Tribes involved in negotiating or litigating their water rights; establishing or protecting Tribal treaty hunting, fishing and gathering rights; addressing issues concerning trespass on Tribal trust lands; protecting Tribal cultural resources; natural resource damage claims; and addressing other unresolved land management issues.
A0R31	Water Rights Negotiations/Litigation	The funds in this program are used by the United States and Tribes for activities associated with establishing or defending Indian water rights through negotiations and/or litigation. Program funding supports advancing on-going Indian water right litigation cases and the Federal and Tribal negotiations being conducted to secure adjudicated water rights in lieu of litigation.
A0R32	Litigation Support/Attorney Fees	This program supports Indian natural resource trust assets management. There are a variety of ecological threats to natural resources that are the subject of treaty reserved rights, both on and off reservation. Tribes utilize these funds to address those threats, including habitat loss and fragmentation, invasive species, and land use change.
A0R60	Other Indian Rights Protection	This program supports water rights negotiation/litigation staff at the regional level. Program staff provides consultation and technical support.
	Trust - Real Estate Services Oversight	
A0R5C	Central Oversight	This program provides assistance, advice, policy, oversight, monitoring and coordination for the protection, management, planning, conservation, development and utilization of trust and restricted Federal Indian-owned lands that include acquisitions, disposal, tenure, rights-of-way, permits, leasing and sales.
A0R6C	Regional Oversight	Within the twelve regional offices of IA, there are Real Estate Services programs that support the protection and maintenance of integrity for trust lands and trust resources through preservation. Regional offices provide policy direction, technical assistance, training, administrative review, and monitoring in the evaluation of the agency real property operations.
	PUBLIC SAFETY AND JUSTICE	The Public Safety and Justice budget activity is comprised of three subactivities: Law Enforcement, Tribal Courts, and Fire Protection.
	Law Enforcement	
A0J30	Criminal Investigations and Police Services	The CI&P line pays for Police Officers and Criminal Investigators and their necessary equipment. These officers are responsible for investigating crimes committed on, or involving Indian Country. This includes major Federal crimes as well as state crimes assimilated into Federal statutes, such as murder, manslaughter, child sexual abuse, kidnapping, rape, assault, arson, burglary, robbery, and the production, sale or distribution of illegal drugs. In addition to investigating crimes, OJS provides oversight and technical assistance to Tribal law enforcement programs. This line also supports the Drug Enforcement program. The BIA administers 191 total law enforcement programs which are either Tribally operated or provided as a direct service.
A0J31	Detention/Corrections	This line pays for detention staff and contract bed space. The program provides safe and secure detention centers in Indian Country compliant with nationally accepted standards.
A0J32	Inspections/Internal Affairs	The Professional Standards Division, which houses Inspections and Internal Affairs, provides guidance and direction to law enforcement and detention programs, conducts internal affairs investigations, inspections, and performs program evaluations in Indian Country. This oversight function emphasizes standardization and professionalism of Indian Affairs and Tribal law enforcement and corrections programs.
A0J33	Law Enforcement Special Initiatives	This program targets resources for specific initiatives including Missing and Murdered Indigenous Persons, victim and witness services, recidivism, and land mobile radio communication.
A0J34	Indian Police Academy	The Academy is located at the Department of Homeland Security Federal Law Enforcement Training Center at Artesia, New Mexico and provides basic police, criminal investigation, and detention training programs.
A0J35	Tribal Justice Support	In accordance with the Tribal Justice Support Act, court reviews are provided on a regional basis and based on the Trial Court Program Standards (TCPS). This court review process allows BIA to determine the specific needs of the individual Tribal court in regard to training and technical assistance, provide guidance and specific hands on training for the particular Tribal court, and identify any potential for funding Tribal court pilot programs.
A0J36	Law Enforcement Program Management	This program pays for administrative management needs of the Office of Justice Services. Law Enforcement Program Management consists of several different priority management areas, including the positions in the offices of the Program Director and Assistant Directors for Justice Services. A portion of the program management budget is used to temporarily fund lease costs for detention centers and police stations that are not funded elsewhere in the IA budget.

Functional	table only outlines existing funds through 20  Title	23 within individual program elements. Descriptions do not include any funding that is being requested in FY 2024.)  Description
Area		•
A0J38	Facilities Operations & Maintenance	Detention Facility Operations funds requested will be used to operate detention centers including janitorial services, utilities cost, refuse disposal, fire protection, maintenance of vehicles, communication cost, pest control, personnel services, equipment, material and supplies, travel, and training.
A0J90	Tribal Courts (TPA)	Tribal courts currently receive funds directly through this program under P.L. 93-638 contracts and self-governance compacts. Tribes utilize this funding for salaries and related administrative costs for judges, prosecutors, public defenders, court clerks, pre-trial and probation officers, juvenile officers, victim witness specialist, and other court support staff central to the operation of Tribal justice systems. Tribal court systems are evolving and need to grow to meet the increasing demands of Tribal communities. These judicial systems address everything from violent crimes and drug use, to domestic and family issues, to all types of civil claims. Tiwahe funding is also included within this line. In addition, funding is provided for operation and maintenance needs including preventive, routine, scheduled, and unscheduled maintenance for BIA-funded Tribal courts as well as janitorial services, utilities costs, refuse disposal, fire protection, pest control, equipment, materials and supplies, and products required to keep these services operational.
A0J91	Fire Protection (TPA)	Fire Protection supports Tribal fire protection programs, which support Tribal staff; train volunteer firefighters, repair existing firefighting equipment, and purchase additional equipment. Funds are also used to purchase smoke detectors, fire extinguishers, and emergency lights for Tribal buildings.
	COMMUNITY and ECONOMIC DEVELOPMENT	The Community and Economic Development activity supports the advancement of American Indian and Alaska Native communities by creating reservation jobs, bolstering reservation economies, and promoting economic growth throughout Indian Country.
A0C90	Job Placement and Training (TPA)	Job Placement and Training funds are used to advance economic growth in Tribal communities through the development of a skilled workforce and the strengthening of Tribal administrations through the P. L. 93-638 contracting process. This program is designed to meet the changing needs of the construction and service industries. It is a program that is especially valuable and necessary to those with little or no work history or erratic work history. The P.L. 102-477 program is also operated from within this budget line item. Tiwahe funding is also included within this line.
A0C91	Economic Development (TPA)	This program supports the Department's efforts of promoting economic growth throughout Indian Country. The funding provides education and training for Indian people, as well as opportunities for business and energy development at the local/agency level. It also includes the Indian Business Incubator Program and the Economic Development Grant Program.
	Community Development Oversight	
A0C50	Central Oversight	The Office of Indian Economic Development (OIED) provides management and oversight for all of the economic development, the Indian Guaranteed Loan Program, and Federal intergovernmental coordination in these areas highlighted in the previously mentioned subactivities. It is responsible for the day-to-day management of its wide range of projects, creation of new initiatives and monitoring methods, addressing economic development issues as they arise, conducting Internal Control Reviews, and other daily operational activities. It also includes funding for the Native Act and Native Language Revitalization.
	EXECUTIVE DIRECTION and ADMINISTRATIVE SERVICES	The Executive Direction and Administrative Services Activity consists of subactivities related to support of the Assistant Secretary's Office, including executive direction and management of IA finance, budget, acquisition, property, information resources, human resource services, facilities management and intra-governmental, direct rental and GSA payments. This activity provides the policy and line supervision for all IA actions as well as the administrative support for all IA programs.
A0A50	Assistant Secretary Support	Assistant Secretary Support funds the following offices/function: Offices of Congressional and Legislative Affairs, Public Affairs, Regulatory Affairs and Collaborative Action, Self-Governance, Indian Gaming, Federal Acknowledgement, the Deputy Assistant Secretary for Management, and Administration and Logistic Support. This activity also supports the Federal Indian Boarding School Initiative.
	Executive Direction	
A0A90	Executive Direction (TPA)	This program supports the core funding for the offices of the Superintendent at 85 agency locations as well as the Office of the Deputy Bureau Director for Field Operations. These line officers at the field sites provide planning, direction, and line management leadership for the development and implementation of policy initiatives and program accountability to meet the Departmental Goal Performance objectives. Agency Superintendents provide decision-making, direction, public relations, IA representation to other governmental agencies and private sector organizations, and overall management of assigned resources at the local level.
A0A51	Executive Direction (Central)	This line supports BIA senior leadership in Central Office, who provide organizational direction and coordination to ensure that all programs are effectively integrated in areas of policy formulation and review, Tribal consultation, public relations, representation of IA to other governmental agencies and private sector organizations, and the overall management of assigned resources. Executive Direction (Central) also provides funds for the Equal Employment Opportunity Office (EEO).
A0A60	Executive Direction (Regional)	The offices of the regional directors and immediate support staff are located throughout the nation at the BIA 12 regional offices. The regional directors are the line officers who provide high level support to Tribes in each of their respective servicing areas. They are key regional decision makers providing management, leadership, and accountability for regional staff and programs. They ensure assigned programs are developed to meet the goals and strategies of the Department and execute all authorities and responsibilities delegated by the Secretary through the Assistant Secretary - Indian Affairs.
	Administrative Services	
A0A91	Administrative Services (TPA)	This program supports the core funding for administrative services provided at field offices at the agency level, specifically procurement, property management, financial administration, and P.L. 93-638 contracts and grants administration support. The staff is essential to the overall operation in their respective servicing area in providing direct support to Tribes through direct program services or 638 contracts/grants.
A0A52	Administrative Services (Central)	This program provides administrative services responsible for improving internal controls and fiscal integrity in the areas of budget and performance management, accounting management, acquisition and procurement management, property management, safety management, data management and internal evaluation and assessment.

Functional Area	able only outlines existing funds through 2023 wi Title	thin individual program elements. Descriptions do not include any funding that is being requested in FY 2024.)  Description
A0A62	Administrative Services (Regional)	The Regional Offices provide administrative services by regulating and accounting for resources used to achieve the Bureau's mission and uphold mandates as required by Federal statues such as the Performance and Results Act, and the Indian Self-Determination Act, as amended. Each activity is a direct operating service in support of Federal trust program activities and serves as a backup to field locations by supplementing services to those locations. Staff also provides technica advice and assistance to Tribes within their servicing areas, particularly related to P.L. 93-638 contract and grant programs.
	Safety and Risk Management	
A0A54	Central Safety & Risk Management	The Central Division reviews architectural and engineering drawings, specifications, shop submittals, and all other documents for construction and major rehabilitation or repair of facilities and existing facilities for compliance with applicable codes and standards. In addition, the Central Division conducts final inspections for new construction, major renovation projects for issuance of a Certificate of Occupancy as well as performs inspections and evaluations of facilities to determine safety and health deficiencies or hazardous conditions.
A0A61	Regional Safety Management	The Regional Safety and Health program administers safety programs that are required by law and provides technical assistance for Federal employees at the regional level. The Regional Program ensures that IA employees comply with applicable safety procedures, health laws and regulations to provide a safe and healthful working environment.
	Information Resources Technology	
A0A5A	Information Resources Technology	Information Resources Technology (IRT) funds the Assistant Director for Information Resources-Indian Affairs (ADIR-IA) and is responsible for providing information technology (IT) tools and services to IA, supporting IA employees, and key systems and applications that are vital to the execution of the missions of the Office of the Assistant Secretary – Indian Affairs (AS-IA), the Bureau of Indian Affairs (BIA) and the Bureau of Indian Education (BIE).
	Human Capital Management	
A0A53	Human Resources	Office of Human Capital Management provides all recruitment, on-boarding, personnel staffing, position classification, employee benefit administration and has in-sourced retirement services, personnel action processing, records management, managing and maintaining the personal identity verification (PIV) card credentialing program, labor relations administration, labor contract negotiations, and employee relations including representation before third parties for all of IA. The OHCM develops, interprets, and issues HR and employee development policy.
A0A30	Labor-Related Payments	The Labor-Related Payments and Training program consists of the following three components: Workers' Compensation Payments, Unemployment Compensation, and Employee Displacement Costs.
	Facilities Management	
A0A31	Regional Facilities Management	This program ensures that all employees have safe and healthy work environments through the efficient use of resources for new construction, renovation, and maintenance of non-education IA funded facilities (i.e., supervision and inspection of major repair and improvement projects, inspection and evaluation of specialty systems, such as boilers, water and waste disposal water treatment, and control systems for heating and cooling, telecommunications and alarms, diagnosis of problems in electrical and mechanical systems, identification and development of need specifications and cost estimates for project repairs).
A0A32	Operations and Maintenance	Funds support the daily operation and maintenance of IA general administration buildings.
A0A33	Intra-Governmental Payments	Requested funds will cover intra-governmental payments for services provided or administered by the Department of the Interior, the National Business Center (NBC), the United States Postal Service (USPS), and the General Services Administration (GSA).
A0A34	Rentals [GSA/Direct]	This program provides the core funding for IA office and special purpose space, which includes leases with the General Services Administration (GSA) and direct leases primarily with Tribes. It directly supports all IA goals and objectives through provision of office space for trust reform, Indian education, the Indian school construction program, information technology, the wildland fire program, general program support, and administration programs.
	CONTRACT SURPORT COST ACCOUNTS	
A3T93	CONTRACT SUPPORT COST ACCOUNTS Contract Support (TPA)	Contract Support funds (CSF) are used by Tribal contractors to pay a wide range of administrative and management costs including, but not limited to, finance, personnel, maintenance, insurance, utilities, audits, communications, and vehicle costs.
A3T94	Indian Self-Determination Fund	The Indian Self-Determination Fund was established in FY 1995 to aid Tribes and Tribal organizations in covering the costs associated with executing or administering a new or expanded P.L. 93-638 contract agreement or self-governance compact.
	Payments for Tribal Leases	
A3L30	Payments for Tribal Leases	The Payments for Tribal Leases activity funds facility lease agreements under section $105(l)$ of the Indian Self-Determinatio and Education Assistance Act (ISDEAA). ISDEAA requires the Bureau of Indian Affairs and the Bureau of Indian Education to enter into a section $105(l)$ lease upon the request of a Tribe or Tribal organization for a facility used by the Tribe or Tribal organization in support of its tribally operated ISDEAA contract or compact, or Tribally Controlled Schools Act grant.
	BIRLLY LAND CONCOVER TO STORY	
1 =00=	INDIAN LAND CONSOLIDATION	The Late of the December of the Late of th
A5905	Indian Land Consolidation Program	The Indian Land Consolidation Program reduces land fractionation and achieves Tribal majority ownership in lands. It also supports Tribal sovereignty by enabling Tribes to make decisions about land management, use, and protection that facilitate climate resilience. The program also supports Tribal climate mitigation and adaptation efforts through land consolidation.
	CONSTRUCTION	
	CONSTRUCTION  BUILDING SAFETY AND HISTIGE	The Dublic Cofety & Justice (DC & D. constant)
	PUBLIC SAFETY AND JUSTICE CONSTRUCTION	The Public Safety & Justice (PS&J) construction program funds facility replacement, improvement, and repair and related projects at BIA funded Law Enforcement and Detention/Corrections facilities across Indian Country. Construction projects are accomplished by BIA through commercial entities or by the Tribe(s) that utilize the facility under contract or compact as authorized by P.L. 93-638, as amended. Completion of projects facilitates compliance with the requirements of the Americans with Disabilities Act (ADA), Environmental Protection Agency (EPA), and other safety code requirements. The PS&J activity also funds the program that maintains fire safety systems in schools, dormitories, and other facilities.

(This Functional	table only outlines existing funds through 2023	Description of BIA Programs within individual program elements. Descriptions do not include any funding that is being requested in FY 2024.)
Area	Title	Description
A1119	Facilities Replacement/New Construction	The Public Safety and Justice Facilities Replacement/New Construction program allows for the new construction of detention or law enforcement facilities or the replacement of facilities that are in poor condition.
A1120	Employee Housing	The PS&J Employee Housing program provides living quarters for BIA funded law enforcement and detention/corrections programs. Housing is constructed using a pre-approved standard design that meets IA-adopted building codes and standards, including health and safety standards. The availability of employee housing is a significant recruitment and retention incentive for these programs that are often remotely located in areas with scarce or no commercial housing stock.
A1117	Facilities Improvement and Repair	The PS&J Facilities Improvement & Repair program manages projects to correct critical health and safety deficiencies at detention and law enforcement facilities in the BIA inventory either through repair, renovation, or rehabilitation.
A1118	Fire Safety Coordination	The Fire Safety Coordination program provides basic support activities and technical assistance for IA's structural fire protection program covering schools, detention centers, and all other IA funded facilities.
A1118	Fire Protection	The Structural Fire Protection Program (SFPP) focuses on fire safety needs with an emphasis on educational facilities. The SFPP ensures fire suppression responses by IA, Tribal, other Federal, and county fire departments. The SFPP provides structural fire protection systems for IA-funded facilities. This includes upgrading or replacing non-working or outdated fire alarm and automatic sprinkler systems. The SFPP also provides support to locations with fire trucks, structural fire training, and equipment replacement.
	RESOURCES MANAGEMENT	The Resources Management Construction activity contributes to the management of land and natural resource assets in
	CONSTRUCTION	Indian Country through the delivery of water consistent with applicable Federal, Tribal, and State laws. The activity includes two primary programs that address deferred maintenance needs at Indian irrigation projects and dams. The objective of the Dam Safety program is to ensure that dams under the jurisdiction of Indian Affairs do not present unacceptable risks to public safety and property. The primary emphasis is on emergency management to protect downstream residents from undue risks associated with the dams.
	Irrigation Project Construction:	
A1121	Navajo Indian Irrigation Project	This program funds construction and deferred maintenance rehabilitation of the Navajo Indian Irrigation Project (NIIP).  Work is accomplished by IA staff and through a reimbursable agreement with the Bureau of Reclamation or a P.L. 93-638 contract with the Navajo Nation. The legislation authorized the Secretary of the Interior to construct, operate, and maintain the NIIP for the principal purpose of furnishing irrigation water.
A1128	Irrigation Projects-Rehabilitation	This program provides management, oversight, and engineering technical assistance to the irrigation projects under IA's jurisdiction. The program addresses deferred maintenance needs at congressionally authorized irrigation projects. These projects are located on Indian reservations across the Rocky Mountain, Northwest, Southwest, Navajo and Western Regions. The IA also has irrigation systems in its inventory which are non-revenue-generating that are mainly used for subsistence gardening. Many of these irrigation facilities have antiquated infrastructure and the program started modernization studies at the Indian irrigation projects to determine the need for capital improvements. The current water users on IA projects include the Tribes, individual Indian landowners, non-Indian landowners, and Indian and non-Indian lessees of Indian lands.
A1122	Engineering and Supervision	This program provides technical support and assistance to the Indian Affairs irrigation and power projects. The support and assistance includes asset management, budgeting, training and technical assistance, billing and collection activities, program reviews, computerized maintenance management implementation, and various other technical support, which includes developing and writing Operation and Maintenance Guidelines for each of the Indian Affairs irrigation projects.
A1123	Survey and Design	This program provides the planning and technical support activities for the Irrigation Resources Management Construction and develops information required for rehabilitation and maintenance efforts for the irrigation projects owned, operated and maintained by IA.
A1126	Federal Power Compliance [FERC]	This program provides funding, technical assistance and information development to Indian tribes affected by Federally- licensed hydropower projects or engaged in hydropower development on Indian lands and ensures data acquisition and development in support of the Secretary's substantial evidence requirements under the Federal Power Act (FPA) (16 U.S.C. 739a-825r).
	Dam Projects:	
A1124	Safety of Dams	The Indian Dams Safety Act of 1994 established that BIA is responsible for all dams on Indian lands. The Safety of Dams (SOD) program focuses resources on high- or significant-hazard potential dams on Indian reservations which Indian Affairs performs maintenance, enhances security, and rehabilitates dams in poor condition. The BIA is developing emergency action plans and early warning systems on all of its high and significant hazard dams.
A1125	Dam Maintenance	These funds are used to perform the annual maintenance necessary to keep dams from deteriorating into an unsafe condition. Funds are distributed for routine maintenance and emergency repairs of high and significant hazard potential dams on Indian lands. In addition, annual maintenance is performed on early warning systems.
	OTHER PROGRAM CONSTRUCTION	The Other Program Construction activity provides funding for the rehabilitation and repair needs of structures in the Indian Affairs (IA) inventory that serve Regional and Agency offices across the Nation.
A1152	Telecommunications Improvement & Repair	Telecommunications Improvement and Repair program provides technical assistance, guidance, and administration on matters concerning Indian Affairs (IA) telecommunication systems and facilities.
A1153	Facilities/Quarters Improvement and Repair	The Facilities/Quarters Improvement and Repair program addresses deferred maintenance issues at existing regional and agency administrative facilities.
A1155	Construction Program Management	Construction Program Management provides strategic, tactical, and liaison support for the facilities programs operated by IA including maintenance of the IA Facilities Management System. The subactivity also provides operations funding in accordance with the Fort Peck Reservation Rural Water System Act of 2000. The program also supports improvement and repair projects that address public health and safety compliance issues at BIA-owned drinking water and sanitation systems.

	is table only outlines existing funds through 2023 within individual program elements. Descriptions do not include any funding that is being requested in FY 2024.)		
Functional Area	Title	Description	
	INDIAN LAND AND WATER CLAIM SETTLMENTS	This activity provides funding to satisfy authorized discretionary appropriations amounts in enacted Indian land and water claims settlements.	
	Land Settlements:		
A2219	White Earth Land Settlement Act (Adm.)	In accordance with P.L. 99-264, the White Earth Land Settlement Act, these funds are used to investigate and verify questionable transfers of land by which individual Indian allottees or their heirs were divested of ownership. A major portion of work is contracted under the authority of P.L. 93-638, as amended, to the White Earth Reservation Business Committee.	
	Miscellaneous Payments to Indians:		
A2252	Truckee River Operating Agreement	The Truckee River Operating Agreement (TROA) was authorized and required by Section 205 of P.L. 101-618, 104 Stat. 3289, 3304-3308 (1990). TROA requires the United States to pay 40 percent of the TROA Administrator's costs.	
	INDIAN GUARANTEED LOAN PROGRAM	The Indian Guaranteed Loan Program (IGLP) fuels Tribal community development by promoting the creation or expansion of Indian businesses that provide goods and services to Tribal communities and by advancing infrastructure development in Indian Country. A direct result of the program's activity is the creation and retention of jobs with wages that can support decent living conditions and economic expansion in the communities the program serves.	
A4453	Subsidies	The Indian Financing Act of 1974 (P.L. 93-262), as amended, established IGLP to aid Indian businesses obtain loans from private lenders. Subsidies are provided in the form of loan guarantees and insurance which reduce the risk to lenders. By helping Indian-owned businesses obtain required capital for operations, the program advances economic development on federally recognized Tribal reservations and within Tribal service areas established by the Bureau of Indian Affairs.	
A4451	Program Management	The IGLP, in accordance with the Federal Credit Reform Act of 1990 (2 USC 661), administers the credit portfolio, including loans and guarantees made prior to FY 1992 under the Indian Loan Guaranty and Insurance Fund. Funds are used for program management including outreach. The funds are also used for development and maintenance of the Loan Management System.	

# Tribal Priority Allocations by Location

			T			1	1	T	
ACTIVITY SubActivity	GREAT PLAINS REGION TOTAL	RD - GREAT PLAINS REGION	DD, INDIAN SVC - GREAT PLAINS REGION	DD, TRUST SVC - GREAT PLAINS REGION	Flandreau Santee Sioux Tribe	CHEYENNE RIVER AGENCY	Cheyenne River Sioux Tribe	FORT BERTHOLD AGENCY	Three Affiliated Tribes of Fort Berthold
TRIBAL GOVERNMENT	TOTAL	REGION	IKEGIOIV	ILEGIOIV	TTIBC	AGENCI	misc	AGENCI	Bertiloid
Aid to Tribal Government (TPA)	1,390						3		35
Consolidated Tribal Gov't Program (TPA)	14,305				352		2,680		2,764
Road Maintenance (TPA)	5				332		2,000		2,704
Hoda Wallerlance (1171)									
HUMAN SERVICES									
Social Services (TPA)	7,856		465		3	532	73		135
Indian Child Welfare Act (TPA)	1,750						18		13
Housing Program (TPA)	336								0
Human Services Tribal Design (TPA)	0								
-									
TRUST-NATURAL RESOURCES MANAGEMENT									
Natural Resources (TPA)	242			10					
Agriculture Program (TPA)	3,343			0		726		269	
Forestry Program (TPA)	152								
Water Resources Program (TPA)	571								2
Wildlife & Parks Program (TPA)	911						5		2
Energy & Minerals Program (TPA)	38							38	
TRUST-REAL ESTATE SERVICES									
Trust Services (TPA)	1,177	2		127		212		92	
Probate (TPA)	2,791			412		188		239	
RES Program (TPA)	7,671			444		535		1,352	
EQ Program (TPA)	114			114					
Rights Protection (TPA)	3								
PUBLIC SAFETY AND JUSTICE	6.004		200		0		40		
Tribal Courts (TPA)	6,981		208		0		18		20
Fire Protection (TPA)	126								39
COMMUNITY & ECONOMIC DEVELOPMENT									
Job Placement & Training (TPA)	1,608								
Economic Development (TPA)	569								
2001001110 Development (1171)									
EXECUTIVE DIRECTION AND ADMIN SERVICES									
Executive Direction (TPA)	3,718	21				222		152	
Administrative Services (TPA)	2,206	38				158		155	
` '									
TOTAL, TPA BASE FUNDING	57,861	60	673	1,108	355	2,573	2,798	2,296	2,994

		T	T	T	T	T	T	1	1
				Oglala Sioux					
ACTIVITY	FORT TOTTEN	Snirit Lake	PINE RIDGE	Tribe of Pine	ROSEBUD	Rosebud	YANKTON	Vankton Siguy	Ponca Tribe of
SubActivity	AGENCY	Tribe	AGENCY	Ridge	AGENCY	Sioux Tribe	AGENCY	Tribe	Nebraska
TRIBAL GOVERNMENT	7.02.101		7.02.10.	age	7.02.10.	Sicux IIIsc	,,,,,,,,,,,,,,,,,,,,,,,,,,,,,,,,,,,,,,,		TTC 2. us.tu
Aid to Tribal Government (TPA)		42		452				50	
Consolidated Tribal Gov't Program (TPA)						1,797		30	1,131
Road Maintenance (TPA)		0				0			2,202
Troub Manite Manie (1171)									
HUMAN SERVICES									
Social Services (TPA)	318	1,544	618	410	167	466	377	142	21
Indian Child Welfare Act (TPA)		678		166		116	-	80	12
Housing Program (TPA)		295		39		0			
Human Services Tribal Design (TPA)				3.0					
TRUST-NATURAL RESOURCES MANAGEMENT									
Natural Resources (TPA)		4		137				0	
Agriculture Program (TPA)	108		529	13	498		59	2	
Forestry Program (TPA)			18		0				
Water Resources Program (TPA)				109					
Wildlife & Parks Program (TPA)		65		250				59	
Energy & Minerals Program (TPA)									
TRUST-REAL ESTATE SERVICES									
Trust Services (TPA)			116		0				
Probate (TPA)	84		326		263		143		
RES Program (TPA)	395		793		890		144	2	
EQ Program (TPA)	333		755		850		144	2	
Rights Protection (TPA)									
riights Frotection (17 A)									
PUBLIC SAFETY AND JUSTICE									
Tribal Courts (TPA)		312		1,878		1,426		145	79
Fire Protection (TPA)		51						4	
,									
COMMUNITY & ECONOMIC DEVELOPMENT									
Job Placement & Training (TPA)		5		386		197		112	
Economic Development (TPA)				221				3	195
EXECUTIVE DIRECTION AND ADMIN SERVICES									
	245		370		1,027		388		
Executive Direction (TPA)	59		294		1,027		388 111		
Administrative Services (TPA)	59		294		U		111		
TOTAL, TPA BASE FUNDING	1,210	2,996	3,065	4,063	2,845	4,002	1,223	597	1,438

TOTAL, TPA BASE FUNDING	113	1,279	1,155	1,907	5,512	2,686	1,482	173	1,747
Administrative Services (TPA)		166		209		228			329
Executive Direction (TPA)	20	200		200		198			321
EXECUTIVE DIRECTION AND ADMIN SERVICES	22	200		200		400			22.
Economic Development (TPA)					1				
Job Placement & Training (TPA)					184	441	32	80	
COMMUNITY & ECONOMIC DEVELOPMENT									
· ·									
Fire Protection (TPA)					1		31		
Tribal Courts (TPA)			8		1,189	102	602		
PUBLIC SAFETY AND JUSTICE									
Mgnts Frotection (TFA)									
Rights Protection (TPA)									
EQ Program (TPA)	92	478		700	3	339	84		459
Probate (TPA)  RES Program (TPA)	92	478		700	3	539	84		459
Trust Services (TPA)		130		237		340	5		251
TRUST-REAL ESTATE SERVICES		129		137		105	5		127
TRUCT REAL ESTATE SERVICES									
Energy & Minerals Program (TPA)									
Wildlife & Parks Program (TPA)			1		276		5	53	
Water Resources Program (TPA)					458				
Forestry Program (TPA)							67		67
Agriculture Program (TPA)			139		312	66			194
Natural Resources (TPA)			1						
TRUST-NATURAL RESOURCES MANAGEMENT									
Human Services Tribal Design (TPA)					Ĭ		1	ı .	
Housing Program (TPA)			0,		0		123	0	
Indian Child Welfare Act (TPA)		170	87	334	36	307	129		
Social Services (TPA)		176	203	354	55	367	527		
HUMAN SERVICES									
Road Maintenance (TPA)									
Consolidated Tribal Gov't Program (TPA)			689		2,824				
Aid to Tribal Government (TPA)			27	70	174	299		41	
TRIBAL GOVERNMENT									
SubActivity	OFFICE	AGENCY	Reservation	AGENCY	Sioux Tribe	AGENCY	Indians	Area	AGENCY
ACTIVITY	PONCA FIELD	SISSETON	Lake Traverse	ROCK	Standing Rock	MOUNTAIN	Chippewa	Indian Service	
	FIELD REP,		- /	STANDING		TURTLE	Band of	Trenton	
			Wahpeton				Mountain		
			Sisseton-				Turtle		

Γ	1	1	1	Т	1	1	T
ACTIVITY	Omaha Tribe	Santee Sioux	Winnebago	CROW CREEK	Crow Creek	LOWER BRULE	Lower Brule
SubActivity	of Nebraska	Nation	Tribe	AGENCY	Sioux Tribe	AGENCY	Sioux Tribe
TRIBAL GOVERNMENT							
Aid to Tribal Government (TPA)		195					2
Consolidated Tribal Gov't Program (TPA)	1,165		904				
Road Maintenance (TPA)	1						
HUMAN SERVICES							
Social Services (TPA)	6	109	75	380			332
Indian Child Welfare Act (TPA)	77	143	64		80		53
Housing Program (TPA)							
Human Services Tribal Design (TPA)							
TRUST-NATURAL RESOURCES MANAGEMENT							
Natural Resources (TPA)		6			84		
Agriculture Program (TPA)		19		214		196	
Forestry Program (TPA)							
Water Resources Program (TPA)							1
Wildlife & Parks Program (TPA)		53					142
Energy & Minerals Program (TPA)							
TRUST-REAL ESTATE SERVICES							
Trust Services (TPA)		1				124	0
Probate (TPA)				110		66	
RES Program (TPA)		35		400		325	
EQ Program (TPA)							
Rights Protection (TPA)		3					
PUBLIC SAFETY AND JUSTICE							
Tribal Courts (TPA)		358			217		439
Fire Protection (TPA)		1					
COMMUNITY & ECONOMIC DEVELOPMENT							
Job Placement & Training (TPA)		79		1	50		40
Economic Development (TPA)		148					1
EXECUTIVE DIRECTION AND ADMIN SERVICES							
Executive Direction (TPA)				186		169	
Administrative Services (TPA)				310		148	
TOTAL, TPA BASE FUNDING	1,248	1,151	1,042	1,601	430	1,028	1,010

	SOUTHERN	RD -	DD, TRUST					Prairie Band	Sac & Fox
	PLAINS	SOUTHERN	SVC -	Alabama-		Iowa Tribe of	Kickapoo	of	Tribe of
ACTIVITY	REGION	PLAINS	SOUTHERN	Coushatta	HORTON	Kansas and	Tribe of	Potawatomi	Missouri in
SubActivity	TOTAL	REGION	PLAINS	Tribe of Texas	AGENCY	Nebraska	Kansas	of Kansas	Kansas &
TRIBAL GOVERNMENT									
Aid to Tribal Government (TPA)	1,302	161			142				5
Consolidated Tribal Gov't Program (TPA)	2,551			844		198	483	578	162
Road Maintenance (TPA)	4					2	1	1	
HUMAN SERVICES									
Social Services (TPA)	2,421	312		7		7	18	21	2
Indian Child Welfare Act (TPA)	979			40		31	57	61	26
Housing Program (TPA)	0								
Human Services Tribal Design (TPA)	2								
TRUST-NATURAL RESOURCES MANAGEMENT									
Natural Resources (TPA)	0								
Agriculture Program (TPA)	1,619	107			102				
Forestry Program (TPA)	0								
Water Resources Program (TPA)	0								
Wildlife & Parks Program (TPA)	0								
Energy & Minerals Program (TPA)	81	81							
TRUST-REAL ESTATE SERVICES									
Trust Services (TPA)	595	197	3						
Probate (TPA)	855	240			76				
RES Program (TPA)	3,327	559			321				
EQ Program (TPA)	62	62							
Rights Protection (TPA)	0								
PUBLIC SAFETY AND JUSTICE									
Tribal Courts (TPA)	996	692				8	22	16	
Fire Protection (TPA)	3								
COMMUNITY & ECONOMIC DEVELOPMENT									
Job Placement & Training (TPA)	745								
Economic Development (TPA)	16								
EXECUTIVE DIRECTION AND ADMIN SERVICES									
Executive Direction (TPA)	846	307			112				
Administrative Services (TPA)	616	52			76				
TOTAL, TPA BASE FUNDING	17,019	2,772	3	891	829	246	580	677	194

		Cheyenne and		Wichita and					
		Arapaho		Affiliated		Comanche		Kiowa Indian	
ACTIVITY	сомсно	Tribes of	ANADARKO	Tribes of	Caddo Nation	Nation,	Apache Tribe	Tribe of	PAWNEE
SubActivity	AGENCY	Oklahoma	AGENCY	Oklahoma	of Oklahoma	Oklahoma	of Oklahoma	Oklahoma	AGENCY
TRIBAL GOVERNMENT									
Aid to Tribal Government (TPA)		69	94	0	94	32			
Consolidated Tribal Gov't Program (TPA)									
Road Maintenance (TPA)									
,									
HUMAN SERVICES									
Social Services (TPA)		674	268	1	22	179	29	354	271
Indian Child Welfare Act (TPA)		150		1	58	98	54	136	
Housing Program (TPA)									
Human Services Tribal Design (TPA)				2					
TRUST-NATURAL RESOURCES MANAGEMENT									
Natural Resources (TPA)									
Agriculture Program (TPA)	297		939						114
Forestry Program (TPA)									
Water Resources Program (TPA)									
Wildlife & Parks Program (TPA)									
Energy & Minerals Program (TPA)									
TRUST-REAL ESTATE SERVICES									
Trust Services (TPA)	128		143						125
Probate (TPA)	83		245						142
RES Program (TPA)	617		1,133						527
EQ Program (TPA)									
Rights Protection (TPA)									
PUBLIC SAFETY AND JUSTICE									
		164				4			
Tribal Courts (TPA)		104				4			
Fire Protection (TPA)									
COMMUNITY & ECONOMIC DEVELOPMENT									
Job Placement & Training (TPA)		178	138	0	26	141	47	182	
Economic Development (TPA)		2.0	200					102	
EXECUTIVE DIRECTION AND ADMIN SERVICES									
Executive Direction (TPA)	88		172						167
Administrative Services (TPA)	126		199						163
TOTAL, TPA BASE FUNDING	1,338	1,235	3,331	4	199	455	129	672	1,508

	Otoe-	1	1	1	1	1
	Missouria	Pawnee	Tonkawa			Kickapoo
ACTIVITY	Tribe of	Nation of	Tribe of	SHAWNEE	Iowa Tribe of	Traditional
SubActivity	Oklahoma	Oklahoma	Oklahoma	AGENCY	Oklahoma	Tribe of Texas
TRIBAL GOVERNMENT	Oklanoma	Oklanoma	Oklanoma	AGENCI	Okianoma	Tribe or rexas
Aid to Tribal Government (TPA)	100	142			90	372
Consolidated Tribal Gov't Program (TPA)	100	142	287		30	372
Road Maintenance (TPA)	0		287			
Road Maintenance (TFA)	0					
HUMAN SERVICES						
Social Services (TPA)	15				143	97
Indian Child Welfare Act (TPA)	60	62	45		38	62
Housing Program (TPA)						
Human Services Tribal Design (TPA)						
TRUST-NATURAL RESOURCES MANAGEMENT						
Natural Resources (TPA)						
Agriculture Program (TPA)				54	6	
Forestry Program (TPA)						
Water Resources Program (TPA)						
Wildlife & Parks Program (TPA)						
Energy & Minerals Program (TPA)						
TRUST-REAL ESTATE SERVICES						
Trust Services (TPA)					0	
Probate (TPA)				69	0	
RES Program (TPA)				150	20	
EQ Program (TPA)						
Rights Protection (TPA)						
PUBLIC SAFETY AND JUSTICE						
Tribal Courts (TPA)		58	5		25	1
Fire Protection (TPA)					3	
COMMUNITY & ECONOMIC DEVELOPMENT						
	20				12	
Job Placement & Training (TPA)	16				12	
Economic Development (TPA)	16					
EXECUTIVE DIRECTION AND ADMIN SERVICES						
Executive Direction (TPA)						
Administrative Services (TPA)						
TOTAL, TPA BASE FUNDING	212	263	337	274	338	532

ACTIVITY SubActivity	ROCKY MOUNTAIN REGION TOTAL	RD - ROCKY MOUNTAIN REGION	,	DD, TRUST SVC - ROCKY MOUNTAIN REGION	BLACKFEET AGENCY	Blackfeet Tribe	CROW AGENCY	Crow Tribe	FORT BELKNAP AGENCY
TRIBAL GOVERNMENT									
Aid to Tribal Government (TPA)	1,252						101	85	
Consolidated Tribal Gov't Program (TPA)	0								
Road Maintenance (TPA)	0								
HUMAN SERVICES									
Social Services (TPA)	6,637		639			823	704	73	
Indian Child Welfare Act (TPA)	1,035					99		105	
Housing Program (TPA)	501					50		111	
Human Services Tribal Design (TPA)	66					37			
TRUST-NATURAL RESOURCES MANAGEMENT									
Natural Resources (TPA)	196								
Agriculture Program (TPA)	2,835			319	345	103	659		392
Forestry Program (TPA)	1,613			145		246	417		124
Water Resources Program (TPA)	848			191		306			
Wildlife & Parks Program (TPA)	180			99					
Energy & Minerals Program (TPA)	0								
TRUST-REAL ESTATE SERVICES									
Trust Services (TPA)	1,089			120	208		224		122
Probate (TPA)	1,416			197	169		227		155
RES Program (TPA)	6,168			117	985		1,471		773
EQ Program (TPA)	261			261					
Rights Protection (TPA)	244			244					
PUBLIC SAFETY AND JUSTICE									
Tribal Courts (TPA)	5,634					1,091		460	
Fire Protection (TPA)	167					23			
COMMUNITY & ECONOMIC DEVELOPMENT									
Job Placement & Training (TPA)	757					105		226	
Economic Development (TPA)	559					159			
EXECUTIVE DIRECTION AND ADMIN SERVICES									
Executive Direction (TPA)	1,289				148		200		138
Administrative Services (TPA)	1,552	11			315		349		211
TOTAL, TPA BASE FUNDING	34,298	11	639	1,694	2,170	3,042	4,354	1,059	1,915

			Assiniboine							
	Fort Belknap		and Sioux	NORTHERN	Northern		Wind River	Northern	Eastern	
ACTIVITY	Community	FORT PECK	Tribes - Fort	CHEYENNE	Cheyenne	WIND RIVER	Inter-Tribal	Arapaho	Shoshone	ROCKY BOYS
SubActivity	Council	AGENCY	Peck	AGENCY	Tribe, Inc.	AGENCY	Council	Tribe	Tribe	AGENCY
TRIBAL GOVERNMENT										
Aid to Tribal Government (TPA)	835		10		142	79				
Consolidated Tribal Gov't Program (TPA)										
Road Maintenance (TPA)										
HUMAN SERVICES										
Social Services (TPA)	1,566	671	360	908	211		81	366	233	
Indian Child Welfare Act (TPA)	486		96		79			97	73	
Housing Program (TPA)	280		19		40					
Human Services Tribal Design (TPA)	29		0							
TRUST-NATURAL RESOURCES MANAGEMENT										
Natural Resources (TPA)			146		50					
Agriculture Program (TPA)	57		203	29	256	470				
Forestry Program (TPA)	3			550		127				
Water Resources Program (TPA)	1		129		107		114			
Wildlife & Parks Program (TPA)	5		8		49		19			
Energy & Minerals Program (TPA)										
TRUST-REAL ESTATE SERVICES										
Trust Services (TPA)	48	186		0		180				
Probate (TPA)		267		127		274				
RES Program (TPA)		1,298		365		1,158				
EQ Program (TPA)										
Rights Protection (TPA)										
PUBLIC SAFETY AND JUSTICE										
Tribal Courts (TPA)	549		645		645		2,245			
Fire Protection (TPA)	65				80					
COMMUNITY & ECONOMIC DEVELOPMENT										
Job Placement & Training (TPA)	0		264		119			42	1	
Economic Development (TPA)	400									
EVECUTIVE DIDECTION AND THE CONTROL OF THE CONTROL										
EXECUTIVE DIRECTION AND ADMIN SERVICES		4.5.5		0.10						
Executive Direction (TPA)		166		319		224				95
Administrative Services (TPA)		303		160		202				
		l	 	 	 					
TOTAL, TPA BASE FUNDING	4,324	2,891	1,880	2,459	1,779	2,715	2,458	506	308	95

ACTIVITY	ALASKA REGION	RD-ALASKA	WEST-CENTRAL	BETHEL	FAIRBANKS	NOME	SOUTHEAST
SubActivity	TOTAL	REGION	AGENCY TOTAL				
TRIBAL GOVERNMENT							
Aid to Tribal Government (TPA)	3,950	323	1,295	1,746	235	351	0.4
Consolidated Tribal Gov't Program (TPA)	9,685	0	3,385	2,478	2,125	436	1,260
New Tribes (TPA)	0	0	0	0	0	0	0
Small Tribes Supplement (TPA)	0	0	0	0	0	0	0
Road Maintenance (TPA)	5	0	0	0	0	5	0
HUMAN SERVICES							
Social Services (TPA)	1,354	829	317	12	196	0	0.5
Welfare Assistance (TPA)	0	0	0	0	0	0	0
Indian Child Welfare Act (TPA)	2,298	0	813	541	506	144	294
Housing Program (TPA)	1	0	0	0.3	0.3	0	0
Human Services Tribal Design (TPA)	0	0	0	0	0	0	0
TRUST-NATURAL RESOURCES MANAGEMENT							
Natural Resources (TPA)	191	43	9	29	71	0	38
Agriculture Program (TPA)	125	74	15	5	10	20	0
Forestry Program (TPA)	335	329	2	0	5	0	0.3
Water Resources Program (TPA)	1	0	0.3	0	0.7	0	0
Wildlife & Parks Program (TPA)	135	91	2	0	42	0	0
Energy & Minerals Program (TPA)	0	0	0	0	0	0	0
TRUST-REAL ESTATE SERVICES							
Trust Services (TPA)	489	482	2	3	2	0	0.4
Probate (TPA)	664	664	0	0	0	0	0
RES Program (TPA)	1,487	613	313	151	295	34	80
EQ Program (TPA)	241	241	0	0	0.2	0	0
Alaskan Native Programs (TPA)	1,070	1,042	28	0	0	0	0
Rights Protection (TPA)	452	374	34	0.6	0	43	0
PUBLIC SAFETY AND JUSTICE							
Tribal Courts (TPA)	17	0	0	15	2	0	<u>0.1</u>
Fire Protection (TPA)	0	0	0	0	0	0	0
COMMUNITY & ECONOMIC DEVELOPMENT							
Job Placement & Training (TPA)	362	9	242	26	70	15	0.3
Economic Development (TPA)	45	15	<u>0.5</u>	12	17	0	0
EXECUTIVE DIRECTION AND ADMIN SERVICES							
Executive Direction (TPA)	468	317	0	2	149	0	0
Administrative Services (TPA)	608	432	2	1	172	0	0
TOTAL, TPA BASE FUNDING	23,982	5,878	6,460	5,023	3,897	1,049	1,675

	WEST-								
	CENTRAL								Gulkana
ACTIVITY	ALASKA	Native Village	Native Village	Native Village	_	_	Eklutna Native	Native Village	Village
SubActivity	AGENCY	of Afognak	of Akhiok	of Cantwell	of Chitina	of Kluti-Kaah	Village	of Gakona	Council
TRIBAL GOVERNMENT									
Aid to Tribal Government (TPA)	340			97		3	142	157	
Consolidated Tribal Gov't Program (TPA)		161	121		152	127			
Road Maintenance (TPA)									
HUMAN SERVICES									
Social Services (TPA)	289								
Indian Child Welfare Act (TPA)		5	35	0	29	43	39	1	
Housing Program (TPA)									
Human Services Tribal Design (TPA)									
TRUST-NATURAL RESOURCES MANAGEMENT									
Natural Resources (TPA)	7								
Agriculture Program (TPA)				1	3	5			
Forestry Program (TPA)				0		1			
Water Resources Program (TPA)									
Wildlife & Parks Program (TPA)				0		2			
Energy & Minerals Program (TPA)									
TRUST-REAL ESTATE SERVICES									
Trust Services (TPA)	2								
Probate (TPA)									
RES Program (TPA)	254								
EQ Program (TPA)									
Alaskan Native Programs (TPA)	28								
Rights Protection (TPA)				5		10			10
PUBLIC SAFETY AND JUSTICE									
Tribal Courts (TPA)									
Fire Protection (TPA)									
COMMUNITY & ECONOMIC DEVELOPMENT									
Job Placement & Training (TPA)	188		6						
Economic Development (TPA)		0							
EXECUTIVE DIRECTION AND ADMIN SERVICES									
Executive Direction (TPA)	0								
Administrative Services (TPA)	2								
TOTAL, TPA BASE FUNDING	1,111	166	162	104	185	191	181	157	10

				Agdaagux					Mentasta
ACTIVITY		Village of	Native Village	Tribe of King	King Salmon		Kokhanok	Native Village	Traditional
SubActivity	Igiugig Village	Iliamna	of Karluk	Cove	Tribe	Knik Tribe	Village	of Larsen Bay	Council
TRIBAL GOVERNMENT									
Aid to Tribal Government (TPA)					4		100		
Consolidated Tribal Gov't Program (TPA)	2	163	129	101	147			138	151
Road Maintenance (TPA)									
HUMAN SERVICES									
Social Services (TPA)						7			
Indian Child Welfare Act (TPA)	1	36	38	4	5		38	36	36
Housing Program (TPA)									
Human Services Tribal Design (TPA)									
TRUST-NATURAL RESOURCES MANAGEMENT									
Natural Resources (TPA)								0	1
Agriculture Program (TPA)								5	
Forestry Program (TPA)									
Water Resources Program (TPA)									
Wildlife & Parks Program (TPA)									
Energy & Minerals Program (TPA)									
TRUST-REAL ESTATE SERVICES									
Trust Services (TPA)									
Probate (TPA)									
RES Program (TPA)		6							
EQ Program (TPA)									
Alaskan Native Programs (TPA)									
Rights Protection (TPA)									
PUBLIC SAFETY AND JUSTICE									
Tribal Courts (TPA)									
Fire Protection (TPA)									
COMMUNITY & ECONOMIC DEVELOPMENT									
Job Placement & Training (TPA)					2				
Economic Development (TPA)									
EXECUTIVE DIRECTION AND ADMIN SERVICES									
Executive Direction (TPA)									
Administrative Services (TPA)									
TOTAL, TPA BASE FUNDING	3	204	166	105	157	7	138	179	188

ACTIVITY	Naknek Native	•		Nondalton		Native Village			Native Village
SubActivity	Village	Village	Tribal Council	Village	Harbor	of Ouzinkie	Village	of Port Heiden	of Port Lions
TRIBAL GOVERNMENT									
Aid to Tribal Government (TPA)								108	
Consolidated Tribal Gov't Program (TPA)	162		121	137	112	142	178		124
Road Maintenance (TPA)									
HUMAN SERVICES									
Social Services (TPA)									
Indian Child Welfare Act (TPA)	40	4	36	36	42	40	37	60	32
Housing Program (TPA)									
Human Services Tribal Design (TPA)									
TRUST-NATURAL RESOURCES MANAGEMENT									
Natural Resources (TPA)								1	
Agriculture Program (TPA)								_	
Forestry Program (TPA)									
Water Resources Program (TPA)								0	
Wildlife & Parks Program (TPA)									
Energy & Minerals Program (TPA)									
Literary & Willierans Frogram (1774)									
TRUST-REAL ESTATE SERVICES									
Trust Services (TPA)									
Probate (TPA)									
RES Program (TPA)	15						2	5	
EQ Program (TPA)									
Alaskan Native Programs (TPA)									
Rights Protection (TPA)									
PUBLIC SAFETY AND JUSTICE									
Tribal Courts (TPA)									
Fire Protection (TPA)									
COMMUNITY & ECONOMIC DEVELOPMENT									
Job Placement & Training (TPA)							0		13
Economic Development (TPA)							0		0
Economic Development (11 A)									0
EXECUTIVE DIRECTION AND ADMIN SERVICES									
Executive Direction (TPA)									
Administrative Services (TPA)									
TOTAL, TPA BASE FUNDING	216	4	158	173	154	181	216	173	169

		Qagan							
		Tayagungin					Lesnoi		
ACTIVITY	Salamatoff	Tribe (Sand	South Naknek	Native Village	Native Village	Ugashik	Village/Wood	Kaguyak	Sun'aq Tribe
SubActivity	Tribe	Point)	Village	of Tazlina	of Tyonek	Village	y Island	Village	of Kodiak
TRIBAL GOVERNMENT									
Aid to Tribal Government (TPA)		54				288	0	0	0
Consolidated Tribal Gov't Program (TPA)	129	0	152	118	139		154	158	169
Road Maintenance (TPA)									
HUMAN SERVICES									
Social Services (TPA)				0	1				20
Indian Child Welfare Act (TPA)			6	39	38	36			23
Housing Program (TPA)									
Human Services Tribal Design (TPA)									
TRUST-NATURAL RESOURCES MANAGEMENT									
Natural Resources (TPA)									
Agriculture Program (TPA)				2					
Forestry Program (TPA)									
Water Resources Program (TPA)									
Wildlife & Parks Program (TPA)									
Energy & Minerals Program (TPA)									
TRUST-REAL ESTATE SERVICES									
Trust Services (TPA)									
Probate (TPA)									
RES Program (TPA)			31						
EQ Program (TPA)									
Alaskan Native Programs (TPA)									
Rights Protection (TPA)				8					
PUBLIC SAFETY AND JUSTICE									
Tribal Courts (TPA)									
Fire Protection (TPA)									
COMMUNITY & ECONOMIC DEVELOPMENT									
Job Placement & Training (TPA)		34		0					
Economic Development (TPA)									
EXECUTIVE DIRECTION AND ADMIN SERVICES									
Executive Direction (TPA)									
Administrative Services (TPA)									
TOTAL, TPA BASE FUNDING	129	88	190	167	178	325	154	158	212

A CTIVITY	DETUEL	Akiachak	Aldala Nation	V	\(''	\(''\\	Orutsararmuit	Village of Bill	\/:!!f
ACTIVITY	BETHEL AGENCY	Native	Akiak Native	Yupiit of	Village of	Village of	Native Village	Moore's	Village of
SubActivity	AGENCY	Community	Community	Andreafski	Aniak	Atmautluak	(Bethel)	Slough	Chefornak
TRIBAL GOVERNMENT			422	110					7.4
Aid to Tribal Government (TPA)	1		123	146					74
Consolidated Tribal Gov't Program (TPA)		85			110	124			
Road Maintenance (TPA)									
HUMAN SERVICES									
Social Services (TPA)									
Indian Child Welfare Act (TPA)		6	37	6	39	36		6	37
Housing Program (TPA)		0	37	0	39	30		U	37
Human Services Tribal Design (TPA)									
Human Services Tribai Design (TPA)									
TRUST-NATURAL RESOURCES MANAGEMENT									
Natural Resources (TPA)	0				6				
Agriculture Program (TPA)					2	1			
Forestry Program (TPA)									
Water Resources Program (TPA)									
Wildlife & Parks Program (TPA)									
Energy & Minerals Program (TPA)									
TRUST-REAL ESTATE SERVICES									
Trust Services (TPA)		2					1		
Probate (TPA)									
RES Program (TPA)	0	37			5		23		
EQ Program (TPA)									
Alaskan Native Programs (TPA)									
Rights Protection (TPA)		0							
PUBLIC SAFETY AND JUSTICE									
Tribal Courts (TPA)		7	0	0	0	0			
Fire Protection (TPA)									
COMMUNITY & ECONOMIC DEVELOPMENT									
Job Placement & Training (TPA)									10
Economic Development (TPA)									4
EXECUTIVE DIRECTION AND ADMIN SERVICES									
Executive Direction (TPA)	2								
Administrative Services (TPA)	1								
TOTAL, TPA BASE FUNDING	4	136	161	152	162	161	23	6	125

		1	I	I	1	1	I	1	1
		Village of			Native Village			Kasigluk	
ACTIVITY	Chuloonawick	Crooked	Native Village	Emmonak	of	Native Village	Village of	Traditional	Native Village
SubActivity	Native Village	Creek	of Eek	Village	Georgetown	of Hooper Bay			of Kongiganak
TRIBAL GOVERNMENT	Ivative village	CIEEK	OI LEK	Village	Georgetown	от поорет вау	Kaiskag	Liders Courier	Of Kongiganak
Aid to Tribal Government (TPA)		214	117		184	34			2
Consolidated Tribal Gov't Program (TPA)	181	2.17	11/	152	3	34		124	70
Road Maintenance (TPA)	101			152	3			124	70
Roda Walifechanee (11 A)									
HUMAN SERVICES									
Social Services (TPA)				0	0			2	
Indian Child Welfare Act (TPA)		5		9	0			36	43
Housing Program (TPA)				0					
Human Services Tribal Design (TPA)									
Transactivess Tribal Besign (Trivi)									
TRUST-NATURAL RESOURCES MANAGEMENT									
Natural Resources (TPA)		2							
Agriculture Program (TPA)		0					1		
Forestry Program (TPA)									
Water Resources Program (TPA)									
Wildlife & Parks Program (TPA)									
Energy & Minerals Program (TPA)									
<u> </u>									
TRUST-REAL ESTATE SERVICES									
Trust Services (TPA)								0	0
Probate (TPA)									
RES Program (TPA)	6	4			2		0	7	
EQ Program (TPA)									
Alaskan Native Programs (TPA)									
Rights Protection (TPA)									
PUBLIC SAFETY AND JUSTICE									
Tribal Courts (TPA)				0			1	0	3
Fire Protection (TPA)									
COMMUNITY & ECONOMIC DEVELOPMENT									
Job Placement & Training (TPA)						0			
Economic Development (TPA)									3
EXECUTIVE DIRECTION AND ADMIN SERVICES									
Executive Direction (TPA)									
Administrative Services (TPA)									
TOTAL, TPA BASE FUNDING	187	226	117	162	189	34	1	169	120

		I	1	I	1	I	1	I	1
		Organized	Native Village				Native Village		Newtok
ACTIVITY	Village of	Village of	of		Native Village	Native Village		Native Village	
SubActivity	Kotlik	Kwethluk	Kwigillingok	Lime Village	of Marshall	of Mekoryuk	Bay	of Napaskiak	Council
TRIBAL GOVERNMENT							,		
Aid to Tribal Government (TPA)					110	17	150		177
Consolidated Tribal Gov't Program (TPA)		110	110			115		78	
Road Maintenance (TPA)									
HUMAN SERVICES									
		2	2	0					
Social Services (TPA)		2 58	3	7		44			
Indian Child Welfare Act (TPA)		58	43	/	6	41			
Housing Program (TPA)									
Human Services Tribal Design (TPA)									
TRUST-NATURAL RESOURCES MANAGEMENT									
Natural Resources (TPA)			7						0
Agriculture Program (TPA)			1						
Forestry Program (TPA)									
Water Resources Program (TPA)									
Wildlife & Parks Program (TPA)									
Energy & Minerals Program (TPA)									
TRUST-REAL ESTATE SERVICES									
Trust Services (TPA)									
Probate (TPA)									
RES Program (TPA)		30	0		17	0			3
EQ Program (TPA)									
Alaskan Native Programs (TPA)									
Rights Protection (TPA)		0							
PUBLIC SAFETY AND JUSTICE									
Tribal Courts (TPA)	2					0			
Fire Protection (TPA)						Ŭ			
COMMUNITY & ECONOMIC DEVELOPMENT									
Job Placement & Training (TPA)			0						
Economic Development (TPA)									
EXECUTIVE DIRECTION AND ADMIN SERVICES									
Executive Direction (TPA)									
Administrative Services (TPA)									
TOTAL, TPA BASE FUNDING	2	201	165	7	133	174	150	78	180

ACTIVITY SubActivity	Native Village of Nightmute		Village of Ohogamiut	Native Village of Paimiut	Pilot Station Traditional Village	Pitka's Point Traditional Council	Iqugmiut Traditional Council (Russian Mission)	Village of Sleetmute	Algaaciq Native Village (St. Mary's)
TRIBAL GOVERNMENT									
Aid to Tribal Government (TPA)				183	42		100		73
Consolidated Tribal Gov't Program (TPA)	120	120	168			167		148	
Road Maintenance (TPA)									
HUMAN SERVICES									
Social Services (TPA)									4
Indian Child Welfare Act (TPA)		37					31	6	41
Housing Program (TPA)									
Human Services Tribal Design (TPA)									
TRUST-NATURAL RESOURCES MANAGEMENT									
Natural Resources (TPA)		12						2	
Agriculture Program (TPA)									
Forestry Program (TPA)									
Water Resources Program (TPA)									
Wildlife & Parks Program (TPA)									
Energy & Minerals Program (TPA)									
TRUST-REAL ESTATE SERVICES									
Trust Services (TPA)									
Probate (TPA)									
RES Program (TPA)				7				10	
EQ Program (TPA)									
Alaskan Native Programs (TPA)									
Rights Protection (TPA)									
PUBLIC SAFETY AND JUSTICE									
Tribal Courts (TPA)		1							1
Fire Protection (TPA)									
COMMUNITY & ECONOMIC DEVELOPMENT									
Job Placement & Training (TPA)									11
Economic Development (TPA)									4
EXECUTIVE DIRECTION AND ADMIN SERVICES									
Executive Direction (TPA)									
Administrative Services (TPA)									
TOTAL, TPA BASE FUNDING	120	169	168	190	42	167	131	165	134

		1	T	ı
ACTIVITY	Nunakauyarm	Native Village	Umkumiute	Native Village of
SubActivity	iut Tribe	of Tununak	Native Village	Chuathbaluk
TRIBAL GOVERNMENT				
Aid to Tribal Government (TPA)				
Consolidated Tribal Gov't Program (TPA)	66	109	183	134
Road Maintenance (TPA)				
HUMAN SERVICES				
Social Services (TPA)				0
Indian Child Welfare Act (TPA)	6			6
Housing Program (TPA)	0			
Human Services Tribal Design (TPA)				
TRUST-NATURAL RESOURCES MANAGEMENT				
Natural Resources (TPA)	0			
Agriculture Program (TPA)	0			
Forestry Program (TPA)	0			
Water Resources Program (TPA)				
Wildlife & Parks Program (TPA)				
Energy & Minerals Program (TPA)				
TRUST-REAL ESTATE SERVICES				
Trust Services (TPA)	0			
Probate (TPA)				
RES Program (TPA)				
EQ Program (TPA)				
Alaskan Native Programs (TPA)				
Rights Protection (TPA)				
PUBLIC SAFETY AND JUSTICE				
Tribal Courts (TPA)		0		1
Fire Protection (TPA)				
COMMUNITY & ECONOMIC DEVELOPMENT				
Job Placement & Training (TPA)			1	3
Economic Development (TPA)				2
EXECUTIVE DIRECTION AND ADMIN SERVICES				
Executive Direction (TPA)				
Administrative Services (TPA)				
TOTAL, TPA BASE FUNDING	72	109	184	146
TOTAL, IFA DASE FUNDING	/2	109	104	140

ACTIVITY	FAIRBANKS	Village of Anaktuvuk			Native Village of Atqasuk		Chalkyitsik	Village of Dot	Native Village
SubActivity	AGENCY	Pass	Anvik Village	Arctic Village	(Atkasook)	Beaver Village		Lake	of Eagle
TRIBAL GOVERNMENT									
Aid to Tribal Government (TPA)	115								
Consolidated Tribal Gov't Program (TPA)		63	172	41	67	143	119	130	119
Road Maintenance (TPA)									
HUMAN SERVICES									
Social Services (TPA)	151	11	0		6				
Indian Child Welfare Act (TPA)		39	5	40	36	6	6	39	
Housing Program (TPA)	0								
Human Services Tribal Design (TPA)									
TRUST-NATURAL RESOURCES MANAGEMENT									
Natural Resources (TPA)	7	12		0	11		18	0	
Agriculture Program (TPA)				3			2	2	
Forestry Program (TPA)				2				2	
Water Resources Program (TPA)				0				0	
Wildlife & Parks Program (TPA)				8				6	
Energy & Minerals Program (TPA)									
TRUST-REAL ESTATE SERVICES									
Trust Services (TPA)	2								
Probate (TPA)									
RES Program (TPA)	184	17			2			3	
EQ Program (TPA)	0								
Alaskan Native Programs (TPA)	0								
Rights Protection (TPA)		0							
PUBLIC SAFETY AND JUSTICE									
Tribal Courts (TPA)			2						
Fire Protection (TPA)									
COMMUNITY & ECONOMIC DEVELOPMENT									
Job Placement & Training (TPA)	46	7		17	0	0			
Economic Development (TPA)	2			2	7			2	
EXECUTIVE DIRECTION AND ADMIN SERVICES									
Executive Direction (TPA)	149								
Administrative Services (TPA)	172								
TOTAL, TPA BASE FUNDING	829	149	178	112	127	148	146	183	119

							Galena Village		
ACTIVITY	Holy Cross	Hughes		Kaktovik	Village of	Koyukuk	(Louden	Native Village	Northway
SubActivity	Village	Village	Huslia Village		Kaltag	Native Village	1	Nuigsut	Village
TRIBAL GOVERNMENT	· mage	· mage	Trasna Tinage	· mage	- Turitug	Tracite timage	t mage/	rtuiquut	· mage
Aid to Tribal Government (TPA)			0						
Consolidated Tribal Gov't Program (TPA)	25	21	73	106	165	58	157	85	166
Road Maintenance (TPA)									
HUMAN SERVICES									
Social Services (TPA)				1				0	3
Indian Child Welfare Act (TPA)				41			40	37	43
Housing Program (TPA)									
Human Services Tribal Design (TPA)									
TRUST-NATURAL RESOURCES MANAGEMENT									
Natural Resources (TPA)									
Agriculture Program (TPA)									
Forestry Program (TPA)									
Water Resources Program (TPA)									
Wildlife & Parks Program (TPA)					0				
Energy & Minerals Program (TPA)									
TRUST-REAL ESTATE SERVICES									
Trust Services (TPA)									
Probate (TPA)									
RES Program (TPA)				10				2	
EQ Program (TPA)								_	
Alaskan Native Programs (TPA)									
Rights Protection (TPA)									
PUBLIC SAFETY AND JUSTICE									
Tribal Courts (TPA)					0				
Fire Protection (TPA)									
COMMUNITY & ECONOMIC DEVELOPMENT									
Job Placement & Training (TPA)			3						
Economic Development (TPA)			3						
EXECUTIVE DIRECTION AND ADMIN SERVICES									
Executive Direction (TPA)									
Administrative Services (TPA)									
TOTAL, TPA BASE FUNDING	25	21	76	157	165	58	197	125	212

					Native Village of Venetie		Fairbanks Native	Arctic Slope
ACTIVITY		Native Village	Rampart	Native Village	Tribal	Village of	Association,	Native
SubActivity	of Point Hope	of Point Lay	Village	of Stevens	Government	Wainwright	Inc.	Association
TRIBAL GOVERNMENT								
Aid to Tribal Government (TPA)			119		0			
Consolidated Tribal Gov't Program (TPA)	159	96	5		68	89		
Road Maintenance (TPA)								
HUMAN SERVICES								
Social Services (TPA)	1	0			7	0	14	0
Indian Child Welfare Act (TPA)	50	37		6	42	39		1
Housing Program (TPA)								
Human Services Tribal Design (TPA)								
TRUST-NATURAL RESOURCES MANAGEMENT								
Natural Resources (TPA)		13		0	0	10		
Agriculture Program (TPA)					4			
Forestry Program (TPA)					1			
Water Resources Program (TPA)					0			
Wildlife & Parks Program (TPA)	17				11			
Energy & Minerals Program (TPA)								
TRUST-REAL ESTATE SERVICES								
Trust Services (TPA)								
Probate (TPA)								
RES Program (TPA)	38	4				36		
EQ Program (TPA)								
Alaskan Native Programs (TPA)								
Rights Protection (TPA)								
PUBLIC SAFETY AND JUSTICE								
Tribal Courts (TPA)								
Fire Protection (TPA)								
COMMUNITY & ECONOMIC DEVELOPMENT								
Job Placement & Training (TPA)								
Economic Development (TPA)			2					
EXECUTIVE DIRECTION AND ADMIN SERVICES								
Executive Direction (TPA)								
Administrative Services (TPA)								
TOTAL, TPA BASE FUNDING	267	151	126	6	133	173	14	1

									Native Village
	-	Native Village	of Unalakleet						
,	of Ambler	of Buckland	of Deering	of Kiana	of Kivalina	of Kobuk	of Noatak	of Selawik	(IRA)
TRIBAL GOVERNMENT									
Aid to Tribal Government (TPA)	69		109			0	82	91	0
Consolidated Tribal Gov't Program (TPA)	2	129	2	112	60	128		2	
Road Maintenance (TPA)									5
HUMAN SERVICES									
Social Services (TPA)									
Indian Child Welfare Act (TPA)	6	41	0	43		6	38	10	
Housing Program (TPA)									
Human Services Tribal Design (TPA)									
TRUST-NATURAL RESOURCES MANAGEMENT									
Natural Resources (TPA)									
Agriculture Program (TPA)		4					6	10	
Forestry Program (TPA)									
Water Resources Program (TPA)									
Wildlife & Parks Program (TPA)									
Energy & Minerals Program (TPA)									
TRUST-REAL ESTATE SERVICES									
Trust Services (TPA)									
Probate (TPA)									
RES Program (TPA)								34	
EQ Program (TPA)									
Alaskan Native Programs (TPA)									
Rights Protection (TPA)								43	
PUBLIC SAFETY AND JUSTICE									
Tribal Courts (TPA)									
Fire Protection (TPA)									
COMMUNITY & ECONOMIC DEVELOPMENT									
Job Placement & Training (TPA)							15		
Economic Development (TPA)									
EXECUTIVE DIRECTION AND ADMIN SERVICES									
Executive Direction (TPA)									
Administrative Services (TPA)									
TOTAL, TPA BASE FUNDING	77	175	111	155	60	134	141	190	5

	Angoon			Douglas	Hoonah	Hydaburg	Chilkat				
	Community			Indian	Indian	Cooperative	Indian	Petersburg		Wrangell	
ACTIVITY	Association	SOUTHEAST	Craig Tribal	Association	Association	Association	Village	Indian	Skagway	Cooperative	Village of
SubActivity	(IRA)	AGENCY	Association	(IRA)	(IRA)	(IRA)	(Klukwan)	Association	Village	Association	Venetie
TRIBAL GOVERNMENT	,			,	,	,					
Aid to Tribal Government (TPA)		0									
Consolidated Tribal Gov't Program (TPA)	138		100	110	178	210	178	168	124	55	1
Road Maintenance (TPA)				_							
HUMAN SERVICES											
Social Services (TPA)		0									
Indian Child Welfare Act (TPA)	57			33	62	37	36	32	37		1
Housing Program (TPA)											
Human Services Tribal Design (TPA)											
TRUST-NATURAL RESOURCES MANAGEMENT											
Natural Resources (TPA)	1	0			36						
Agriculture Program (TPA)											
Forestry Program (TPA)	0										
Water Resources Program (TPA)											
Wildlife & Parks Program (TPA)											
Energy & Minerals Program (TPA)											
TRUST-REAL ESTATE SERVICES											
					0		0				
Trust Services (TPA) Probate (TPA)					U		U				
RES Program (TPA)	7	18		1	47	7	1				
EQ Program (TPA)	,	10		1	47		1				
Alaskan Native Programs (TPA)											
Rights Protection (TPA)					0						
rughts Frotestion (1774)											
PUBLIC SAFETY AND JUSTICE											
Tribal Courts (TPA)					0						
Fire Protection (TPA)											
CONTRACTOR OF SCONIONAIS SELECTIONS AND SELECTIONS											
COMMUNITY & ECONOMIC DEVELOPMENT		-									
Job Placement & Training (TPA)		0									
Economic Development (TPA)											
EXECUTIVE DIRECTION AND ADMIN SERVICES											
Executive Direction (TPA)											
Administrative Services (TPA)											
TOTAL, TPA BASE FUNDING	204	19	100	144	323	253	215	200	161	55	2

		DD, INDIAN	DD, TRUST	Sac & Fox					Bad River
	MIDWEST	SVC -	SVC -	Tribe of			Minnesota		Band of
ACTIVITY	REGION	MIDWEST	MIDWEST	Mississippi In	Forestry - RED	MINNESOTA	Chippewa	GREAT LAKES	Chippewa
SubActivity	TOTAL	REGION	REGION	Iowa	LAKE AGENCY		Tribe	AGENCY	Indians
TRIBAL GOVERNMENT									
Aid to Tribal Government (TPA)	671	73						227	22
Consolidated Tribal Gov't Program (TPA)	10,125			273			261		228
Road Maintenance (TPA)	4								
, ,									
HUMAN SERVICES									
Social Services (TPA)	1,494	333		0					133
Indian Child Welfare Act (TPA)	496	0		70					97
Housing Program (TPA)	0								
Human Services Tribal Design (TPA)	16								16
TRUST-NATURAL RESOURCES MANAGEMENT									
Natural Resources (TPA)	93		0					80	
Agriculture Program (TPA)	0		0						
Forestry Program (TPA)	3,077		88		37	473		829	27
Water Resources Program (TPA)	26								1
Wildlife & Parks Program (TPA)	341		0						
Energy & Minerals Program (TPA)	0								
TRUST-REAL ESTATE SERVICES									
Trust Services (TPA)	459		248			98		111	
Probate (TPA)	1,846		469			734		516	
RES Program (TPA)	1,500		174			263		655	24
EQ Program (TPA)	231		126					104	
Rights Protection (TPA)	652		8					96	47
PUBLIC SAFETY AND JUSTICE									
Tribal Courts (TPA)	1,697			7					20
Fire Protection (TPA)	69								24
COMMUNITY & ECONOMIC DEVELOPMENT									
Job Placement & Training (TPA)	55							12	1
Economic Development (TPA)	105								
EXECUTIVE DIRECTION AND ADMIN SERVICES									
Executive Direction (TPA)	405					162		104	
Administrative Services (TPA)	972					189		558	
					<u> </u>	<u> </u>	<u> </u>		<u> </u>
TOTAL, TPA BASE FUNDING	24,336	406	1,114	350	37	1,918	261	3,293	639

		Lac Du	Forest County		St. Croix	Sokaogon	Stockbridge		Upper Sioux
ACTIVITY	Lac Courte	Flambeau	Potawatomi	Red Cliff Band		Chippewa	Munsee	Ho-Chunk	Indian
SubActivity	Oreilles	Chippewa	Community	of Chippewa	Indians	Community	Community	Nation	Community
TRIBAL GOVERNMENT	0.0		,			,	,		,
Aid to Tribal Government (TPA)		18	25	2	5	27	7		2
Consolidated Tribal Gov't Program (TPA)	195		136	519	383	207	331	558	60
Road Maintenance (TPA)			200	323	300	207		333	
nodd Mainterlanee (1774)									
HUMAN SERVICES									
Social Services (TPA)	87	104	18	182	7	30	4	2	72
Indian Child Welfare Act (TPA)	86	62	59	10	7	6	12	17	51
Housing Program (TPA)	0								
Human Services Tribal Design (TPA)									
TRUST-NATURAL RESOURCES MANAGEMENT									
Natural Resources (TPA)		7		3	2	0			
Agriculture Program (TPA)									
Forestry Program (TPA)		106	59			1			
Water Resources Program (TPA)	20	1							
Wildlife & Parks Program (TPA)	12	20				20			
Energy & Minerals Program (TPA)									
TRUST-REAL ESTATE SERVICES									
Trust Services (TPA)									
Probate (TPA)									
RES Program (TPA)	42	14						11	
EQ Program (TPA)	0								
Rights Protection (TPA)	173								
PUBLIC SAFETY AND JUSTICE									
Tribal Courts (TPA)	66	129		30	9	5			40
Fire Protection (TPA)	24		7						
COMMUNITY & ECONOMIC DEVELOPMENT									
Job Placement & Training (TPA)		29							
Economic Development (TPA)									7
EXECUTIVE DIRECTION AND ADMIN SERVICES									
Executive Direction (TPA)									
Administrative Services (TPA)									
			1	 		1			
TOTAL, TPA BASE FUNDING	705	491	304	745	413	295	354	588	233

			Shakopee						
I	Lower Sioux	Prairie Island	Mdewakanto	Menominee		Bay Mills	Hannahville	Saginaw	Keweenaw
ACTIVITY	Indian	Indian	n Sioux	Indian Tribe	MICHIGAN	Indian	Indian	Chippewa	Bay Indian
SubActivity	Community	Community	Community	of Wisconsin	AGENCY	Community	Community	Indian Tribe	Community
TRIBAL GOVERNMENT	,	,	,			,	,		,
Aid to Tribal Government (TPA)		0		35	216	13			
Consolidated Tribal Gov't Program (TPA)	196	191	157	191		835	588	532	710
Road Maintenance (TPA)				4					
, , , , , , , , , , , , , , , , , , ,									
HUMAN SERVICES									
Social Services (TPA)	127		0	309		12	9	17	22
Indian Child Welfare Act (TPA)				3				8	
Housing Program (TPA)									
Human Services Tribal Design (TPA)									
TRUST-NATURAL RESOURCES MANAGEMENT									
Natural Resources (TPA)				0					
Agriculture Program (TPA)									
Forestry Program (TPA)				1,347	110				
Water Resources Program (TPA)				4					
Wildlife & Parks Program (TPA)				156					134
Energy & Minerals Program (TPA)									
TRUST-REAL ESTATE SERVICES									
Trust Services (TPA)				2					
Probate (TPA)				_	127				
RES Program (TPA)				116	198				4
EQ Program (TPA)									
Rights Protection (TPA)				325					3
PUBLIC SAFETY AND JUSTICE									
Tribal Courts (TPA)	5			930		55	13	16	46
Fire Protection (TPA)				13		- 55			
COMMANDETY & ECONOMIC DEVELOPMENT									
COMMUNITY & ECONOMIC DEVELOPMENT				12					
Job Placement & Training (TPA)				13					
Economic Development (TPA)				98					
EXECUTIVE DIRECTION AND ADMIN SERVICES									
Executive Direction (TPA)					139				
Administrative Services (TPA)					225				
TOTAL, TPA BASE FUNDING	328	191	157	3,547	1,015	915	610	574	919

		Lac Vieux	Pokagon Band	
	Nottawaseppi	Desert	of	Little Traverse
ACTIVITY	Huron Band of	Chippewa	Potawatomi	Bay Bands of
SubActivity	the Potawatomi		Indians	Odawa
TRIBAL GOVERNMENT	tile i otawatoiiii	maiaris	maiaris	Cuawa
Aid to Tribal Government (TPA)				
Consolidated Tribal Gov't Program (TPA)	11	443	1,505	1,614
Road Maintenance (TPA)			2,555	
HUMAN SERVICES				
Social Services (TPA)		9	18	
Indian Child Welfare Act (TPA)		7	10	
Housing Program (TPA)		,		
Human Services Tribal Design (TPA)				
Tiulilaii Services Tribai Design (TFA)				
TRUST-NATURAL RESOURCES MANAGEMENT				
Natural Resources (TPA)				
Agriculture Program (TPA)				
Forestry Program (TPA)				
Water Resources Program (TPA)				
Wildlife & Parks Program (TPA)				
Energy & Minerals Program (TPA)				
TRUST-REAL ESTATE SERVICES				
Trust Services (TPA)				
Probate (TPA)				
RES Program (TPA)				
EQ Program (TPA)				
Rights Protection (TPA)				
PUBLIC SAFETY AND JUSTICE				
Tribal Courts (TPA)	0	13	212	102
Fire Protection (TPA)				
COMMUNITY & ECONOMIC DEVELOPMENT				
Job Placement & Training (TPA)				
Economic Development (TPA)				
EXECUTIVE DIRECTION AND ADMIN SERVICES				
Executive Direction (TPA)				
Administrative Services (TPA)				
TOTAL TOA PASE ELINDING	44	472	1 724	1 740
TOTAL, TPA BASE FUNDING	11	473	1,734	1,716

	EASTERN		DD, INDIAN	DD, TRUST					
	OKLAHOMA		SERVICES -	SERVICES -				Peoria Tribe	
ACTIVITY	REGION	RD - EASTERN	EASTERN	EASTERN	CHICKASAW	MIAMI	Ottawa Tribe	of Indians of	OSAGE
SubActivity	TOTAL	OKLAHOMA	OKLAHOMA	OKLAHOMA	AGENCY	AGENCY	of Oklahoma	Oklahoma	AGENCY
TRIBAL GOVERNMENT									
Aid to Tribal Government (TPA)	3,036		435		142	77	256	185	
Consolidated Tribal Gov't Program (TPA)	0								
Road Maintenance (TPA)	0								
HUMAN SERVICES									
Social Services (TPA)	822		437						
Indian Child Welfare Act (TPA)	368						22	74	
Housing Program (TPA)	0								
Human Services Tribal Design (TPA)	0								
TRUST-NATURAL RESOURCES MANAGEMENT									
Natural Resources (TPA)	156				85	71			
Agriculture Program (TPA)	231	2			144				
Forestry Program (TPA)	0								
Water Resources Program (TPA)	0								
Wildlife & Parks Program (TPA)	42								
Energy & Minerals Program (TPA)	2,097								2,097
TRUST-REAL ESTATE SERVICES									
Trust Services (TPA)	695			275	119	136			36
Probate (TPA)	634	239			50	91			135
RES Program (TPA)	2,333			1,282	395	184			117
EQ Program (TPA)	161			161					
Rights Protection (TPA)	0								
PUBLIC SAFETY AND JUSTICE									
Tribal Courts (TPA)	531					379			
Fire Protection (TPA)	0								
COMMUNITY & ECONOMIC DEVELOPMENT									
Job Placement & Training (TPA)	220								
Economic Development (TPA)	0				0				
EXECUTIVE DIRECTION AND ADMIN SERVICES									
Executive Direction (TPA)	1,389	200			154	177			201
Administrative Services (TPA)	44	40							
TOTAL, TPA BASE FUNDING	12,761	481	872	1,718	1,089	1,115	277	259	2,588

					Delaware				1
		Alabama-		Thlopthlocco	Tribe of	Shawnee			Seminole
ACTIVITY	OKMULGEE	Quassarte	Kialegee	Tribal Town,	Indians,	Tribe,	TALIHINA	WEWOKA	Nation of
SubActivity	AGENCY	Tribal Town	Tribal Town	Oklahoma	Oklahoma	Oklahoma	AGENCY	AGENCY	Oklahoma
TRIBAL GOVERNMENT	AGENCI	TIIDAI TOWII	TTIDAI TOWII	Okidilollid	Okidilollid	Okianoma	AGENCI	AGENCI	Okianoma
Aid to Tribal Government (TPA)		255	269	243	255	172		108	638
` '		255	209	243	255	1/2		108	036
Consolidated Tribal Gov't Program (TPA)									
Road Maintenance (TPA)									
HUMAN SERVICES									
Social Services (TPA)									386
Indian Child Welfare Act (TPA)		41	44	59					129
Housing Program (TPA)									
Human Services Tribal Design (TPA)									
TRUST-NATURAL RESOURCES MANAGEMENT									
Natural Resources (TPA)									
Agriculture Program (TPA)								85	
Forestry Program (TPA)									
Water Resources Program (TPA)									
Wildlife & Parks Program (TPA)									42
Energy & Minerals Program (TPA)									
TRUST-REAL ESTATE SERVICES									
Trust Services (TPA)								129	
Probate (TPA)	38						39	41	
RES Program (TPA)	109						86	160	
EQ Program (TPA)									
Rights Protection (TPA)									
PUBLIC SAFETY AND JUSTICE									
Tribal Courts (TPA)									152
Fire Protection (TPA)									152
File Protection (TPA)									
COMMUNITY & ECONOMIC DEVELOPMENT									
Job Placement & Training (TPA)									220
Economic Development (TPA)									
EXECUTIVE DIRECTION AND ADMIN SERVICES									
Executive Direction (TPA)	330						205	121	
Administrative Services (TPA)	330	1					3	121	
The state of the s									
TOTAL, TPA BASE FUNDING	478	296	313	302	255	172	334	644	1,568

			T			Γ	Γ	1	1
ACTIVITY	WESTERN REGION	RD - WESTERN	DD, INDIAN SVC - WESTERN	DD, TRUST SVC - WESTERN	COLORADO RIVER	Colorado River Indian	Fort Mojave Indian Tribe	Chemehuevi	FORT APACHE
SubActivity	TOTAL	REGION	REGION	REGION	AGENCY	Tribes	of Arizona	Indian Tribe	AGENCY
TRIBAL GOVERNMENT									
Aid to Tribal Government (TPA)	2,796		299		210		14	0	351
Consolidated Tribal Gov't Program (TPA)	7,750						221	117	
Road Maintenance (TPA)	2								
HUMAN SERVICES									
Social Services (TPA)	7,579		500			229	234		
Indian Child Welfare Act (TPA)	1,390					57		50	
Housing Program (TPA)	281					0			
Human Services Tribal Design (TPA)	0								
TRUST-NATURAL RESOURCES MANAGEMENT									
Natural Resources (TPA)	961					7			327
Agriculture Program (TPA)	3,253			20		169	127	57	
Forestry Program (TPA)	4,845			48		19		-	2,874
Water Resources Program (TPA)	439					223			,-
Wildlife & Parks Program (TPA)	201					2		6	
Energy & Minerals Program (TPA)	491								
TRUST-REAL ESTATE SERVICES									
Trust Services (TPA)	1,041	4		124	144				183
Probate (TPA)	1,476			566	96				100
RES Program (TPA)	3,464			369	274	74	69	93	
EQ Program (TPA)	579			375			-		103
Rights Protection (TPA)	732			730					
PUBLIC SAFETY AND JUSTICE									
Tribal Courts (TPA)	4,199		271			249	129	34	
Fire Protection (TPA)	113					0	123		
COMMUNITY & ECONOMIC DEVELOPMENT									
Job Placement & Training (TPA)	858					89			
Economic Development (TPA)	651					69			
EXECUTIVE DIRECTION AND ADMIN SERVICES									
Executive Direction (TPA)	2,814				215				423
Administrative Services (TPA)	2,052				167				349
	<u> </u>		1						
TOTAL, TPA BASE FUNDING	47,967	4	1,070	2,232	1,107	1,188	793	357	4,611

	1			1		<u> </u>	1	1	1
ACTIVITY	White Mountain	PAPAGO	Tohono O'odham Nation of	SALT RIVER	Fort McDowell Mohave- Apache Indian	Pascua Yaqui Tribe of		SAN CARLOS	San Carlos
SubActivity	Apache Tribe	AGENCY	Arizona	AGENCY	Community	Arizona	PIMA AGENCY	AGENCY	Apache Tribe
TRIBAL GOVERNMENT									
Aid to Tribal Government (TPA)		171		9				50	64
Consolidated Tribal Gov't Program (TPA)						1,534			
Road Maintenance (TPA)									
HUMAN SERVICES									
Social Services (TPA)	844		1,080			1,198			694
Indian Child Welfare Act (TPA)	4		248		51	585			137
Housing Program (TPA)						280			
Human Services Tribal Design (TPA)									
TRUST-NATURAL RESOURCES MANAGEMENT									
Natural Resources (TPA)								0	182
Agriculture Program (TPA)	519		786					6	786
Forestry Program (TPA)	43							_	1,260
Water Resources Program (TPA)	77		112						,
Wildlife & Parks Program (TPA)	82								108
Energy & Minerals Program (TPA)									
TRUST-REAL ESTATE SERVICES									
Trust Services (TPA)							208		
Probate (TPA)	54	203					181		
RES Program (TPA)	56	134	25	114			623	5	189
EQ Program (TPA)	101								
Rights Protection (TPA)									1
PUBLIC SAFETY AND JUSTICE									
Tribal Courts (TPA)	644		438			31			975
Fire Protection (TPA)	109					-		4	
COMMUNITY & ECONOMIC DEVELOPMENT									
Job Placement & Training (TPA)	197								341
Economic Development (TPA)			405						95
EXECUTIVE DIRECTION AND ADMIN SERVICES									
Executive Direction (TPA)		192		287			376	13	
Administrative Services (TPA)		74		207			248	10	
TOTAL, TPA BASE FUNDING	2,730	775	3,094	410	51	3,628	1,636	87	4,833
IOTAL, IPA DASE FUNDING	2,/30	//5	3,094	410	51	3,628	1,636	8/	4,833

		T	T	T	1	1			1
	WESTERN NEVADA	Fallon Paiute- Shoshone	Fort McDermott Paiute- Shoshone	Lovelock	Pyramid Lake	Reno-Sparks	Summit Lake	Walker River	Winnemucca Indian Colony
SubActivity	AGENCY	Tribe	Tribe	Paiute Tribe	Paiute Tribe	Indian Colony	Paiute Tribe	Paiute Tribe	of Nevada
TRIBAL GOVERNMENT									
Aid to Tribal Government (TPA)	430	13	33		4	18	0	3	1
Consolidated Tribal Gov't Program (TPA)		58	35	165	98		154	95	
Road Maintenance (TPA)		0			1			0	
HUMAN SERVICES									
Social Services (TPA)	184	284	184	9	213	107		167	
Indian Child Welfare Act (TPA)							2		30
Housing Program (TPA)		0	0			0			
Human Services Tribal Design (TPA)									
TRUST-NATURAL RESOURCES MANAGEMENT									
Natural Resources (TPA)	370						17		
Agriculture Program (TPA)							2		
Forestry Program (TPA)							_		
Water Resources Program (TPA)					15			12	
Wildlife & Parks Program (TPA)									
Energy & Minerals Program (TPA)		6			24				
TRUST-REAL ESTATE SERVICES									
Trust Services (TPA)	167								
Probate (TPA)	74								
RES Program (TPA)	341								
EQ Program (TPA)									
Rights Protection (TPA)									
PUBLIC SAFETY AND JUSTICE									
Tribal Courts (TPA)	59	78	102	51	185	106		103	
Fire Protection (TPA)									
COMMUNITY & ECONOMIC DEVELOPMENT									
Job Placement & Training (TPA)									
Economic Development (TPA)									
EXECUTIVE DIRECTION AND ADMIN SERVICES									
Executive Direction (TPA)	231								
Administrative Services (TPA)	108								
TOTAL, TPA BASE FUNDING	1,962	441	355	226	540	231	174	382	31

ACTIVITY SubActivity	Yerington Paiute Tribe	Yomba Shoshone Tribe	UINTAH AND OURAY AGENCY	Skull Valley Band of Goshute Tribe	Ute Indian Tribe of The Uintah & Ouray	FORT YUMA AGENCY	Cocopah Indian Tribe	Quechan Tribe of the Fort Yuma Indian Reservation	EASTERN NEVADA AGENCY
TRIBAL GOVERNMENT	raiute iribe	TTIDE	AGLINCT	Gosnate Tribe	Reservation	AGLINCT	iliulali ilibe	Reservation	AGLINCI
Aid to Tribal Government (TPA)	3			131	1		49	118	72
Consolidated Tribal Gov't Program (TPA)	1	134		131	-		13	110	, , ,
Road Maintenance (TPA)		154							
Noda Maintenance (1177)									
HUMAN SERVICES									
Social Services (TPA)	97	2	132	12	274		145	68	98
Indian Child Welfare Act (TPA)				36			58	88	
Housing Program (TPA)	0								
Human Services Tribal Design (TPA)									
TRUST-NATURAL RESOURCES MANAGEMENT									
Natural Resources (TPA)		1							
Agriculture Program (TPA)			267			83			
Forestry Program (TPA)			437						
Water Resources Program (TPA)									
Wildlife & Parks Program (TPA)									
Energy & Minerals Program (TPA)			462						
TRUST-REAL ESTATE SERVICES									
Trust Services (TPA)			126						
Probate (TPA)			88			52			74
RES Program (TPA)			457		16	283			136
EQ Program (TPA)									
Rights Protection (TPA)									
PUBLIC SAFETY AND JUSTICE									
Tribal Courts (TPA)	57	2			193		130		
Fire Protection (TPA)									
COMMUNITY & ECONOMIC DEVELOPMENT									
Job Placement & Training (TPA)	3			2	93		23	66	
Economic Development (TPA)									
EXECUTIVE DIRECTION AND ADMIN SERVICES									
Executive Direction (TPA)			223			198			187
Administrative Services (TPA)			171			108			116
, ,									
TOTAL, TPA BASE FUNDING	160	138	2,364	181	577	723	405	339	683

		1	I	1	1		1	1	
	Te-Moak	Confederated							
	Tribe of	Tribes of the			TRUXTON	Yavapai-			Yavapai-
ACTIVITY	Western	Goshute		Hopi Tribe of	CANON	Apache	Havasupai	Hualapai	Prescott
SubActivity	Shoshone	Reservation	HOPI AGENCY	Arizona	AGENCY	Nation	Tribe	Indian Tribe	Indian Tribe
TRIBAL GOVERNMENT									
Aid to Tribal Government (TPA)	366	96							
Consolidated Tribal Gov't Program (TPA)		53		2,812		415	287	724	133
Road Maintenance (TPA)	0	0		,					
HUMAN SERVICES									
Social Services (TPA)	288	82		33	144	19	4	154	34
Indian Child Welfare Act (TPA)	1	1		19		4	3	9	
Housing Program (TPA)									
Human Services Tribal Design (TPA)									
TRUST-NATURAL RESOURCES MANAGEMENT									
Natural Resources (TPA)	17		26					14	
Agriculture Program (TPA)	0	30			153			97	
Forestry Program (TPA)								162	
Water Resources Program (TPA)									
Wildlife & Parks Program (TPA)								3	
Energy & Minerals Program (TPA)									
TRUST-REAL ESTATE SERVICES									
Trust Services (TPA)			85						
Probate (TPA)			88						
RES Program (TPA)					52				
EQ Program (TPA)									
Rights Protection (TPA)									
PUBLIC SAFETY AND JUSTICE									
Tribal Courts (TPA)	149	28		184					
Fire Protection (TPA)	143	20		104					
The Proceedion (1774)									
COMMUNITY & ECONOMIC DEVELOPMENT									
Job Placement & Training (TPA)	30								
Economic Development (TPA)				82					
EVECUTIVE DIDECTION AND ADMINISTRATION									
EXECUTIVE DIRECTION AND ADMIN SERVICES			242		222				
Executive Direction (TPA)			240		229				
Administrative Services (TPA)			419		211				
TOTAL, TPA BASE FUNDING	851	290	857	3,131	789	437	294	1,162	167

	ı	1	ı	1	T	
A CTIVITY	Tonto-Apache		Kaibab Band		Moapa Band	B
ACTIVITY	Tribe of	PAIUTE	of Paiute	Las Vegas	of Paiute	Paiute Indian
SubActivity	Arizona	AGENCY	Indians	Paiute Indians	Indians	Tribe of Utah
TRIBAL GOVERNMENT						
Aid to Tribal Government (TPA)		289				
Consolidated Tribal Gov't Program (TPA)	153		194	160	187	21
Road Maintenance (TPA)						
HUMAN SERVICES						
Social Services (TPA)	4	48	3	6	8	
Indian Child Welfare Act (TPA)			7			
Housing Program (TPA)						
Human Services Tribal Design (TPA)						
Trainan Services Tribui Besign (177)						
TRUST-NATURAL RESOURCES MANAGEMENT						
Natural Resources (TPA)						
Agriculture Program (TPA)		153				
Forestry Program (TPA)						
Water Resources Program (TPA)						
Wildlife & Parks Program (TPA)						
Energy & Minerals Program (TPA)						
TRUST-REAL ESTATE SERVICES						
Trust Services (TPA)						
Probate (TPA)						
RES Program (TPA)		154				
EQ Program (TPA)						
Rights Protection (TPA)						
PUBLIC SAFETY AND JUSTICE						
Tribal Courts (TPA)						
Fire Protection (TPA)						
COMMUNITY & ECONOMIC DEVELOPMENT						
Job Placement & Training (TPA)		14				
Economic Development (TPA)						
EXECUTIVE DIRECTION AND ADMIN SERVICES						
Executive Direction (TPA)						
Administrative Services (TPA)		70				
TOTAL, TPA BASE FUNDING	157	728	204	166	195	21

A CTIVITY	PACIFIC	DD DACIEIC	DD, TRUST SVC -	CENTRAL	NORTHERN	DALLA CODDINGS	Agua Caliente	SOUTHERN
ACTIVITY	REGION	RD - PACIFIC	PACIFIC	CALIFORNIA	CALIFORNIA	PALM SPRINGS	Band of Cahuilla	CALIFORNIA
SubActivity	TOTAL	REGION	REGION	AGENCY TOTAL	AGENCY TOTAL	AGENCY	Indians	AGENCY TOTAL
TRIBAL GOVERNMENT	4 = 64	200		1.051	257		100	2.170
Aid to Tribal Government (TPA)	4,761	209		1,861	357	54	102	2,178
Consolidated Tribal Gov't Program (TPA)	13,257			8,259	2,383			2,615
Road Maintenance (TPA)	0			0	0			0
HUMAN SERVICES								
Social Services (TPA)	927	560		66	12			288
Indian Child Welfare Act (TPA)	1,769			989	76		0	704
Housing Program (TPA)	0			0	0			0
Human Services Tribal Design (TPA)	26			0	0.2			25
TRUST-NATURAL RESOURCES MANAGEMENT								
Natural Resources (TPA)	327			317	10			0
Agriculture Program (TPA)	20			0	0			20
Forestry Program (TPA)	249	13		80	77			79
Water Resources Program (TPA)	191			0	0			191
Wildlife & Parks Program (TPA)	77			0	0		58	20
Energy & Minerals Program (TPA)	0			0	0			0
TRUST-REAL ESTATE SERVICES								
Trust Services (TPA)	382	123	1	0	8	122		128
Probate (TPA)	739	145	1	248	161	122		184
RES Program (TPA)	2,240	481		605	203	584		367
EQ Program (TPA)	317	85	0.4	149	0	364		82
Rights Protection (TPA)	535	157	0.4	0	129			249
Rights Protection (TPA)	333	157		U	129			249
PUBLIC SAFETY AND JUSTICE								
Tribal Courts (TPA)	0			0.1	0			0
Fire Protection (TPA)	1			0.7	0			0.5
COMMUNITY & ECONOMIC DEVELOPMENT	24			0	24			
Job Placement & Training (TPA)	34			0	34			0
Economic Development (TPA)	0			0	0			0
EXECUTIVE DIRECTION AND ADMIN SERVICES								
Executive Direction (TPA)	588			192	111	143		143
Administrative Services (TPA)	772			253	194	167		158
TOTAL, TPA BASE FUNDING	27,211	1,774	2	13,019	3,755	1,069	159	7,433

		T	_	T					T.
ACTIVITY SubActivity	CENTRAL CALIFORNIA AGENCY	Scotts Valley Band of Pomo Indians	Berry Creek Rancheria of Maidu Indians	Guidiville	Big Sandy Rancheria of Mono Indians	Big Valley Rancheria of Pomo Indians	Buena Vista Rancheria of Me-Wuk Indians	Lytton Rancheria	Cold Springs Rancheria of Mono Indians
SubActivity	AGENCY	indians	ivialdu indians	Rancheria	iviono indians	Pomo indians	indians	Kancheria	iviono indians
TRIBAL GOVERNMENT	000			0			107		
Aid to Tribal Government (TPA)	909	3	110	8 251	104	104	197	102	160
Consolidated Tribal Gov't Program (TPA)		3	116	251	184	184	/	192	160
Road Maintenance (TPA)									
HUMAN SERVICES									
Social Services (TPA)	66								
Indian Child Welfare Act (TPA)			124		36	72			48
Housing Program (TPA)									
Human Services Tribal Design (TPA)				0					
TRUST-NATURAL RESOURCES MANAGEMENT									
Natural Resources (TPA)	98								
Agriculture Program (TPA)									
Forestry Program (TPA)	78								
Water Resources Program (TPA)									
Wildlife & Parks Program (TPA)									
Energy & Minerals Program (TPA)									
TRUST-REAL ESTATE SERVICES									
Trust Services (TPA)									
Probate (TPA)	248								
RES Program (TPA)	520								
EQ Program (TPA)	149								
Rights Protection (TPA)									
PUBLIC SAFETY AND JUSTICE									
Tribal Courts (TPA)	0								
Fire Protection (TPA)									
COMMUNITY & ECONOMIC DEVELOPMENT									
Job Placement & Training (TPA)									
Economic Development (TPA)									
Economic Development (11 A)									
EXECUTIVE DIRECTION AND ADMIN SERVICES									
Executive Direction (TPA)	192								
Administrative Services (TPA)	253								
TOTAL, TPA BASE FUNDING	2,513	3	239	259	220	256	204	192	208

		ı	1	ı		ı	ı	ı	1
	Cachil DeHe								
	Band of					Grindstone			
	Wintun	Cortina				Rancheria of			Jackson
	Indians-	Rancheria of	Cloverdale	Robinson	Enterprise	Wintun-		Hopland Band	
ACTIVITY	Colusa	Wintun	Rancheria of	Rancheria of	Rancheria of	Wailaki	Benton Paiute		Me-Wuk
SubActivity	Rancheria	Indians	Pomo Indians	Pomo Indians	Maidu Indians	Indians	Reservation	Indians	Indians
TRIBAL GOVERNMENT									
Aid to Tribal Government (TPA)									
Consolidated Tribal Gov't Program (TPA)	180	204	200	167	195	188	211	3	164
Road Maintenance (TPA)									
HUMAN SERVICES									
Social Services (TPA)									
Indian Child Welfare Act (TPA)	28		50	66		29	0		
Housing Program (TPA)			1	30					
Human Services Tribal Design (TPA)									
TRUST-NATURAL RESOURCES MANAGEMENT									
Natural Resources (TPA)									
Agriculture Program (TPA)									
Forestry Program (TPA)									
Water Resources Program (TPA)									
Wildlife & Parks Program (TPA)									
Energy & Minerals Program (TPA)									
TRUST-REAL ESTATE SERVICES									
Trust Services (TPA)									
Probate (TPA)									
RES Program (TPA)									
EQ Program (TPA)									
Rights Protection (TPA)									
PUBLIC SAFETY AND JUSTICE									
Tribal Courts (TPA)									
Fire Protection (TPA)									
COMMUNITY & ECONOMIC DEVELOPMENT									
Job Placement & Training (TPA)									
Economic Development (TPA)									
Economic Development (11 A)									
EXECUTIVE DIRECTION AND ADMIN SERVICES									
Executive Direction (TPA)									
Administrative Services (TPA)									
TOTAL, TPA BASE FUNDING	209	204	250	233	195	218	211	3	164

Chicken Ranch   Ranc			1	I	<u> </u>		I	1		
TRIBAL GOVERNMENT ALIA TO TRIBA GOVER PROGRAM (TPA) Consolidated Tribal Gov't Program (TPA) AGO Maintenance (TPA)  HUMAN SERVICES SOCIAI Services (TPA) Indian Child Welfare Act (TPA) HUMAN SERVICES  TRUST-NATURAL RESOURCES MANAGEMENT Natural Resources (TPA) Agriculture Program (TPA) Forestry Program (TPA) Wildlife & Parks Program (TPA) Wildlife & Parks Program (TPA) FRIST-REAL ESTATE SERVICES Trust Services (TPA) RES Program (TPA) RESURCES (TPA) RES Program (TPA) Probate (TPA) RES Program (TPA		Ranch Rancheria of Me-Wuk	Laytonville	Independence Indian Community of	Band of Pomo	Rancheria of	Miwok	Paiute of	Tribe-Chico	Band of Nomlaki
Aid to Tribal Government (TPA)   208   216   202   208   173   187   218   229   201	,	Indians	Rancheria	Paiute Indians	Indians	Pomo Indians	Indians	Owens Valley	Rancheria	Indians
Consolidated Tribal Gov't Program (TPA)   208   216   202   208   173   187   218   239   201										
Road Maintenance (TPA)  HUMAN SERVICES Social Services (TPA) Indian Child Welfare Act (TPA)  HUMAN SERVICES  Social Services (TPA) Housing Program (TPA) Human Services Tribal Design (TPA)  TRUST-NATURAL RESOURCES MANAGEMENT Natural Resources (TPA) Agriculture Program (TPA) Forestry Program (TPA) Water Resources Program (TPA) Water Resources Program (TPA) Energy & Minerals Program (TPA) Energy & Minerals Program (TPA)  TRUST-REAL ESTATE SERVICES Trust Services (TPA) Probate (TPA) RES Program (TPA) RES Program (TPA) RES Program (TPA) RES Program (TPA) RES Protection (TPA) Rights Protection (TPA) Rights Protection (TPA) Rights Protection (TPA) Fire Protection (TPA) Fire Protection (TPA) Fire Protection (TPA)  COMMUNITY & ECONOMIC DEVELOPMENT Job Placement & Training (TPA) EXECUTIVE DIRECTION AND ADMIN SERVICES Executive Direction (TPA)  EXECUTIVE DIRECTION AND ADMIN SERVICES Executive Direction (TPA) Administrative Services (TPA)	` '									
HUMAN SERVICES Social Services (TPA) Indian Child Weifare Act (TPA) Human Services Tribal Design (TPA) Human Services Tribal Design (TPA)  TRUST-NATURAL RESOURCES MANAGEMENT Natural Resources (TPA) Agriculture Program (TPA) Forestry Program (TPA) Forestry Program (TPA) Wildlife & Parks Program (TPA) Energy & Minerals Program (TPA) Energy & Minerals Program (TPA)  TRUST-REAL ESTATE SERVICES Trust Services (TPA) Probate (TPA) ESP Program (TPA) EQ Program (TPA)  EQ Program (TPA)  Rights Protection (TPA) Rights Protection (TPA)  Rights Protection (TPA)  COMMUNITY & ECONOMIC DEVELOPMENT Job Placement & Training (TPA)  EXECUTIVE DIRECTION AND ADMIN SERVICES Executive Direction (TPA)  EXECUTIVE DIRECTION AND ADMIN SERVICES Executive Direction (TPA)  EXECUTIVE DIRECTION AND ADMIN SERVICES Executive Direction (TPA) Administrative Services (TPA)	9 , ,	208	216	202	208	173	187	218	239	201
Social Services (TPA) Indian Child Welfare Act (TPA) Housing Program (TPA) Human Services Tribal Design (TPA)  TRUST-NATURAL RESOURCES MANAGEMENT Natural Resources (PPA) Agriculture Program (TPA) Forestry Program (TPA) Water Resources Program (TPA) Water Resources Program (TPA) Water Resources Program (TPA) Energy & Minerals Program (TPA)  TRUST-REAL ESTATE SERVICES Trust Services (TPA) Probate (TPA) BES Program (TPA) BES	Road Maintenance (TPA)									
Indian Child Welfare Act (TPA) Housing Program (TPA) Human Services Tribal Design (TPA)  TRUST-NATURAL RESOURCES MANAGEMENT Natural Resources (TPA) Agriculture Program (TPA) Water Resources Program (TPA) Water Resources Program (TPA) Energy & Minerals Program (TPA)  TRUST-REAL ESTATE SERVICES Trust Services (TPA) Probate (TPA) RES Program (TPA) RES Program (TPA)  FOOgram (TPA) RES Program (TPA) Probate (TPA) Protection (TPA) RES Program (TPA) Fire Protection (TPA)  COMMUNITY & ECONOMIC DEVELOPMENT Job Placement & Training (TPA) EECONOMIC Development (TPA)	HUMAN SERVICES									
Housing Program (TPA) Human Services Tribal Design (TPA) Human Services Tribal Design (TPA)  TRUST-NATURAL RESOURCES MANAGEMENT Natural Resources (TPA) Agriculture Program (TPA) Agriculture Program (TPA)  Wildlife & Parks Program (TPA) Wildlife & Parks Program (TPA)  Energy & Minerals Program (TPA)  TRUST-REAL ESTATE SERVICES Trust Services (TPA) Probate (TPA) RES Program (TPA) EQ Program (TPA) EQ Program (TPA) RISP Protection (TPA) Rights Protection (TPA)  PUBLIC SAFETY AND JUSTICE Tribal Courts (TPA) Fire Protection (TPA) Fire Protection (TPA)  ECOMMUNITY & ECONOMIC DEVELOPMENT Job Placement & Training (TPA) Economic Development (TPA) EXECUTIVE DIRECTION AND ADMIN SERVICES EXecutive Direction (TPA)  EXECUTIVE DIRECTION AND ADMIN SERVICES	Social Services (TPA)									
Human Services Tribal Design (TPA)  TRUST-NATURAL RESOURCES MANAGEMENT Natural Resources (TPA) Agriculture Program (TPA) Forestry Program (TPA) Forestry Program (TPA) Water Resources Program (TPA) Water Resources Program (TPA) Wildlife & Parks Program (TPA) Energy & Minerals Program (TPA)  TRUST-REAL ESTATE SERVICES Trust Services (TPA) Probate (TPA) RES Program (TPA) EQ Program (TPA) RIGHS Program (TPA) RIGHS Protection (TPA) RIGHS Protection (TPA)  PUBLIC SAFETY AND JUSTICE Tribal Courts (TPA) Fire Protection (TPA)  COMMUNITY & ECONOMIC DEVELOPMENT Job Placement & Training (TPA) Economic Development (TPA)  EXECUTIVE DIRECTION AND ADMIN SERVICES Executive Direction (TPA)  EXECUTIVE DIRECTION AND ADMIN SERVICES Executive Direction (TPA)  Administrative Services (TPA)	Indian Child Welfare Act (TPA)		3			56	18	0		
Natural Resources (TPA) Agriculture Program (TPA) Agriculture Program (TPA) Forestry Program (TPA) Water Resources Program (TPA) Widlidife & Parks Program (TPA) Energy & Minerals Program (TPA)  Executive Direction (TPA)  Administrative Services (TPA)	Housing Program (TPA)									
Natural Resources (TPA) Agriculture Program (TPA) Porestry Program (TPA) Water Resources Program (TPA) Widlidife & Parks Program (TPA) Energy & Minerals Program (TPA)  Energy & Minerals Program (TPA	Human Services Tribal Design (TPA)									
Agriculture Program (TPA) Forestry Program (TPA) Water Resources Program (TPA) Wildlife & Parks Program (TPA) Energy & Minerals Program (TPA)  TRUST-REAL ESTATE SERVICES Trust Services (TPA) Probate (TPA) RES Program (TPA) RES Program (TPA) Rights Protection (TPA) Rights Protection (TPA) PUBLIC SAFETY AND JUSTICE Tribal Courts (TPA) Fire Protection (TPA)  COMMUNITY & ECONOMIC DEVELOPMENT Job Placement & Training (TPA) EXECUTIVE DIRECTION AND ADMIN SERVICES EXECUTIVE DIRECTION (TPA)  EXECUTIVE DIRECTION AND ADMIN SERVICES EXECUTIVE DIRECTION (TPA)  Administrative Services (TPA)	TRUST-NATURAL RESOURCES MANAGEMENT									
Agriculture Program (TPA) Forestry Program (TPA) Water Resources Program (TPA) Wildlife & Parks Program (TPA) Energy & Minerals Program (TPA)  TRUST-REAL ESTATE SERVICES Trust Services (TPA) Probate (TPA) RES Program (TPA) RES Program (TPA) Rights Protection (TPA) Rights Protection (TPA) PUBLIC SAFETY AND JUSTICE Tribal Courts (TPA) Fire Protection (TPA)  COMMUNITY & ECONOMIC DEVELOPMENT Job Placement & Training (TPA) EXECUTIVE DIRECTION AND ADMIN SERVICES EXECUTIVE DIRECTION (TPA)  EXECUTIVE DIRECTION AND ADMIN SERVICES EXECUTIVE DIRECTION (TPA)  Administrative Services (TPA)	Natural Resources (TPA)									
Forestry Program (TPA)  Water Resources Program (TPA)  Wildlife & Parks Program (TPA)  Energy & Minerals Program (TPA)  TRUST-REAL ESTATE SERVICES  Trust Services (TPA)  RES Program (TPA)  EQ Program (TPA)  RES Program (TPA)  Rights Protection (TPA)  PUBLIC SAFETY AND JUSTICE  Tribal Courts (TPA)  Fire Protection (TPA)  COMMUNITY & ECONOMIC DEVELOPMENT  Job Placement & Training (TPA)  Economic Development (TPA)  EXECUTIVE DIRECTION AND ADMIN SERVICES	, ,									
Water Resources Program (TPA) Wildlife & Parks Program (TPA) Energy & Minerals Program (TPA)  TRUST-REAL ESTATE SERVICES Trust Services (TPA) Probate (TPA) RES Program (TPA) RES Program (TPA) RES Program (TPA) Rights Protection (TPA) Rights Protection (TPA) PUBLIC SAFETY AND JUSTICE Tribal Courts (TPA) Fire Protection (TPA) COMMUNITY & ECONOMIC DEVELOPMENT Job Placement & Training (TPA) Economic Development (TPA) EXECUTIVE DIRECTION AND ADMIN SERVICES Executive Direction (TPA)  Administrative Services (TPA)  I COMMINITY SERVICES (TPA)  EXECUTIVE DIRECTION AND ADMIN SERVICES Executive Direction (TPA)  Administrative Services (TPA)										
Wildlife & Parks Program (TPA) Energy & Minerals Program (TPA)  TRUST-REAL ESTATE SERVICES Trust Services (TPA) Probate (TPA) RES Program (TPA) EQ Program (TPA) Rights Protection (TPA)  PUBLIC SAFETY AND JUSTICE Tribal Courts (TPA) Fire Protection (TPA)  COMMUNITY & ECONOMIC DEVELOPMENT Job Placement & Training (TPA) Exconmic Development (TPA)  EXECUTIVE DIRECTION AND ADMIN SERVICES Executive Direction (TPA)  Administrative Services (TPA)	Water Resources Program (TPA)									
TRUST-REAL ESTATE SERVICES Trust Services (TPA) Probate (TPA) RES Program (TPA) EQ Program (TPA) Rights Protection (TPA)  PUBLIC SAFETY AND JUSTICE Tribal Courts (TPA) Fire Protection (TPA)  COMMUNITY & ECONOMIC DEVELOPMENT Job Placement & Training (TPA) Economic Development (TPA)  EXECUTIVE DIRECTION AND ADMIN SERVICES Executive Direction (TPA)  Administrative Services (TPA)										
Trust Services (TPA) Probate (TPA) RES Program (TPA) RES Program (TPA) EQ Program (TPA) Rights Protection (TPA)  PUBLIC SAFETY AND JUSTICE Tribal Courts (TPA) Fire Protection (TPA)  COMMUNITY & ECONOMIC DEVELOPMENT Job Placement & Training (TPA) Economic Development (TPA)  EXECUTIVE DIRECTION AND ADMIN SERVICES Executive Direction (TPA)  Administrative Services (TPA)	Energy & Minerals Program (TPA)									
Trust Services (TPA) Probate (TPA) RES Program (TPA) RES Program (TPA) EQ Program (TPA) Rights Protection (TPA)  PUBLIC SAFETY AND JUSTICE Tribal Courts (TPA) Fire Protection (TPA)  COMMUNITY & ECONOMIC DEVELOPMENT Job Placement & Training (TPA) Economic Development (TPA)  EXECUTIVE DIRECTION AND ADMIN SERVICES Executive Direction (TPA)  Administrative Services (TPA)	TRUST-REAL ESTATE SERVICES									
Probate (TPA) RES Program (TPA) EQ Program (TPA) Rights Protection (TPA)  PUBLIC SAFETY AND JUSTICE Tribal Courts (TPA) Fire Protection (TPA)  COMMUNITY & ECONOMIC DEVELOPMENT Job Placement & Training (TPA) Economic Development (TPA)  EXECUTIVE DIRECTION AND ADMIN SERVICES Executive Direction (TPA)  Administrative Services (TPA)	Trust Services (TPA)									
RES Program (TPA) EQ Program (TPA) Rights Protection (TPA)  PUBLIC SAFETY AND JUSTICE Tribal Courts (TPA) Fire Protection (TPA)  COMMUNITY & ECONOMIC DEVELOPMENT Job Placement & Training (TPA) Economic Development (TPA)  EXECUTIVE DIRECTION AND ADMIN SERVICES Executive Direction (TPA)  Administrative Services (TPA)										
EQ Program (TPA) Rights Protection (TPA)  PUBLIC SAFETY AND JUSTICE Tribal Courts (TPA) Fire Protection (TPA)  COMMUNITY & ECONOMIC DEVELOPMENT Job Placement & Training (TPA) Economic Development (TPA)  EXECUTIVE DIRECTION AND ADMIN SERVICES Executive Direction (TPA)  Administrative Services (TPA)	` '									
Rights Protection (TPA)  PUBLIC SAFETY AND JUSTICE  Tribal Courts (TPA)  Fire Protection (TPA)  COMMUNITY & ECONOMIC DEVELOPMENT  Job Placement & Training (TPA)  Economic Development (TPA)  EXECUTIVE DIRECTION AND ADMIN SERVICES  Executive Direction (TPA)  Administrative Services (TPA)										
Tribal Courts (TPA)  Fire Protection (TPA)  COMMUNITY & ECONOMIC DEVELOPMENT  Job Placement & Training (TPA)  Economic Development (TPA)  EXECUTIVE DIRECTION AND ADMIN SERVICES  Executive Direction (TPA)  Administrative Services (TPA)										
Tribal Courts (TPA)  Fire Protection (TPA)  COMMUNITY & ECONOMIC DEVELOPMENT  Job Placement & Training (TPA)  Economic Development (TPA)  EXECUTIVE DIRECTION AND ADMIN SERVICES  Executive Direction (TPA)  Administrative Services (TPA)	PUBLIC SAFETY AND JUSTICE									
Fire Protection (TPA)  COMMUNITY & ECONOMIC DEVELOPMENT  Job Placement & Training (TPA)  Economic Development (TPA)  EXECUTIVE DIRECTION AND ADMIN SERVICES  Executive Direction (TPA)  Administrative Services (TPA)										
Job Placement & Training (TPA)  Economic Development (TPA)  EXECUTIVE DIRECTION AND ADMIN SERVICES  Executive Direction (TPA)  Administrative Services (TPA)										
Job Placement & Training (TPA)  Economic Development (TPA)  EXECUTIVE DIRECTION AND ADMIN SERVICES  Executive Direction (TPA)  Administrative Services (TPA)	COMMUNITY & ECONOMIC DEVELOPMENT									
EXECUTIVE DIRECTION AND ADMIN SERVICES Executive Direction (TPA) Administrative Services (TPA)										
Executive Direction (TPA) Administrative Services (TPA)										
Executive Direction (TPA) Administrative Services (TPA)	EXECUTIVE DIRECTION AND ADMIN SERVICES									
Administrative Services (TPA)										
TOTAL TRA PASS FUNDING 300 310 300 300 300 300 300 300 300										
	TOTAL, TPA BASE FUNDING	208	219	202	208	228	206	218	239	201

ACTIVITY SubActivity	Picayune Rancheria of Chukchansi Indians	Potter Valley Tribe	Redwood Valley Reservation of Pomo Indians	Round Valley Indian Tribes	Rumsey Rancheria of Wintun Indians	Santa Rosa Rancheria	Greenville Rancheria of Maidu Indians	Shingle Springs Band of Miwok Indians	Kashia Band of Pomo Indians of the Stewarts Point Rancheria
TRIBAL GOVERNMENT									
Aid to Tribal Government (TPA)					192	167		212	
Consolidated Tribal Gov't Program (TPA)	206	218	201	153			172	4	
Road Maintenance (TPA)									
HUMAN SERVICES									
Social Services (TPA)									
Indian Child Welfare Act (TPA)	79		26	68		5	56		36
Housing Program (TPA)									
Human Services Tribal Design (TPA)									
TRUST-NATURAL RESOURCES MANAGEMENT									
Natural Resources (TPA)				219					
Agriculture Program (TPA)									
Forestry Program (TPA)									
Water Resources Program (TPA)									
Wildlife & Parks Program (TPA)									
Energy & Minerals Program (TPA)									
TRUST-REAL ESTATE SERVICES									
Trust Services (TPA)									
Probate (TPA)									
RES Program (TPA)				84					
EQ Program (TPA)									
Rights Protection (TPA)									
PUBLIC SAFETY AND JUSTICE									
Tribal Courts (TPA)									
Fire Protection (TPA)	1								
COMMUNITY & ECONOMIC DEVELOPMENT									
Job Placement & Training (TPA)									
Economic Development (TPA)									
EXECUTIVE DIRECTION AND ADMIN SERVICES									
Executive Direction (TPA)									
Administrative Services (TPA)									
TOTAL, TPA BASE FUNDING	286	218	228	525	192	172	228	216	36

	1	ı	ı	ı	ı	1	1	1	1
ACTIVITY SubActivity	Table Mountain Rancheria	Tule River Indian Tribe	Paiute- Shoshone of the Lone Pine Reservation	Mooretown Rancheria of Maidu Indians	California Valley Miwok Tribe	Sherwood Valley Rancheria of Pomo Indians	Tejon Indian Tribe	Elem Indian Colony of Pomo Indians	Tuolumne Band of Me- Wuk Indians
SubActivity	Kancheria	indian Tribe	Reservation	Maidu indians	Tribe	Pomo indians	Tribe	Pomo indians	wuk indians
TRIBAL GOVERNMENT									
Aid to Tribal Government (TPA)	407		202	276	242	2	462	245	476
Consolidated Tribal Gov't Program (TPA)	197	414	203	276	212	3	163	215	176
Road Maintenance (TPA)									
HUMAN SERVICES									
Social Services (TPA)									
Indian Child Welfare Act (TPA)		6	5	76					65
Housing Program (TPA)									
Human Services Tribal Design (TPA)									
TRUST-NATURAL RESOURCES MANAGEMENT									
Natural Resources (TPA)									
Agriculture Program (TPA)									
Forestry Program (TPA)		1							
Water Resources Program (TPA)									
Wildlife & Parks Program (TPA)									
Energy & Minerals Program (TPA)									
TRUST-REAL ESTATE SERVICES									
Trust Services (TPA)									
Probate (TPA)									
RES Program (TPA)									
EQ Program (TPA)									
Rights Protection (TPA)									
PUBLIC SAFETY AND JUSTICE									
Tribal Courts (TPA)									
Fire Protection (TPA)									
COMMUNITY & ECONOMIC DEVELOPMENT									
Job Placement & Training (TPA)									
Economic Development (TPA)									
EXECUTIVE DIRECTION AND ADMIN SERVICES									
Executive Direction (TPA)									
Administrative Services (TPA)									
TOTAL, TPA BASE FUNDING	197	422	208	353	212	3	163	215	241

ACTIVITY SubActivity	Wilton Miwok Rancheria	Habematolel Pomo of Upper Lake	United Auburn Indian Community	Coyote Valley Band of Pomo Indians		Death Valley Timbi-Sha Shoshone Band
TRIBAL GOVERNMENT		- pp-0: =0::0	,		,	
Aid to Tribal Government (TPA)			175			
Consolidated Tribal Gov't Program (TPA)	171	176	2.0	231	212	195
Road Maintenance (TPA)						
HUMAN SERVICES						
Social Services (TPA)						
Indian Child Welfare Act (TPA)	3	23				10
Housing Program (TPA)						
Human Services Tribal Design (TPA)						
TRUST-NATURAL RESOURCES MANAGEMENT						
Natural Resources (TPA)						
Agriculture Program (TPA)						
Forestry Program (TPA)						
Water Resources Program (TPA)						
Wildlife & Parks Program (TPA)						
Energy & Minerals Program (TPA)						
TRUST-REAL ESTATE SERVICES						
Trust Services (TPA)						
Probate (TPA)						
RES Program (TPA)						
EQ Program (TPA)						
Rights Protection (TPA)						
PUBLIC SAFETY AND JUSTICE						
Tribal Courts (TPA)						
Fire Protection (TPA)						
COMMUNITY & ECONOMIC DEVELOPMENT						
Job Placement & Training (TPA)						
Economic Development (TPA)						
EXECUTIVE DIRECTION AND ADMIN SERVICES						
Executive Direction (TPA)						
Administrative Services (TPA)						
TOTAL, TPA BASE FUNDING	175	198	175	231	212	205

ACTIVITY	NORTHERN CALIFORNIA	Alturas Indian Rancheria		Pit River Tribe	Big Lagoon	Resighini Rancheria	Blue Lake Rancheria	Elk Valley Rancheria	Bear River Band of Rohnerville Rancheria
SubActivity TRIBAL GOVERNMENT	AGENCY	Kancheria	Reservation	Pit River Tribe	Kancheria	Kancheria	Kancheria	Kancheria	Kancheria
	350				7				
Aid to Tribal Government (TPA)  Consolidated Tribal Gov't Program (TPA)	350	206	259	210	226	221	253	3	285
		206	259	210	220	221	253	3	285
Road Maintenance (TPA)									
HUMAN SERVICES									
Social Services (TPA)			0		1	1	1		6
Indian Child Welfare Act (TPA)			9	15	6	4	2		10
Housing Program (TPA)									
Human Services Tribal Design (TPA)					0				
TRUST-NATURAL RESOURCES MANAGEMENT									
Natural Resources (TPA)	10								
Agriculture Program (TPA)									
Forestry Program (TPA)	77								
Water Resources Program (TPA)									
Wildlife & Parks Program (TPA)									
Energy & Minerals Program (TPA)									
TRUST-REAL ESTATE SERVICES									
Trust Services (TPA)	8								
Probate (TPA)	161								
RES Program (TPA)	203								
EQ Program (TPA)									
Rights Protection (TPA)	129								
PUBLIC SAFETY AND JUSTICE									
Tribal Courts (TPA)									
Fire Protection (TPA)					0				
COMMUNITY & ECONOMIC DEVELOPMENT									
Job Placement & Training (TPA)	34								
Economic Development (TPA)									
EXECUTIVE DIRECTION AND ADMIN SERVICES									
Executive Direction (TPA)	111								
Administrative Services (TPA)	194								
		1 -	1	<u> </u>	1		<u> </u>		<u> </u>
TOTAL, TPA BASE FUNDING	1,277	206	268	226	240	226	256	3	301

			•	1
			Cher-Ae	
			Heights Indian	
	Quartz Valley		Community of	
ACTIVITY	Indian		Trinidad	Cedarville
SubActivity	Community	Wiyott Tribe	Rancheria	Rancheria
TRIBAL GOVERNMENT				
Aid to Tribal Government (TPA)				
Consolidated Tribal Gov't Program (TPA)	271	228	3	218
Road Maintenance (TPA)				
HUMAN SERVICES				
Social Services (TPA)	2	1		1
Indian Child Welfare Act (TPA)	8	7		16
Housing Program (TPA)				
Human Services Tribal Design (TPA)				
TRUST-NATURAL RESOURCES MANAGEMENT				
Natural Resources (TPA)				
Agriculture Program (TPA)				
Forestry Program (TPA)				
Water Resources Program (TPA)				
Wildlife & Parks Program (TPA)				
Energy & Minerals Program (TPA)				
TRUST-REAL ESTATE SERVICES				
Trust Services (TPA)				
Probate (TPA)				
RES Program (TPA)				
EQ Program (TPA)				
Rights Protection (TPA)				
PUBLIC SAFETY AND JUSTICE				
Tribal Courts (TPA)				
Fire Protection (TPA)				
,				
COMMUNITY & ECONOMIC DEVELOPMENT				
Job Placement & Training (TPA)				
Economic Development (TPA)				
EVECUTIVE DIRECTION AND ADMIN SERVICES				
EXECUTIVE DIRECTION AND ADMIN SERVICES				
Executive Direction (TPA)				
Administrative Services (TPA)				
TOTAL, TPA BASE FUNDING	281	235	3	235
<u> </u>			·	

ACTIVITY	SOUTHERN CALIFORNIA	Augustine Band of Cahuilla	Cabazon Band of Mission	Cahuilla Band	Campo Band		Barona Band	Ingia Cosmit	lowul Indian	La Jolla Band of Luiseno Mission
	AGENCY	Indians	Indians	Indians	Indians	Diegueno Indians	Indians	Inaja-Cosmit	Village	
SubActivity TRIBAL GOVERNMENT	AGENCY	inuians	inulans	indians	indians	inuians	inuians	Reservation	village	Indians
	581		23		172	1.41		168		
Aid to Tribal Government (TPA)  Consolidated Tribal Gov't Program (TPA)	201	189	23	173	1/2	141	146	108	193	217
		189		1/3			140		193	217
Road Maintenance (TPA)										
HUMAN SERVICES										
Social Services (TPA)	283		5							
Indian Child Welfare Act (TPA)	203			35	26	5	26	30	9	3
Housing Program (TPA)				33	20		20	30		
Human Services Tribal Design (TPA)	25									
Transactivities Tribal Besign (1174)	23									
TRUST-NATURAL RESOURCES MANAGEMENT										
Natural Resources (TPA)										
Agriculture Program (TPA)	20									
Forestry Program (TPA)	77		2							
Water Resources Program (TPA)	87		2							
Wildlife & Parks Program (TPA)	20									
Energy & Minerals Program (TPA)										
TRUST-REAL ESTATE SERVICES										
Trust Services (TPA)	128									
Probate (TPA)	184									
RES Program (TPA)	361		6							
Alaskan Native Programs (TPA)										
Rights Protection (TPA)	246		3							
PUBLIC SAFETY AND JUSTICE										
Tribal Courts (TPA)										
Fire Protection (TPA)										
COMMUNITY & ECONOMIC DEVELOPMENT										
Job Placement & Training (TPA)										
Economic Development (TPA)										
EXECUTIVE DIRECTION AND ADMIN SERVICES										
Executive Direction (TPA)	140		4							
Administrative Services (TPA)	153		5							
		<u> </u>			<u> </u>	<u> </u>				
TOTAL, TPA BASE FUNDING	2,384	189	53	208	198	146	172	199	203	220

ACTIVITY SubActivity	La Posta Band of Diegueno Mission Indians	Los Coyotes Band of Cahuilla & Cupeno Indians	Mesa Grande Band of Mission Indians	Pala Band of Mission Indians	Pauma Band of Luiseno Mission Indians	Pechanga Band of Mission Indians	Rincon Band of Mission Indians	San Manuel Band of Mission Indians	San Pasqual Band of Diegueno Mission Indians	Santa Rosa Band of Cahuilla Indians
TRIBAL GOVERNMENT										
Aid to Tribal Government (TPA)		183	186		183		180			170
Consolidated Tribal Gov't Program (TPA)	172			3		88		131	141	
Road Maintenance (TPA)										
HUMAN SERVICES										
Social Services (TPA)										
Indian Child Welfare Act (TPA)	11	30	15		31	53	48	46	31	26
Housing Program (TPA)										
Human Services Tribal Design (TPA)										
TRUST-NATURAL RESOURCES MANAGEMENT										
Natural Resources (TPA)										
Agriculture Program (TPA)										
Forestry Program (TPA)										
Water Resources Program (TPA)						102				
Wildlife & Parks Program (TPA)										
Energy & Minerals Program (TPA)										
TRUST-REAL ESTATE SERVICES										
Trust Services (TPA)										
Probate (TPA)										
RES Program (TPA)										
Alaskan Native Programs (TPA)										
Rights Protection (TPA)										
PUBLIC SAFETY AND JUSTICE										
Tribal Courts (TPA)										
Fire Protection (TPA)										
COMMUNITY & ECONOMIC DEVELOPMENT										
Job Placement & Training (TPA)										
Economic Development (TPA)										
EXECUTIVE DIRECTION AND ADMIN SERVICES										
Executive Direction (TPA)										
Administrative Services (TPA)										
, ,										
TOTAL, TPA BASE FUNDING	182	214	201	3	214	243	228	177	172	196

	Canta Vinas	I	I	I	Т			
	Santa Ynez			C Band	Torres-		T N.	
	Band of			Sycuan Band	Martinez	Ramona	Twenty Nine	
	Chumash		Soboba Band	of the	Desert	Band of	Palms Band	Viejas Band
ACTIVITY	Mission	of Santa	of Luiseno	Kumeyaay	Cahuilla	Mission	of Mission	of Mission
SubActivity	Indians	Ysabel	Indians	Nation	Indians	Indians	Indians	Indians
TRIBAL GOVERNMENT								
Aid to Tribal Government (TPA)		0	189					
Consolidated Tribal Gov't Program (TPA)	177	184	3	139	205	171	163	119
Road Maintenance (TPA)								
HUMAN SERVICES								
Social Services (TPA)								
Indian Child Welfare Act (TPA)	43	57	57	34	26		31	31
Housing Program (TPA)								
Human Services Tribal Design (TPA)								
TRUST-NATURAL RESOURCES MANAGEMENT								
Natural Resources (TPA)								
Agriculture Program (TPA)								
Forestry Program (TPA)								
Water Resources Program (TPA)								
Wildlife & Parks Program (TPA)								
Energy & Minerals Program (TPA)								
TRUST-REAL ESTATE SERVICES								
Trust Services (TPA)								
Probate (TPA)								
RES Program (TPA)								
Alaskan Native Programs (TPA)								
Rights Protection (TPA)								
PUBLIC SAFETY AND JUSTICE								
Tribal Courts (TPA)								
Fire Protection (TPA)			1					
COMMUNITY & ECONOMIC DEVELOPMENT								
Job Placement & Training (TPA)								
Economic Development (TPA)								
EXECUTIVE DIRECTION AND ADMIN SERVICES								
Executive Direction (TPA)								
Administrative Services (TPA)								
TOTAL, TPA BASE FUNDING	220	241	250	174	231	171	193	150

ACTIVITY SubActivity RIBAL GOVERNMENT	SOUTHWEST REGION TOTAL	RD - SOUTHWEST REGION	SVC - SOUTHWEST	SVC -	SOUTHERN				
SubActivity			ISOUTHWEST		I		l	L	L
,	TOTAL	IREGION		SOUTHWEST	PUEBLOS	Pueblo of	Pueblo of	Pueblo of	Pueblo of San
RIBAL GOVERNMENT		INEGION	REGION	REGION	AGENCY	Acoma	Isleta	Sandia	Felipe
Aid to Tribal Government (TPA)	1,817		73		351		173	0	0
Consolidated Tribal Gov't Program (TPA)	5,400					566		405	545
Road Maintenance (TPA)	4						1		
HUMAN SERVICES									
Social Services (TPA)	4,768		354		210	134	216		140
Indian Child Welfare Act (TPA)	1,266					95	83	45	15
Housing Program (TPA)	281								
Human Services Tribal Design (TPA)	14								
RUST-NATURAL RESOURCES MANAGEMENT									
Natural Resources (TPA)	607			403	148				
Agriculture Program (TPA)	2,802	0			254	212			64
Forestry Program (TPA)	2,780			325	177	94			
Water Resources Program (TPA)	131					0			
Wildlife & Parks Program (TPA)	455				80				1
Energy & Minerals Program (TPA)	48			48					
RUST-REAL ESTATE SERVICES									
Trust Services (TPA)	593	0		488					
Probate (TPA)	307	-		236					
RES Program (TPA)	1,796			129	270	24			
Alaskan Native Programs (TPA)	0								
Rights Protection (TPA)	1,393			1,277					
PUBLIC SAFETY AND JUSTICE									
Tribal Courts (TPA)	2,607		250				119		
Fire Protection (TPA)	24								
COMMUNITY & ECONOMIC DEVELOPMENT									
Job Placement & Training (TPA)	420				224				
Economic Development (TPA)	160								
EXECUTIVE DIRECTION AND ADMIN SERVICES									
Executive Direction (TPA)	1,401	119			222				
Administrative Services (TPA)	1,665	167			386				
OTAL, TPA BASE FUNDING	30,814	286	677	2,906	2,398	1,125	593	450	764

		Pueblo of				NORTHERN			
ACTIVITY	Pueblo of	Santo		LAGUNA	Pueblo of	PUEBLOS	Pueblo of	Pueblo of	Pueblo of
SubActivity	Santa Ana	Domingo	Pueblo of Zia	AGENCY	Laguna	AGENCY	Nambe	Picuris	Pojoaque
TRIBAL GOVERNMENT		. 0							.,,,,,,,,,,,,,,,,,,,,,,,,,,,,,,,,,,,,,,
Aid to Tribal Government (TPA)	54	0	77		81	88	0	0	0
Consolidated Tribal Gov't Program (TPA)		337			619		231	175	223
Road Maintenance (TPA)									
HUMAN SERVICES									
Social Services (TPA)		261	59		21	209			
Indian Child Welfare Act (TPA)	60	89	57				55	38	38
Housing Program (TPA)									
Human Services Tribal Design (TPA)									
TRUST-NATURAL RESOURCES MANAGEMENT									
Natural Resources (TPA)						56			
Agriculture Program (TPA)		82	104		128	205			
Forestry Program (TPA)						201			
Water Resources Program (TPA)		1			78	51			
Wildlife & Parks Program (TPA)						99			
Energy & Minerals Program (TPA)									
TRUST-REAL ESTATE SERVICES									
Trust Services (TPA)									
Probate (TPA)				0					
RES Program (TPA)				0	122	173			
Alaskan Native Programs (TPA)									
Rights Protection (TPA)						109			
PUBLIC SAFETY AND JUSTICE									
Tribal Courts (TPA)	56		59						
Fire Protection (TPA)									
COMMUNITY & ECONOMIC DEVELOPMENT									
Job Placement & Training (TPA)						40			
Economic Development (TPA)									
EVECUTIVE DIRECTION AND ADMINISTRA									
EXECUTIVE DIRECTION AND ADMIN SERVICES						46-			
Executive Direction (TPA)				1		125			
Administrative Services (TPA)				1		231			
		   <b>-</b>	 	<u> </u>			<u> </u>		<u> </u>
TOTAL, TPA BASE FUNDING	170	769	356	2	1,049	1,588	287	213	261

					UTE			Jicarilla	
ACTIVITY	Pueblo of San	Pueblo of	SOUTHERN	Southern Ute	MOUNTAIN	Ute Mountain	JICARILLA	Apache	MESCALERO
SubActivity	Ildefonso	Tesuque	UTE AGENCY	Tribe	AGENCY	Tribe	AGENCY	Nation	AGENCY
TRIBAL GOVERNMENT		·							
Aid to Tribal Government (TPA)	0	0	1			205	1		193
Consolidated Tribal Gov't Program (TPA)	327	229							
Road Maintenance (TPA)						1		2	
HUMAN SERVICES									
Social Services (TPA)		0		214		1,424		567	
Indian Child Welfare Act (TPA)	48	38		73		245		92	
Housing Program (TPA)						280			
Human Services Tribal Design (TPA)				2		12			
TRUST-NATURAL RESOURCES MANAGEMENT									
Natural Resources (TPA)									
Agriculture Program (TPA)				432	145		335		519
Forestry Program (TPA)			172		2	1	830		820
Water Resources Program (TPA)									
Wildlife & Parks Program (TPA)			1			37		169	
Energy & Minerals Program (TPA)									
TRUST-REAL ESTATE SERVICES									
Trust Services (TPA)			104				0		
Probate (TPA)			62		4				
RES Program (TPA)			261		245		357		96
Alaskan Native Programs (TPA)									
Rights Protection (TPA)									1
PUBLIC SAFETY AND JUSTICE									
Tribal Courts (TPA)				200	334	278			
Fire Protection (TPA)				200	334	270		4	
THE Protection (11 A)								-	
COMMUNITY & ECONOMIC DEVELOPMENT									
Job Placement & Training (TPA)			0			55		34	
Economic Development (TPA)				160					
EVECUTIVE DIDECTION AND ADMIN CERVICES									
EXECUTIVE DIRECTION AND ADMIN SERVICES			453		430		100		467
Executive Direction (TPA)			153		138		196		167
Administrative Services (TPA)			75		143		76		306
TOTAL, TPA BASE FUNDING	375	267	830	1,080	1,012	2,539	1,796	868	2,101

					Ramah	Ramah
ACTIVITY	Mescalero			RAMAH	Navajo	Navajo School
SubActivity	Apache Tribe	ZUNI AGENCY	Zuni Tribe	AGENCY	Chapter	Board
TRIBAL GOVERNMENT						
Aid to Tribal Government (TPA)	263				0	255
Consolidated Tribal Gov't Program (TPA)			902		841	
Road Maintenance (TPA)						
HUMAN SERVICES						
Social Services (TPA)	443		144			372
Indian Child Welfare Act (TPA)	81		114			
Housing Program (TPA)						1
Human Services Tribal Design (TPA)						
TRUST-NATURAL RESOURCES MANAGEMENT						
Natural Resources (TPA)						
Agriculture Program (TPA)		323				
Forestry Program (TPA)	24	133				
Water Resources Program (TPA)						
Wildlife & Parks Program (TPA)	69					
Energy & Minerals Program (TPA)						
TRUST-REAL ESTATE SERVICES						
Trust Services (TPA)						
Probate (TPA)			5			
RES Program (TPA)			118			
Alaskan Native Programs (TPA)						
Rights Protection (TPA)			6			
PUBLIC SAFETY AND JUSTICE						
Tribal Courts (TPA)	1,242		68			
Fire Protection (TPA)	10			10		
COMMUNITY & ECONOMIC DEVELOPMENT						
Job Placement & Training (TPA)						66
Economic Development (TPA)						
EXECUTIVE DIRECTION AND ADMIN SERVICES						
Executive Direction (TPA)		161		118		
Administrative Services (TPA)		133		147		
TOTAL, TPA BASE FUNDING	2,133	751	1,358	275	841	694

			Navajo	DD,	DD TRUST						
	NAVAJO	RD -	Agricultural Products	INDIAN SVC -	DD, TRUST SVC -			WESTERN	EASTERN		FORT
ACTIVITY	REGION	NAVAJO		NAVAJO	NAVAJO	Navaia	CHIDDOCK	NAVAJO	NAVAJO	CHINLE	DEFIANCE
	TOTAL	REGION	Industry (NAPI)	REGION	REGION	Navajo Nation	SHIPROCK AGENCY	AGENCY	AGENCY	AGENCY	AGENCY
SubActivity TRIBAL GOVERNMENT	IOIAL	REGION	(NAPI)	REGION	REGION	Nation	AGENCY	AGENCY	AGENCY	AGENCY	AGENCY
Aid to Tribal Government (TPA)	1,015					1,015					
Consolidated Tribal Gov't Program (TPA)	1,015					1,015					
	0										
Road Maintenance (TPA)	U										
HUMAN SERVICES											
Social Services (TPA)	6,372			147		6,225					
Indian Child Welfare Act (TPA)	1,514			1		1,512					
Housing Program (TPA)	4					4					
Human Services Tribal Design (TPA)	0										
TRUST-NATURAL RESOURCES MANAGEMENT											
Natural Resources (TPA)	1,159				1,155	4					
Agriculture Program (TPA)	4,794		1,306		409		602	637	776	375	689
Forestry Program (TPA)	949				175	774					
Water Resources Program (TPA)	741					741					
Wildlife & Parks Program (TPA)	536					536					
Energy & Minerals Program (TPA)	430				430						
TRUST-REAL ESTATE SERVICES											
Trust Services (TPA)	270	8			262						
Probate (TPA)	1,008				501		132		375		
RES Program (TPA)	2,839				455		516	248	937	278	404
EQ Program (TPA)	619				499	120					
Rights Protection (TPA)	0										
PUBLIC SAFETY AND JUSTICE											
Tribal Courts (TPA)	1,787					1,787					
Fire Protection (TPA)	0					1,707					
THE FIOLECTION (TFA)	U										
COMMUNITY & ECONOMIC DEVELOPMENT											
Job Placement & Training (TPA)	0										
Economic Development (TPA)	0										
EXECUTIVE DIRECTION AND ADMIN SERVICES											
Executive Direction (TPA)	440								440		
Administrative Services (TPA)	454	454									
TOTAL TRA PASE ELINIDING	34.034	463	1 200	140	2 000	12.710	1 254	005	3 530	(5)	1 003
TOTAL, TPA BASE FUNDING	24,931	462	1,306	148	3,886	12,719	1,251	885	2,529	653	1,093

		1	Τ	1		T			1
ACTIVITY	NORTHWEST REGION	RD - NORTHWEST	DD, INDIAN SVC - NORTHWEST	DD, TRUST SVC - NORTHWEST	SILETZ	Confederated Tribes of the Colville	COLVILLE	FORT HALL	Shoshone- Bannock
SubActivity	TOTAL	REGION	REGION	REGION	AGENCY	Reservation	AGENCY	AGENCY	Tribes Inc.
TRIBAL GOVERNMENT									
Aid to Tribal Government (TPA)	1,865		141					6	1
Consolidated Tribal Gov't Program (TPA)	5,627								
Road Maintenance (TPA)	14								
HUMAN SERVICES									
Social Services (TPA)	3,196		477		5	569			293
Indian Child Welfare Act (TPA)	1,040		1			286			88
Housing Program (TPA)	0								
Human Services Tribal Design (TPA)	85								
TRUST-NATURAL RESOURCES MANAGEMENT									
Natural Resources (TPA)	1,073			21		260			18
Agriculture Program (TPA)	2,086			4		293	377	435	42
Forestry Program (TPA)	9,473			283		1,362	2,471	1.00	22
Water Resources Program (TPA)	496					390	_,		102
Wildlife & Parks Program (TPA)	898			14		352			47
Energy & Minerals Program (TPA)	89			7					
TRUST-REAL ESTATE SERVICES									
Trust Services (TPA)	1,152	130		566			158		
Probate (TPA)	1,090	200		669			125	166	
RES Program (TPA)	3,221			135		591	27	419	
EQ Program (TPA)	57			22					32
Rights Protection (TPA)	238								103
PUBLIC SAFETY AND JUSTICE									
Tribal Courts (TPA)	2,800		737			432			686
Fire Protection (TPA)	114					72			24
COMMUNITY & ECONOMIC DEVELOPMENT									
Job Placement & Training (TPA)	285								
Economic Development (TPA)	425								166
EXECUTIVE DIRECTION AND ADMIN SERVICES									
Executive Direction (TPA)	1,971	87					190	123	
Administrative Services (TPA)	2,276	401				35	177	227	14
TOTAL, TPA BASE FUNDING	39,573	618	1,357	1,720	5	4,643	3,526	1,376	1,637

		1			F	1	1	1	1	1
ACTIVITY	Northwestern Band of Shoshoni	NORTHERN IDAHO	Coeur D' Alene Tribe of the Coeur D' Alene	Tribal Executive	OLYMPIC PENINSULA	Confederated Tribes of The Chehalis	Hoh Indian	· -	Cowlitz	UMATILLA
SubActivity	Nation	AGENCY	Reservation	Committee	AGENCY	Reservation	Tribe	Tribe	Indian Tribe	AGENCY
TRIBAL GOVERNMENT	2.52					400			10	
Aid to Tribal Government (TPA)	262	4	86	8	64	123	16	79	10	
Consolidated Tribal Gov't Program (TPA)			2,045	1,483				1		
Road Maintenance (TPA)										
HUMAN SERVICES										
Social Services (TPA)		14	20	174		71	12	116		
Indian Child Welfare Act (TPA)			29	3		57	39	56		
Housing Program (TPA)										
Human Services Tribal Design (TPA)										
TRUST-NATURAL RESOURCES MANAGEMENT										
Natural Resources (TPA)	57						18	69		
Agriculture Program (TPA)	37						10	03		
Forestry Program (TPA)		12	26	74	79	36		15		
Water Resources Program (TPA)		12	20	74	73	30		13		
Wildlife & Parks Program (TPA)				24		154	22	20		
Energy & Minerals Program (TPA)				24		134	22	20		
Lifetgy & Willerals Flogram (TFA)										
TRUST-REAL ESTATE SERVICES										
Trust Services (TPA)						0				
Probate (TPA)					60					12
RES Program (TPA)		307	15	1	122					
EQ Program (TPA)										
Rights Protection (TPA)				9						
PUBLIC SAFETY AND JUSTICE										
Tribal Courts (TPA)			8				18	234		
Fire Protection (TPA)										
COMMUNITY & ECONOMIC DEVELOPMENT										
Job Placement & Training (TPA)						20	2	44		
Economic Development (TPA)						1		44		
						_				
EXECUTIVE DIRECTION AND ADMIN SERVICES										
Executive Direction (TPA)		195			161	23				282
Administrative Services (TPA)		119			141	35	5	5		
TOTAL, TPA BASE FUNDING	319	651	2,229	1,775	628	520	133	638	10	294

		1		1	1	_	1	1		
			Confederated							
		Burns-Paiute	Tribes of The				Sauk-Suiattle	Upper Skagit		
	WARM	Tribe of the	Warm Springs	PUGET	Nooksack	Puyallup	Indian Tribe	Indian Tribe	Snoqualmie	Stillaguamish
ACTIVITY	SPRINGS	Burns Paiute	Reservation,	SOUND	Indian Tribal	Tribal	of	of	Tribe,	Board of
SubActivity	AGENCY	Indian Colony	Tribal Council	AGENCY	Council	Council	Washington	Washington	Washington	Directors
TRIBAL GOVERNMENT	AGENCI	Indian colony	Tribar Courier	AGLIVET	Council	Council	Washington	Washington	Washington	Directors
Aid to Tribal Government (TPA)		37	143	194	58	54	1	31	2	4
Consolidated Tribal Gov't Program (TPA)		37	143	134	25	34	172	0	211	273
Road Maintenance (TPA)					23		1/2	0	211	2/3
Noda Waliteriance (11 A)										
HUMAN SERVICES										
Social Services (TPA)	423	113	182	88	23	1	0	20		
Indian Child Welfare Act (TPA)		42	81		85	8	1	36		
Housing Program (TPA)										
Human Services Tribal Design (TPA)						85				
TRUST-NATURAL RESOURCES MANAGEMENT										
Natural Resources (TPA)		18			51	432	16	7	11	
Agriculture Program (TPA)		15								
Forestry Program (TPA)				193	5			8		
Water Resources Program (TPA)		1				0				
Wildlife & Parks Program (TPA)						11	1			
Energy & Minerals Program (TPA)										
TRUST-REAL ESTATE SERVICES										
Trust Services (TPA)		2		6	4					
Probate (TPA)				0						
RES Program (TPA)	252	1		341						
EQ Program (TPA)										
Rights Protection (TPA)		5								
PUBLIC SAFETY AND JUSTICE										
Tribal Courts (TPA)		88	24			255		35		
Fire Protection (TPA)		3								
COMMUNITY & ECONOMIC DEVELOPMENT										
Job Placement & Training (TPA)		14	_		14			4		
Economic Development (TPA)			5							
EXECUTIVE DIRECTION AND ADMIN SERVICES										
	127			137						
Executive Direction (TPA) Administrative Services (TPA)	127 256	8		137						
Administrative Services (TPA)	250	8		17						
TOTAL, TPA BASE FUNDING	1,058	345	434	975	265	848	190	141	224	277
IOTAL, ITA DAJE I ONDING	1,030	343	434	5/5	203	040	130	141	224	211

	-	1	T	1	ı	1		1	1	Т
								Metlakatla		COEUR
ACTIVITY	YAKAMA	Yakama	SPOKANE	Spokane	Kalispel Indian		METLAKATLA	Indian	TAHOLAH	D'ALENE
SubActivity	AGENCY	Nation	AGENCY	Tribe	Community	AGENCY	AGENCY	Community	AGENCY	AGENCY
TRIBAL GOVERNMENT										
Aid to Tribal Government (TPA)		50		154	339					
Consolidated Tribal Gov't Program (TPA)		71	_	153				1,194		
Road Maintenance (TPA)		3	9				2			
HUMAN SERVICES										
Social Services (TPA)	426			130	41					
Indian Child Welfare Act (TPA)		129		60	39					
Housing Program (TPA)										
Human Services Tribal Design (TPA)										
TRUST MATURAL RESOURCES MANAGEMENT										
TRUST-NATURAL RESOURCES MANAGEMENT					_					
Natural Resources (TPA)		58		28	8					
Agriculture Program (TPA)	683	74		124	40					
Forestry Program (TPA)	3,643	346		570	135		2		192	
Water Resources Program (TPA)					2					
Wildlife & Parks Program (TPA)		243		2	7			3		
Energy & Minerals Program (TPA)			10	72						
TRUST-REAL ESTATE SERVICES										
Trust Services (TPA)	133	31		4					118	
Probate (TPA)		9							49	
RES Program (TPA)	258	488		176					86	
EQ Program (TPA)		4								
Rights Protection (TPA)	110	0		7	4					
PUBLIC SAFETY AND JUSTICE										
Tribal Courts (TPA)		171		86	25					
Fire Protection (TPA)		1/1		16	25					
c.rotection (1174)				10						
COMMUNITY & ECONOMIC DEVELOPMENT										
Job Placement & Training (TPA)		187		0						
Economic Development (TPA)		112		108	33					
EXECUTIVE DIRECTION AND ADMIN SERVICES										
Executive Direction (TPA)	167		102			166	120			90
Administrative Services (TPA)	356	20	244	21	0	100	119			75
Autilitisti dilve selvices (TPA)	330	20	244	21	0		119			/5
TOTAL, TPA BASE FUNDING	5,777	1,995	366	1,712	673	166	242	1,197	445	166

ACTIVITY	EASTERN REGION	RD - EASTERN		DD, TRUST SVC - EASTERN	Passamaquoddy Tribe - Indian Township	Passamaquoddy Tribe - Pleasant	Penobscot Tribe of	Houlton Band of Maliseet
SubActivity TRIBAL GOVERNMENT	TOTAL	REGION	REGION	REGION	Reservation	Point Reservation	Maine	Indians
	2 100		262		10			
Aid to Tribal Government (TPA)	3,189		262		19 824	1 120	1.002	402
Consolidated Tribal Gov't Program (TPA)	13,711				824	1,129	1,862	492
Road Maintenance (TPA)	3							
HUMAN SERVICES								
Social Services (TPA)	1,946		472		7	97	88	6
Indian Child Welfare Act (TPA)	931		472		43	37	11	12
Housing Program (TPA)	0				45		11	12
Human Services Tribal Design (TPA)	1							
Trainer services made besign (mm)	_							
TRUST-NATURAL RESOURCES MANAGEMENT								
Natural Resources (TPA)	58			56				
Agriculture Program (TPA)	979							
Forestry Program (TPA)	717			55				
Water Resources Program (TPA)	753			0				
Wildlife & Parks Program (TPA)	164							
Energy & Minerals Program (TPA)	0							
TRUST-REAL ESTATE SERVICES								
Trust Services (TPA)	180			120				
Probate (TPA)	98			98				
RES Program (TPA)	1,090			147				
EQ Program (TPA)	113			113				
Rights Protection (TPA)	0							
PUBLIC SAFETY AND JUSTICE								
Tribal Courts (TPA)	1,367				5	26	29	
Fire Protection (TPA)	536							
COMMUNITY & ECONOMIC DEVELOPMENT								
Job Placement & Training (TPA)	305							
Economic Development (TPA)	317							
EXECUTIVE DIRECTION AND ADMIN SERVICES								
Executive Direction (TPA)	509	11						
Administrative Services (TPA)	526	2						
				<u> </u>				<u> </u>
TOTAL, TPA BASE FUNDING	27,494	13	734	588	898	1,252	1,990	510

					Aroostook				
					Band of				
		Miccosukee		Poarch Band	Micmacs			Mashpee	
ACTIVITY	Mashantucket	Tribe of		of Creek	Indians of	Catawba	Choctaw	Wampanoag	Pamunkey
SubActivity	Pequot Tribe	Indians	Indian Tribe	Indians	Maine	Indian Nation	Indians	Tribe	Indian Tribe
TRIBAL GOVERNMENT									
Aid to Tribal Government (TPA)	97	51	2						171
Consolidated Tribal Gov't Program (TPA)	148	1,225	1,020	1,236	604	1,542	257	352	
Road Maintenance (TPA)	0								
HUMAN SERVICES									
	117	5	14	14	7	8	1	3	
Social Services (TPA) Indian Child Welfare Act (TPA)	54	11	16	9	9	13	1	1	
Housing Program (TPA)	54	11	10	9	9	13		1	
		1						0	
Human Services Tribal Design (TPA)		1						0	
TRUST-NATURAL RESOURCES MANAGEMENT									
Natural Resources (TPA)									
Agriculture Program (TPA)								1	
Forestry Program (TPA)			0					2	
Water Resources Program (TPA)		14							
Wildlife & Parks Program (TPA)		6	0					0	
Energy & Minerals Program (TPA)									
TRUST-REAL ESTATE SERVICES									
Trust Services (TPA)	45								
Probate (TPA)									
RES Program (TPA)		6	1					1	
EQ Program (TPA)									
Rights Protection (TPA)			0						
PUBLIC SAFETY AND JUSTICE									
Tribal Courts (TPA)		6		29				2	
Fire Protection (TPA)	87	1						3	
COMMUNITY & ECONOMIC DEVELOPMENT									
Job Placement & Training (TPA)			1						
Economic Development (TPA)		4						1	
		·							
EXECUTIVE DIRECTION AND ADMIN SERVICES									
Executive Direction (TPA)									
Administrative Services (TPA)									
TOTAL, TPA BASE FUNDING	549	1,330	1,055	1,288	619	1,564	258	365	171

ACTIVITY SubActivity	Chickahominy Indian Tribe	Chickahominy Indian Tribe Eastern Division	Upper Mattaponi Tribe	Rappahannoc k Tribe, Inc.		Nansemond Indian Tribe	Tunica/Biloxi Tribe	Chitimacha Tribe of Louisiana	Coushatta Tribe of Louisiana
TRIBAL GOVERNMENT									
Aid to Tribal Government (TPA)	175	175	175	175	341	174	189		
Consolidated Tribal Gov't Program (TPA)							42	1,004	6
Road Maintenance (TPA)									0
HUMAN SERVICES									
Social Services (TPA)							35	10	50
Indian Child Welfare Act (TPA)							35	0	59
Housing Program (TPA)									
Human Services Tribal Design (TPA)									
TRUCT MATURAL RECOURCES MANAGEMATAIT									
TRUST-NATURAL RESOURCES MANAGEMENT									
Natural Resources (TPA)									100
Agriculture Program (TPA)									189
Forestry Program (TPA)									
Water Resources Program (TPA)									
Wildlife & Parks Program (TPA)									
Energy & Minerals Program (TPA)									
TRUST-REAL ESTATE SERVICES									
Trust Services (TPA)							0		
Probate (TPA)									
RES Program (TPA)									
EQ Program (TPA)									
Rights Protection (TPA)									
PUBLIC SAFETY AND JUSTICE									
Tribal Courts (TPA)								41	
Fire Protection (TPA)								41	
The Hotellon (HA)									
COMMUNITY & ECONOMIC DEVELOPMENT									
Job Placement & Training (TPA)									17
Economic Development (TPA)							0		
EVECUTIVE DIDECTION AND ADMINISTRATION									
EXECUTIVE DIRECTION AND ADMIN SERVICES									
Executive Direction (TPA)									
Administrative Services (TPA)									
TOTAL, TPA BASE FUNDING	175	175	175	175	341	174	301	1,055	321

	1	ı	1	ı	1	ı	1	1	ı
	Shinnecock		0		T			C	
A CTIVITY	Indian Nation	Carra Nation	Onondaga	CL Davis	Tonawanda	<b>T</b>	O a a laba Naulia a	Cayuga	NEWYORK
ACTIVITY	of		Nation of New		Band of	Tuscarora		Nation of New	
SubActivity	Southampton	of New York	York	Mohawk Tribe	Seneca	Nation	of New York	York	AGENCY
TRIBAL GOVERNMENT									
Aid to Tribal Government (TPA)		158	234	159	6	186	165	_	226
Consolidated Tribal Gov't Program (TPA)	14	1		219	3		1,444	9	
Road Maintenance (TPA)									
HUMAN SERVICES									
Social Services (TPA)	1	0		97					
Indian Child Welfare Act (TPA)	0	138	49	96	48	48			
Housing Program (TPA)		130		30		10			
Human Services Tribal Design (TPA)									
Haman Services Hibar Besign (TFA)									
TRUST-NATURAL RESOURCES MANAGEMENT									
Natural Resources (TPA)				0					
Agriculture Program (TPA)	0	1							
Forestry Program (TPA)	0	3							
Water Resources Program (TPA)				0					
Wildlife & Parks Program (TPA)	0								
Energy & Minerals Program (TPA)									
TRUST-REAL ESTATE SERVICES									
Trust Services (TPA)									
Probate (TPA)									
RES Program (TPA)	0								
EQ Program (TPA)									
Rights Protection (TPA)									
PUBLIC SAFETY AND JUSTICE									
Tribal Courts (TPA)	0	24		114			24		
Fire Protection (TPA)	1	25	0	9					
COMMUNITY & ECONOMIC DEVELOPMENT		-							
Job Placement & Training (TPA)	_	0		23					31
Economic Development (TPA)	0			32					
EXECUTIVE DIRECTION AND ADMIN SERVICES									
Executive Direction (TPA)									1
Administrative Services (TPA)									149
TOTAL, TPA BASE FUNDING	17	351	283	750	57	234	1,633	9	407

Eastern Band of Cherokee	CHEROKEE	Seminole Tribe of	SEMINOLE	CHOCTAW	Mississippi Band of Choctaw
Indians	AGENCY	Florida	AGENCY	AGENCY	Indians
		0			
2					
286		211			417
					91
		1			
73					93
	215				240
					5
99					55
	11	4			
2	727	123			83
758		1			309
	3	4			403
		125			107
		161			118
	157		251	89	
	98		112	165	
1 611	1 210	2 318	362	255	1,923
	of Cherokee Indians  277 2 286 113 73	73 215 99 11 2 727 758 3	of Cherokee Indians	of Cherokee Indians	of Cherokee Indians         CHEROKEE AGENCY         Tribe of Florida         SEMINOLE AGENCY         CHOCTAW AGENCY           277         0

Bureau Region Allocations

## FY 2023 ENACTED REGIONAL OPERATIONS FUNDING

ACTIVITY														
Sub Activity	BUREAU-WIDE	NON-BASE	GREAT	SOUTHERN	ROCKY			EASTERN						i
Program Element	TOTAL	RESOURCES	PLAINS	PLAINS	MOUNTAIN	ALASKA	MIDWEST	OKLAHOMA	WESTERN	PACIFIC	SOUTHWEST	NAVAJO	NORTHWEST	EASTERN
TRIBAL GOVERNMENT														
Regional Oversight														i
All Other Aid to Tribal Government	1,160		243	121		125	131	55	42	109	8	152	163	13
Community Services, General	622		250			1					147	194		30
Self Determination	5,890	1,001	483	249	404	601	516	259	753	216	311	418	288	392
HUMAN SERVICES														
Regional Oversight														Ī
Housing Development	1,552		150	161	124	212	124	121	150	135	128	127		121
Social Services	734		75	47	139	105	33		33		41	262		l
TRUST-NATURAL RESOURCES MANAG	EMENT													
Energy & Minerals Regional Oversight	924	506	1	54				74	205			82	2	1
Regional Oversight														l
Agriculture	791		156				19		201			259	145	11
Fish, Wildlife, & Parks	383		51				28				48		256	i
Forest Marketing Assistance	29		3									26		0
Forestry	1,427	0		2	93	118	224		229	134	43	152	261	171
Natural Resources, General	1,430	0	131	128	243		121	119	141	108	164	159		114
Water Resources	734		83	9	88	3	56		140		139		198	18
TRUST-REAL ESTATE SERVICES														i
Land Titles & Records Offices	16,425	567	2,903	2,007	2,914	817	633	576		1,208	3,200		1,600	1
Land Records Improvement - Regional	2,563	1,844				719								l
Other Indian Rights Protection	182					49						72	61	l
Regional Oversight														l
Deputy Regional Director	1,219		184	147	157	334			209	166			22	l
Environmental Quality Services	271		27	51			27			42	1		123	l
Real Estate Services	7,350		1,450	611	993	278	354		729	366	266	1,096	990	217
Trust Services	4,411	1,885	2	175	293		354		221	101	282	615	312	171
EXECUTIVE DIRECTION & ADMINISTRA	TIVE SERVICES													
Administrative Services (Regional)	14,716	923	1,148	1,155	1,153	1,141	1,132	1,151	1,159	1,144	1,165	1,161	1,144	1,141
Executive Direction (Regional)	3,133	201	271	273		262	261	263	267	271	261	262	267	273
Program Management	266				266									
Regional Safety Management	2,403	222	183	182	180	180	182	183	184	176	182	183	184	182
TOTAL, REGIONAL OPS FUNDING	68,614	7,148	7,794	5,373	7,048	4,945	4,195	2,800	4,664	4,175	6,385	5,218	6,015	2,853



# Consolidated Tribal Government Program (CTGP) by Location

		I	ı		T	1		1	I	
ACCOUNT										
ACTIVITY										
Sub Activity	BUREAU-WIDE		SOUTHERN							
Program Element	TOTAL	GREAT PLAINS	PLAINS	ALASKA	MIDWEST	WESTERN	PACIFIC	SOUTHWEST	NORTHWEST	EASTERN
BUREAU OF INDIAN AFFAIRS										
OPERATION OF INDIAN PROGRAMS										
TRIBAL GOVERNMENT										
Aid to Tribal Government (TPA)	42,274,134	2,210,329	505,702	8,968,754	3,509,788	1,513,152	11,718,176	1,056,370	932,180	11,859,683
New Tribes (TPA)	42,274,134	2,210,329	303,702	0,900,734	3,309,788	1,313,132	11,/10,1/0	1,030,370	932,100	11,039,003
Small Tribes Supplement (TPA)	-	-	-	-	-	-	-	-	-	
Road Maintenance (TPA)	37,118	-	-	-	-	2,020	6,750	-	10,000	18,348
		2 210 220	-	0.000 ==4	2 500 500			1.056.250		
Total, Tribal Government	42,311,252	2,210,329	505,702	8,968,754	3,509,788	1,515,172	11,724,926	1,056,370	942,180	11,878,031
HUMAN SERVICES										
Social Services (TPA)	6,828,980	1,806,437	164,998	65,170	1,096,920	2,230,605	350,035	509,947	197,370	407,498
			104,998	65,170			235,544			
Indian Child Welfare Act (TPA)	2,110,923	402,946	-	-	610,106	557,463	235,544	20,535	237,182	47,147
Housing Program (TPA)	-	-	-	-	-	-	-	-	-	
Human Services Tribal Design (TPA)	126,729	-	-	-	-	-		-	126,729	
Total, Human Services	9,066,632	2,209,383	164,998	65,170	1,707,026	2,788,068	585,579	530,482	561,281	454,645
TRUCT NATURAL DECOURCES WAS CONTRACT										
TRUST - NATURAL RESOURCES MANAGEMENT		***							4.545.00	404.5:-
Natural Resources (TPA)	2,958,044	320,000	-	-	250,427	648,791	-	-	1,547,810	191,016
Agriculture Program (TPA)	1,349,374	167,000	316,015	-	-	287,085	28,050	312,523	238,701	
Forestry Program (TPA)	2,615,080	375,000	-	-	29,210	1,392,662	52,000	85,179	681,029	
Water Resources Program (TPA)	620,448	402,000	-	-	-	-	-	-	218,448	
Wildlife & Parks Program (TPA)	1,656,530	921,521	206,248	-	97,584	105,043	-	162,583	109,947	53,604
Energy & Minerals Program (TPA)	-	-	-	-	-	-	-	-	-	
Total, Trust-Natural Resources Management	9,199,476	2,185,521	522,263	-	377,221	2,433,581	80,050	560,285	2,795,935	244,620
TRUST - REAL ESTATE SERVICES										
Trust Services (TPA)	567,341	-	-	-	215,000	192,556	2,615	157,170	-	
Probate (TPA)	-	-	-	-	-	-	-	-	-	
RES Program (TPA)	814,109	363,000	-	26,556	150,000	40,603		233,950	-	
EQ Program (TPA)	101,544	100,000	-	-	-	-	1,544	-	-	
Alaskan Native Programs (TPA)	_	-	-	-	-	-			-	
Rights Protection (TPA)	15,776	-	-	-	-	378	5,398	-	10,000	
Total, Trust-Real Estate Services	1,498,770	463,000	-	26,556	365,000	233,537	9,557	391,120	10,000	
*		, and the second		ĺ			Í	ĺ	ĺ	
PUBLIC SAFETY & JUSTICE										
Tribal Courts (TPA)	10,857,510	3,356,958	347,066	-	1,870,850	2,595,807	8,924	1,663,905	446,135	567,865
Fire Protection (TPA)	1,157,072	50,881	230,009	-	111,619		111,001	410,746	-	242,816
Total, Public Safety & Justice	12,014,582	3,407,839	577,075	-	1,982,469	2,595,807	119,925	2,074,651	446,135	810,681
	,,	2,101,002	211,012		-,,,,	_,_,_,_,	,	_,,,,,,,,,	110,200	010,001
COMMUNITY & ECONOMIC DEVELOPMENT			1			l .				
Job Placement & Training (TPA)	1,438,889	76,000	72,588	99,863	103,942	750,777	86,247	_	249,472	
Economic Development (TPA)	969,652	737,918	12,500	1,933	103,772	91,788	4,650	104,888	24,361	4,114
Total, Community & Economic Development	2,408,541	813,918	72,588	101,796	103,942	842,565	90,897	104,888	273,833	4,114
total, Community & Economic Development	2,400,341	013,710	12,300	101,770	103,742	042,303	70,037	104,000	213,033	4,114
EXECUTIVE DIRECTION & ADMINISTRATIVE SERVICES						<del> </del>				
Administrative Services (TPA)	217,338		<del>                                     </del>	8,000	56,628	<del>                                     </del>			152,710	
Total, Executive Direction & Administrative Svcs	217,338			8,000 8,000	56,628				152,710	
total, Executive Direction & Aunilinstrative Sves	217,338	-	-	0,000	30,028	-		-	152,/10	
TOTAL, BUREAU OF INDIAN AFFAIRS OIP	76,716,590	11,289,990	1,842,626	9,170,276	8,102,074	10,408,729	12,610,934	4,717,796	5,182,074	13,392,091
TOTAL, BOREAU OF HADREN AFFAIRD OF	70,710,390	11,207,770	1,0-12,020	2,170,270	0,102,074	10,100,727	12,010,734	4,/1/,/30	5,102,074	10,072,071
BUREAU OF INDIAN EDUCATION			1			<u> </u>				
OPERATION OF INDIAN EDUCATION PROGRAMS										
Johnson-O'Malley Assistance Grants (TPA)	1,026,195	32,696	16,500	45,089	214,396	458,606	40,400	122,294	2,500	93,714
Johnson-O Maney Assistance Grants (11 A)	133,421	35,000	10,500	+5,009	98,421	450,000	+0,+00	122,294	2,300	93,/14
	133,421	33,000	-	-		-		1	-	263,125
Tribal Colleges & Universities Supplements (TPA)		2 610 000	620.052	226 020	1 500 040	1 / 1 1 000				
Tribal Colleges & Universities Supplements (TPA) Scholarships & Adult Education (TPA)	7,376,794	2,610,000	639,952	236,039	1,508,869	1,411,080	128,454	242,816	336,459	
Tribal Colleges & Universities Supplements (TPA)		2,610,000 <b>2,677,696</b>	639,952 656,452	236,039 281,128	1,508,869 1,821,686	1,411,080 1,869,686	128,454 168,854	242,816 365,110	336,459 338,959	356,839

				1	T	T	Cianatan	T		
ACCOUNT							Sisseton- Wahpeton Oyate			
ACTIVITY				Three Affiliated			of The Lake			
Sub Activity	GREAT PLAINS	El d Ct	Characa Diana	Tribes of Fort	D b d C'	Ponca Tribe of	Traverse	C4 4: D1-	Omaha Tribe of	Winnebago
Program Element	TOTAL	Sioux Tribe	Cheyenne River Sioux Tribe	Berthold	Tribe	Nebraska	Reservation	Standing Rock Sioux Tribe	Nebraska	Tribe
BUREAU OF INDIAN AFFAIRS	IOIAL	Sloux IIIbe	Sloux Tibe	Bertiloid	11100	Nebraska	Reservation	Sioux IIIbe	Nebraska	11100
OPERATION OF INDIAN PROGRAMS										
TRIBAL GOVERNMENT										
Aid to Tribal Government (TPA)	2,210,329		575,000	268,000	390,000	480,000	275,000	140,329	82,000	
New Tribes (TPA)	2,210,329		373,000	200,000	390,000	480,000	273,000	140,329	82,000	
Small Tribes Supplement (TPA)	0									
Road Maintenance (TPA)	0									
Total, Tribal Government	2,210,329	0	575,000	268,000	390,000	480,000	275,000	140,329	82,000	-
Total, 1110ai Government	2,210,327	<u> </u>	373,000	200,000	370,000	400,000	273,000	140,527	02,000	
HUMAN SERVICES										
Social Services (TPA)	1,806,437	70,000		455,437		365,000		830,000	86,000	
Indian Child Welfare Act (TPA)	402,946	7,802	92,000	72,500		90,644		140,000	00,000	
Housing Program (TPA)	0	- /	72,000	72,300		70,044		140,000		
Human Services Tribal Design (TPA)	0									
Total, Human Services	2,209,383	77,802	92,000	527,937	0	455,644	0	970,000	86,000	- (
Total, Human Scrvices	2,207,303	77,002	72,000	321,731	· ·	433,044	U	270,000	30,000	
TRUST - NATURAL RESOURCES MANAGEMENT	+									
Natural Resources (TPA)	320,000				292,000		28,000			
Agriculture Program (TPA)	167,000	37,000		130,000	2,2,000		23,000			
Forestry Program (TPA)	375,000	37,000		150,000	375,000					
Water Resources Program (TPA)	402,000			130,000	272,000					
Wildlife & Parks Program (TPA)	921,521		340,000	330,000			76,000		91,000	84,521
Energy & Minerals Program (TPA)	0		340,000	330,000			70,000		71,000	07,321
Total, Trust-Natural Resources Management	2,185,521	37,000	340,000	590,000	939,000	0	104,000	0	91,000	84,521
Total, 11 ast Potent at resources Management	2,103,321	57,000	540,000	570,000	222,000	· ·	104,000	V	71,000	04,321
TRUST - REAL ESTATE SERVICES										
Trust Services (TPA)	0									
Probate (TPA)	0									
RES Program (TPA)	363,000			220,000					48,000	95,000
EQ Program (TPA)	100,000			220,000				100,000	10,000	,,,,,,,,,,,,,,,,,,,,,,,,,,,,,,,,,,,,,,,
Alaskan Native Programs (TPA)	0							100,000		
Rights Protection (TPA)	0									-
Total, Trust-Real Estate Services	463,000		0	220,000	0	0	0	100,000	48,000	95,000
	100,000	-			-	-		200,000	,	
PUBLIC SAFETY & JUSTICE										
Tribal Courts (TPA)	3,356,958	190,000	1,030,000	455,000			309,958	660,000	382,000	330,000
Fire Protection (TPA)	50,881		7,	,			,	,	45,381	5,500
Total, Public Safety & Justice	3,407,839	190,000	1,030,000	455,000	0	0	309,958	660,000	427,381	335,500
			í í	, and the second			Í	ĺ	ĺ	
COMMUNITY & ECONOMIC DEVELOPMENT										
Job Placement & Training (TPA)	76,000								76,000	
Economic Development (TPA)	737,918			82,500	408,418			66,000	67,000	114,000
Total, Community & Economic Development	813,918	0	0	82,500	408,418	0	0	66,000	143,000	114,000
EXECUTIVE DIRECTION & ADMINISTRATIVE SERVICES										
Administrative Services (TPA)	0									
Total, Executive Direction & Administrative Svcs	0	0	0	0	0	0	0	0	0	C
TOTAL, BUREAU OF INDIAN AFFAIRS OIP	11,289,990	304,802	2,037,000	2,143,437	1,737,418	935,644	688,958	1,936,329	877,381	629,021
BUREAU OF INDIAN EDUCATION										
OPERATION OF INDIAN EDUCATION PROGRAMS										
7.1 00.5 11 1 1 0 (777.1)	32,696		32,696							
Johnson-O'Malley Assistance Grants (TPA)	32,696			+	1	1	l	1		
Johnson-O'Malley Assistance Grants (TPA)  Tribal Colleges & Universities Supplements (TPA)	35,000	35,000								
		35,000	515,000	545,000		180,000		850,000	265,000	255,000
Tribal Colleges & Universities Supplements (TPA)	35,000	35,000 <b>35,000</b>	515,000 <b>547,696</b>	545,000 <b>545,000</b>	0		0	850,000 <b>850,000</b>	265,000 <b>265,000</b>	255,000 <b>255,00</b> 0
Tribal Colleges & Universities Supplements (TPA) Scholarships & Adult Education (TPA)	35,000 2,610,000						688,958	850,000		

LOCOVINI		T .		1	ı	C 0 F T 1	
ACCOUNT ACTIVITY		Alabama-	Iowa Tribe of		Prairie Band of	Sac & Fox Tribe of Missouri in	
	SOUTHERN			Vistana Talka		Kansas &	Tonkawa Tribe
Sub Activity	PLAINS TOTAL	Coushatta Tribe of Texas	Kansas and Nebraska	Kickapoo Tribe of Kansas	Potawatomi of Kansas	Nebraska	of Oklahoma
Program Element BUREAU OF INDIAN AFFAIRS	PLAINS TOTAL	of Texas	Nebraska	oi Kansas	Kansas	Nebraska	oi Okianoma
OPERATION OF INDIAN PROGRAMS							
TRIBAL GOVERNMENT							
Aid to Tribal Government (TPA)	505,702	74,249	74,000	38.037	89,945	134,290	95,181
New Tribes (TPA)	0	7 1,2 17	7 1,000	30,037	0,,,, 15	131,270	75,101
Small Tribes Supplement (TPA)	0						
Road Maintenance (TPA)	0						
Total, Tribal Government	505,702	74,249	74,000	38,037	89,945	134,290	95,181
		,,	,	20,021	0.4.10		, , , , , ,
HUMAN SERVICES							
Social Services (TPA)	164,998	164,998					
Indian Child Welfare Act (TPA)	0	,					
Housing Program (TPA)	0						
Human Services Tribal Design (TPA)	0						
Total, Human Services	164,998	164,998	0	0	0	0	0
·							
TRUST - NATURAL RESOURCES MANAGEMENT							
Natural Resources (TPA)	0						
Agriculture Program (TPA)	316,015	296,997		19,018			
Forestry Program (TPA)	0						
Water Resources Program (TPA)	0						
Wildlife & Parks Program (TPA)	206,248	206,248					
Energy & Minerals Program (TPA)	0						
Total, Trust-Natural Resources Management	522,263	503,245	0	19,018	0	0	0
TRUST - REAL ESTATE SERVICES							
Trust Services (TPA)	0						
Probate (TPA)	0						
RES Program (TPA)	0						
EQ Program (TPA)	0						
Alaskan Native Programs (TPA)	0						
Rights Protection (TPA)  Total, Trust-Real Estate Services	0		0	0	0	0	0
Total, Trust-Real Estate Services	U	U	U	U	U	U	U
PUBLIC SAFETY & JUSTICE							
Tribal Courts (TPA)	347,066		56,473	147,392	106,809		36,392
Fire Protection (TPA)	230,009		30,4/3	95,092	134,917		30,392
	577,075	0	56,473		241,726	0	36,392
Total, Public Safety & Justice	5//,0/5	U	30,473	242,484	241,/20	U	30,392
COMMUNITY & ECONOMIC DEVELOPMENT							
Job Placement & Training (TPA)	72,588			33,282	28.108		11.198
Economic Development (TPA)	72,388			33,202	20,100		11,170
Total, Community & Economic Development	72,588	0	0	33,282	28,108	0	11,198
Total, Community & Economic Development	72,300	U	U	33,262	20,100	U	11,170
EXECUTIVE DIRECTION & ADMINISTRATIVE SERVICES							
Administrative Services (TPA)	0						
Total, Executive Direction & Administrative Svcs	0		0	0	0	0	0
		Ü		· ·			
TOTAL, BUREAU OF INDIAN AFFAIRS OIP	1,842,626	742,492	130,473	332,821	359,779	134,290	142,771
	-,2,020	,.,2	,.,0	222,021	,		- :=,,,,
BUREAU OF INDIAN EDUCATION							
OPERATION OF INDIAN EDUCATION PROGRAMS							
Johnson-O'Malley Assistance Grants (TPA)	16,500	16,500					
Tribal Colleges & Universities Supplements (TPA)	0	10,000					
Scholarships & Adult Education (TPA)	639,952	65,999	64,263	142,637	202,376	27,505	137,172
TOTAL, BUREAU OF INDIAN EDUCATION OIEP	656,452	82,499	64,263		202,376	27,505	137,172
				,,,,,,,,,,,,,,,,,,,,,,,,,,,,,,,,,,,,,,,	,	,	, , , ,
TOTAL CTGP	2,499,078	824,991	194,736	475,458	562,155	161,795	279,943

	ALASKA	I							
	WEST-								
ACCOUNT	CENTRAL								
ACTIVITY	ALASKA								
Sub Activity	AGENCY	Native Village of	Native Village of	Native Village of	Native Village			Village of	Native Village
Program Element	TOTAL	Afognak	Akhiok	Chitina		Gulkana Village	Igingia Village	Iliamna	of Karluk
BUREAU OF INDIAN AFFAIRS	TOTAL	7 Hoghax	7 IKINOK	Cintina	Of Riuti Ruun	Guikana vinage	igiugig vinuge	THUTTHU	Orrearian
OPERATION OF INDIAN PROGRAMS									
TRIBAL GOVERNMENT									
Aid to Tribal Government (TPA)	3,292,313	156,583	117.083	139,408	104,322	2,164	147,131	152,423	126,502
New Tribes (TPA)	0	,	.,	,	- /-	,	., -	- / -	- 7,
Small Tribes Supplement (TPA)	0								
Road Maintenance (TPA)	0								
Total, Tribal Government	3,292,313	156,583	117,083	139,408	104,322	2,164	147,131	152,423	126,502
	- / - /		,,,,,,	,	- /-	,	, -	- , -	-,
HUMAN SERVICES									
Social Services (TPA)	43,688								
Indian Child Welfare Act (TPA)	0								
Housing Program (TPA)	0								
Human Services Tribal Design (TPA)	0								
Total, Human Services	43,688	0	0	0	0	0	0	0	0
	- 7,				-				
TRUST - NATURAL RESOURCES MANAGEMENT									
Natural Resources (TPA)	0								
Agriculture Program (TPA)	0								
Forestry Program (TPA)	0								
Water Resources Program (TPA)	0								
Wildlife & Parks Program (TPA)	0								
Energy & Minerals Program (TPA)	0								
Total, Trust-Natural Resources Management	0		0	0	0	0	0	0	0
TRUST - REAL ESTATE SERVICES									
Trust Services (TPA)	0								
Probate (TPA)	0								
RES Program (TPA)	0								
EQ Program (TPA)	0								
Alaskan Native Programs (TPA)	0								
Rights Protection (TPA)	0								
Total, Trust-Real Estate Services	0	0	0	0	0	0	0	0	0
PUBLIC SAFETY & JUSTICE									
Tribal Courts (TPA)	0								
Fire Protection (TPA)	0								
Total, Public Safety & Justice	0	0	0	0	0	0	0	0	0
, in the second									
COMMUNITY & ECONOMIC DEVELOPMENT									
Job Placement & Training (TPA)	3,476								
Economic Development (TPA)	1,933								
Total, Community & Economic Development	5,409	0	0	0	0	0	0	0	0
•									
EXECUTIVE DIRECTION & ADMINISTRATIVE SERVICES									
Administrative Services (TPA)	0								
Total, Executive Direction & Administrative Svcs	0	0	0	0	0	0	0	0	0
TOTAL, BUREAU OF INDIAN AFFAIRS OIP	3,341,410	156,583	117,083	139,408	104,322	2,164	147,131	152,423	126,502
								-	
BUREAU OF INDIAN EDUCATION									
OPERATION OF INDIAN EDUCATION PROGRAMS									
Johnson-O'Malley Assistance Grants (TPA)	7,791								
Tribal Colleges & Universities Supplements (TPA)	0								
Scholarships & Adult Education (TPA)	98,354			8,854	18,963			4,978	
TOTAL, BUREAU OF INDIAN EDUCATION OIEP	106,145	0	0	8,854	18,963	0	0	4,978	0
TOTAL CTGP	3,447,555	156,583	117,083	148,262	123,285	2,164	147,131	157,401	126,502

	1		1								1
ACCOUNT											
ACTIVITY				Mentasta							
Sub Activity	Agdaagux Tribe	King Salmon	Native Village	Traditional	Naknek Native	Newhalen	Nondalton	Village of Old	Native Village	Pedro Bay	Native Village
Program Element	of King Cove	Tribe	of Larsen Bay	Council	Village	Tribal Council	Village	Harbor	of Ouzinkie	Village	of Port Lions
BUREAU OF INDIAN AFFAIRS	or raing cove	11100	or Euroen Buy	Council	, mage	Triour countri	, mage	7141001	or ouzmine	, mage	orr orr Elons
OPERATION OF INDIAN PROGRAMS											
TRIBAL GOVERNMENT											
Aid to Tribal Government (TPA)	98,933	147,367	87,423	140,130	158,666	116,458	133,729	108,364	138,504	115,646	121,448
New Tribes (TPA)	,0,,55	117,507	07,123	1.0,150	150,000	110,150	133,727	100,501	150,501	110,010	121,110
Small Tribes Supplement (TPA)											
Road Maintenance (TPA)											
Total, Tribal Government	98,933	147,367	87,423	140,130	158,666	116,458	133,729	108,364	138,504	115,646	121,448
Total Tibal Government	,0,,000	117,007	07,120	110,100	120,000	110,100	100,727	100,001	100,001	110,010	121,110
HUMAN SERVICES											
Social Services (TPA)										42,155	
Indian Child Welfare Act (TPA)										12,133	
Housing Program (TPA)											
Human Services Tribal Design (TPA)											
Total, Human Services	0	0	0	0	0	0	0	0	0	42,155	0
Total Tunian Scivices	U	U	U	U	U	U	U	U	U	42,133	U
TRUST - NATURAL RESOURCES MANAGEMENT											
Natural Resources (TPA)											
Agriculture Program (TPA)											
Forestry Program (TPA)											
Water Resources Program (TPA)											
Wildlife & Parks Program (TPA)											
Energy & Minerals Program (TPA)	0	0	0	0		0	0				
Total, Trust-Natural Resources Management	0	0	0	0	0	0	0	0	0	0	(
TRUST - REAL ESTATE SERVICES											
Trust Services (TPA)											
Probate (TPA)											
RES Program (TPA)											
EQ Program (TPA)											
Alaskan Native Programs (TPA)											
Rights Protection (TPA)											
Total, Trust-Real Estate Services	0	0	0	0	0	0	0	0	0	0	0
BUDLIC CAPETY O HICTICE											
PUBLIC SAFETY & JUSTICE											
Tribal Courts (TPA)											
Fire Protection (TPA)											
Total, Public Safety & Justice	0	0	0	0	0	0	0	0	0	0	0
GOLDANIA PROVINCE PRO											
COMMUNITY & ECONOMIC DEVELOPMENT										2 :	
Job Placement & Training (TPA)										3,476	
Economic Development (TPA)											
Total, Community & Economic Development	0	0	0	0	0	0	0	0	0	3,476	0
EXECUTIVE DIRECTION & ADMINISTRATIVE SERVICES											
Administrative Services (TPA)											
Total, Executive Direction & Administrative Svcs	0	0	0	0	0	0	0	0	0	0	0
TOTAL, BUREAU OF INDIAN AFFAIRS OIP	98,933	147,367	87,423	140,130	158,666	116,458	133,729	108,364	138,504	161,277	121,448
BUREAU OF INDIAN EDUCATION											
OPERATION OF INDIAN EDUCATION PROGRAMS											
Johnson-O'Malley Assistance Grants (TPA)			5,600	2,191							
Tribal Colleges & Universities Supplements (TPA)											
Scholarships & Adult Education (TPA)			42,500	4,513						9,032	
TOTAL, BUREAU OF INDIAN EDUCATION OIEP	0	0	48,100	6,704	0	0	0	0	0	9,032	0
			135,523								
TOTAL CTGP	98,933	147,367		146,834	158,666	116,458	133,729	108,364	138,504	170,309	121,448

		1	1	1		1		
ACCOUNT								
ACTIVITY						Lesnoi		
Sub Activity	Salamatoff	South Naknek	Native Village	Native Village		Village/Woody	Kaguyak	Sun'aq Tribe of
Program Element	Tribe	Village	of Tazlina	of Tyonek	Ugashik Village		Village	Kodiak
BUREAU OF INDIAN AFFAIRS		-		,	0			
OPERATION OF INDIAN PROGRAMS								
TRIBAL GOVERNMENT								
Aid to Tribal Government (TPA)	124,357	145,958	115,507	125,697	2,807	148,914	151,882	164,907
New Tribes (TPA)								
Small Tribes Supplement (TPA)								
Road Maintenance (TPA)								
Total, Tribal Government	124,357	145,958	115,507	125,697	2,807	148,914	151,882	164,907
HUMAN SERVICES								
Social Services (TPA)				1,533				
Indian Child Welfare Act (TPA)								
Housing Program (TPA)								
Human Services Tribal Design (TPA)								
Total, Human Services	0	0	0	1,533	0	0	0	0
TRUST - NATURAL RESOURCES MANAGEMENT								
Natural Resources (TPA)								
Agriculture Program (TPA)								
Forestry Program (TPA)								
Water Resources Program (TPA)								
Wildlife & Parks Program (TPA)								
Energy & Minerals Program (TPA)	_	_			_	_		_
Total, Trust-Natural Resources Management	0	0	0	0	0	0	0	0
TRUST - REAL ESTATE SERVICES								
Trust Services (TPA)								
Probate (TPA)								
RES Program (TPA)								
EQ Program (TPA)								
Alaskan Native Programs (TPA)								
Rights Protection (TPA)								
Total, Trust-Real Estate Services	0	0	0	0	0	0	0	0
Total, Trust-Real Estate Stivites	U	U	0	U	U	U	0	U
PUBLIC SAFETY & JUSTICE								
Tribal Courts (TPA)								
Fire Protection (TPA)								
Total, Public Safety & Justice	0	0	0	0	0	0	0	0
		_						-
COMMUNITY & ECONOMIC DEVELOPMENT								
Job Placement & Training (TPA)								
Economic Development (TPA)		1,933						
Total, Community & Economic Development	0	1,933	0	0	0	0	0	0
		· ·						
EXECUTIVE DIRECTION & ADMINISTRATIVE SERVICES								
Administrative Services (TPA)								
Total, Executive Direction & Administrative Svcs	0	0	0	0	0	0	0	0
TOTAL, BUREAU OF INDIAN AFFAIRS OIP	124,357	147,891	115,507	127,230	2,807	148,914	151,882	164,907
BUREAU OF INDIAN EDUCATION								
OPERATION OF INDIAN EDUCATION PROGRAMS								
Johnson-O'Malley Assistance Grants (TPA)								
Tribal Colleges & Universities Supplements (TPA)								
Scholarships & Adult Education (TPA)				9,514				
TOTAL, BUREAU OF INDIAN EDUCATION OIEP	0	0	0	9,514	0	0	0	0
TOTAL CTGP	124,357	147,891	115,507	136,744	2,807	148,914	151,882	164,907

ACCOUNT	ALASKA	ı		T	T		T	I	T		
ACTIVITY	FAIRBANKS	Village of			Native Village						
	AGENCY	Anaktuvuk					Chalkyitsik	V:II	NI-4: X7:11		Kaktovik
Sub Activity Program Element	TOTAL	Pass	A:1- X7:11	A	of Atqasuk (Atkasook)	Beaver Village		Village of Dot Lake			Village
BUREAU OF INDIAN AFFAIRS	IUIAL	Pass	Anvik village	Arctic Village	(Alkasook)	Beaver village	village	Lake	of Eagle	Hughes Village	village
OPERATION OF INDIAN PROGRAMS											
TRIBAL GOVERNMENT											
Aid to Tribal Government (TPA)	1,759,099	61.816	159,103	40,098	55,785	139,912	116,669	106,506	117.093	20,742	103.935
New Tribes (TPA)	1,737,077	01,010	137,103	40,070	33,763	137,712	110,007	100,500	117,073	20,742	103,733
Small Tribes Supplement (TPA)	0										
Road Maintenance (TPA)	0										
Total, Tribal Government	1,759,099	61,816	159,103	40,098	55,785	139,912	116,669	106,506	117,093	20,742	103,935
	2,,	02,020	207,200	,			220,002	200,000	221,072	,-	
HUMAN SERVICES											
Social Services (TPA)	18,395										
Indian Child Welfare Act (TPA)	0										
Housing Program (TPA)	0										
Human Services Tribal Design (TPA)	0										
Total, Human Services	18,395	0	0	0	0	0	0	0	0	0	0
TRUST - NATURAL RESOURCES MANAGEMENT											
Natural Resources (TPA)	0										
Agriculture Program (TPA)	0										
Forestry Program (TPA)	0										
Water Resources Program (TPA)	0										
Wildlife & Parks Program (TPA)	0										
Energy & Minerals Program (TPA)	0										
Total, Trust-Natural Resources Management	0	0	0	0	0	0	0	0	0	0	0
TRUST - REAL ESTATE SERVICES											
Trust Services (TPA)	0										
Probate (TPA)	0										
RES Program (TPA)	26,556										
EQ Program (TPA)	0										
Alaskan Native Programs (TPA)	0										
Rights Protection (TPA)	26,556		0	0	0	0	0	0	0	0	
Total, Trust-Real Estate Services	20,550	0	0	U	U	U	0	U	0	U	U
PUBLIC SAFETY & JUSTICE											
Tribal Courts (TPA)	0										
Fire Protection (TPA)	0										
Total, Public Safety & Justice	0	0	0	0	0	0	0	0	0	0	0
Total, Fublic Safety & Justice	U	U	U	U	U	U	U	U	U	U	U
COMMUNITY & ECONOMIC DEVELOPMENT											
Job Placement & Training (TPA)	16,039										
Economic Development (TPA)	0,039										
Total, Community & Economic Development	16,039	0	0	0	0	0	0	0	0	0	0
, comment of the participation	10,007	0	•	· ·				· ·			
EXECUTIVE DIRECTION & ADMINISTRATIVE SERVICES					1						
Administrative Services (TPA)	0										
Total, Executive Direction & Administrative Svcs	0	0	0	0	0	0	0	0	0	0	0
TOTAL, BUREAU OF INDIAN AFFAIRS OIP	1,820,089	61,816	159,103	40,098	55,785	139,912	116,669	106,506	117,093	20,742	103,935
						ĺ					,
BUREAU OF INDIAN EDUCATION											
OPERATION OF INDIAN EDUCATION PROGRAMS					1						
Johnson-O'Malley Assistance Grants (TPA)	4,440		-		1						-
Tribal Colleges & Universities Supplements (TPA)	0										
Scholarships & Adult Education (TPA)	60,448		9,037								
TOTAL, BUREAU OF INDIAN EDUCATION OIEP	64,888	0	9,037	0	0	0	0	0	0	0	0
TOTAL CTGP	1,884,977	61,816	168,140	40,098	55,785	139,912	116,669	106,506	117,093	20,742	103,935

ACCOUNT		I		1		T			
ACTIVITY			Galena Village						
Sub Activity	Village of	Koyukuk	(Louden	Native Village	Northway	Native Village	Native Village	Rampart	Village of
Program Element	Kaltag	Native Village	Village)	Nuiqsut	Village	of Point Hope	of Point Lay	Village	Wainwright
BUREAU OF INDIAN AFFAIRS	Runug	rative vinage	vinage)	ruiqsut	v mage	or rount riope	or rome Easy	v mage	** uni ** right
OPERATION OF INDIAN PROGRAMS									
TRIBAL GOVERNMENT									
Aid to Tribal Government (TPA)	154,907	56,782	153,843	82,812	161,837	77,956	67,077	2,554	79,672
New Tribes (TPA)	15 1,5 07	50,702	100,010	02,012	101,057	77,550	07,077	2,00.	77,072
Small Tribes Supplement (TPA)									
Road Maintenance (TPA)									
Total, Tribal Government	154,907	56,782	153,843	82,812	161.837	77,956	67,077	2,554	79,672
Total Tibul Government	101,507	00,702	100,010	02,012	101,007	7.1,500	07,077	2,00	.,,,,,
HUMAN SERVICES									
Social Services (TPA)						18,395			
Indian Child Welfare Act (TPA)						10,575			
Housing Program (TPA)									
Human Services Tribal Design (TPA)									
Total, Human Services	0	0	0	0	0	18,395	0	0	0
Total, Human Services	- U		V	- U		10,000	- C		
TRUST - NATURAL RESOURCES MANAGEMENT		1							
Natural Resources (TPA)									
Agriculture Program (TPA)									
Forestry Program (TPA)									
Water Resources Program (TPA)									
Wildlife & Parks Program (TPA)									
Energy & Minerals Program (TPA)									
Total, Trust-Natural Resources Management	0	0	0	0	0	0	0	0	0
Total, Trust Natural Resources Management	V	V	V	· ·	V	V	· ·		
TRUST - REAL ESTATE SERVICES									
Trust Services (TPA)									
Probate (TPA)									
RES Program (TPA)							26,556		
EQ Program (TPA)									
Alaskan Native Programs (TPA)									
Rights Protection (TPA)									
Total, Trust-Real Estate Services	0	0	0	0	0	0	26,556	0	0
			-						
PUBLIC SAFETY & JUSTICE									
Tribal Courts (TPA)									
Fire Protection (TPA)									
Total, Public Safety & Justice	0	0	0	0	0	0	0	0	0
Total, Tubic burce, to vasice	- U	,	· ·	, and the second		v	· ·		
COMMUNITY & ECONOMIC DEVELOPMENT									
Job Placement & Training (TPA)	6,969					9,070			
Economic Development (TPA)						-,0			
Total, Community & Economic Development	6,969	0	0	0	0	9,070	0	0	0
	0,5 0,5		-			2,010			
EXECUTIVE DIRECTION & ADMINISTRATIVE SERVICES									
Administrative Services (TPA)									
Total, Executive Direction & Administrative Svcs	0	0	0	0	0	0	0	0	0
TOTAL, BUREAU OF INDIAN AFFAIRS OIP	161,876	56,782	153,843	82,812	161,837	105,421	93,633	2,554	79,672
BUREAU OF INDIAN EDUCATION									
OPERATION OF INDIAN EDUCATION PROGRAMS									
Johnson-O'Malley Assistance Grants (TPA)						4,440			
Tribal Colleges & Universities Supplements (TPA)		1				,			
Scholarships & Adult Education (TPA)						44,411			7,000
TOTAL, BUREAU OF INDIAN EDUCATION OIEP	0	0	0	0	0		0	0	

								1		1		
ACCOUNT	ALASKA								77 . 1 1			NY -2 X221
ACTIVITY	BETHEL	Akiachak							Kasigluk		Organized	Native Village
Sub Activity	AGENCY	Native	Akiak Native	Village of	Village of	Chuloonawick	Emmonak	Native Village	Traditional	Native Village	Village of	of
Program Element	TOTAL	Community	Community	Aniak	Atmautluak	Native Village	Village	of Georgetown	Elders Council	of Kongiganak	Kwethluk	Kwigillingok
BUREAU OF INDIAN AFFAIRS												
OPERATION OF INDIAN PROGRAMS												
TRIBAL GOVERNMENT Aid to Tribal Government (TPA)	2,373,016	83,469	2.298	106,976	119,398	177,700	112.047	3,128	120,548	68,404	106,799	107.091
New Tribes (TPA)	2,3/3,016	,	2,298	100,976	119,398	1//,/00	112,047	3,128	120,348	08,404	106,799	107,091
Small Tribes Supplement (TPA)	0											
Road Maintenance (TPA)	0											
Total, Tribal Government	2,373,016		2,298	106,976	119,398	177,700	112,047	3,128	120,548	68,404	106,799	107,091
Total, Tribal Government	2,3/3,010	65,409	2,290	100,970	119,396	177,700	112,047	3,120	120,546	00,404	100,799	107,091
HUMAN SERVICES												
Social Services (TPA)	0											
Indian Child Welfare Act (TPA)	0											
Housing Program (TPA)	0											
Human Services Tribal Design (TPA)	0											
Total, Human Services	0		0	0	0	0	0	0	0	0	0	-
Total, Human Services	U	U	U	U	U	U	U	U		U	U	,
TRUST - NATURAL RESOURCES MANAGEMENT								+				
Natural Resources (TPA)	0											
Agriculture Program (TPA)	0							+				
Forestry Program (TPA)	0											
Water Resources Program (TPA)	0											
Wildlife & Parks Program (TPA)	0											
Energy & Minerals Program (TPA)	0											
Total, Trust-Natural Resources Management	0	0	0	0	0	0	0	0	0	0	0	(
Total, Trust Natural Resources Management	,	· ·	· ·	V	V	· ·	V			V		· ·
TRUST - REAL ESTATE SERVICES												
Trust Services (TPA)	0											
Probate (TPA)	0											
RES Program (TPA)	0											
EQ Program (TPA)	0											
Alaskan Native Programs (TPA)	0											
Rights Protection (TPA)	0											
Total, Trust-Real Estate Services	0		0	0	0	0	0	0	0	0	0	(
Total, Trust Real Estate Services	Ū	· ·	v	0	•	v				Ü		
PUBLIC SAFETY & JUSTICE												
Tribal Courts (TPA)	0											
Fire Protection (TPA)	0											
Total, Public Safety & Justice	0		0	0	0	0	0	0	0	0	0	(
Total, Tubic barely consider	Ū	· ·	v	0	•	v				Ü		
COMMUNITY & ECONOMIC DEVELOPMENT												
Job Placement & Training (TPA)	18,756						12,418					
Economic Development (TPA)	0						,					
Total, Community & Economic Development	18,756	0	0	0	0	0	12,418	0	0	0	0	(
	,			· ·								
EXECUTIVE DIRECTION & ADMINISTRATIVE SERVICES												
Administrative Services (TPA)	8,000											
Total, Executive Direction & Administrative Svcs	8,000	0	0	0	0	0	0	0	0	0	0	(
, , , , , , , , , , , , , , , , , , , ,	- ,								<u>_</u>			
TOTAL, BUREAU OF INDIAN AFFAIRS OIP	2,399,772	83,469	2,298	106,976	119,398	177,700	124,465	3,128	120,548	68,404	106,799	107,091
	, , , , =		, , , ,	,		, , ,			.,			, , , , ,
BUREAU OF INDIAN EDUCATION												
OPERATION OF INDIAN EDUCATION PROGRAMS												
Johnson-O'Malley Assistance Grants (TPA)	0											
Tribal Colleges & Universities Supplements (TPA)	0											
Scholarships & Adult Education (TPA)	27,943						27,943					
TOTAL, BUREAU OF INDIAN EDUCATION OIEP	27,943	0	0	0	0	0	27,943	0	0	0	0	(
	,						,					

LOCOLINE			T .	T .	ı			ı	1	T .	1	
ACCOUNT				NY X7711			mid tomatic					
ACTIVITY				Native Village			Pitka's Point					
Sub Activity		Native Village		of		Native Village	Traditional	Village of		Native Village		Native Village
Program Element	of Mekoryuk	of Napaskiak	of Nightmute	Nunapitchuk	Ohagamiut	of Paimiut	Council	Sleetmute	ut Tribe	of Tununak	Native Village	of Chuathbaluk
BUREAU OF INDIAN AFFAIRS												
OPERATION OF INDIAN PROGRAMS												
TRIBAL GOVERNMENT												
Aid to Tribal Government (TPA)	112,044	75,721	116,739	117,003	164,946	3,368	163,193	132,779	64,689	106,327	178,641	129,708
New Tribes (TPA)	· ·	ĺ í	Í	ĺ						,	The state of the s	, in the second
Small Tribes Supplement (TPA)												
Road Maintenance (TPA)												
Total, Tribal Government	112,044	75,721	116,739	117,003	164,946	3,368	163,193	132,779	64,689	106,327	178,641	129,708
Total, Tribal Government	112,044	73,721	110,737	117,003	104,740	3,300	105,175	152,777	04,002	100,527	170,041	127,700
HUMAN SERVICES												
Social Services (TPA)												
Indian Child Welfare Act (TPA)												
Housing Program (TPA)												
Human Services Tribal Design (TPA)					_			_				
Total, Human Services	0	0	0	0	0	0	0	0	0	0	0	0
TRUCT NATURAL DECOURGES MANAGEMENT									1			1
TRUST - NATURAL RESOURCES MANAGEMENT												
Natural Resources (TPA)												
Agriculture Program (TPA)												1
Forestry Program (TPA)												
Water Resources Program (TPA)												
Wildlife & Parks Program (TPA)												
Energy & Minerals Program (TPA)												
Total, Trust-Natural Resources Management	0	0	0	0	0	0	0	0	0	0	0	0
, ,												
TRUST - REAL ESTATE SERVICES												
Trust Services (TPA)												
Probate (TPA)												
RES Program (TPA)												
EQ Program (TPA)												
Alaskan Native Programs (TPA)												
Rights Protection (TPA)					_			_				
Total, Trust-Real Estate Services	0	0	0	0	0	0	0	0	0	0	0	0
PUBLIC SAFETY & JUSTICE												
Tribal Courts (TPA)												
Fire Protection (TPA)												
Total, Public Safety & Justice	0	0	0	0	0	0	0	0	0	0	0	0
COMMUNITY & ECONOMIC DEVELOPMENT												
Job Placement & Training (TPA)								6,338				
Economic Development (TPA)								0,550				
Total, Community & Economic Development	0	0	0	0	0	0	0	6,338	0	0	0	0
Zonn, Community & Debronne Development		0			0	0		0,550		U		,
EXECUTIVE DIRECTION & ADMINISTRATIVE SERVICES						+			1		<del> </del>	<u> </u>
Administrative Services (TPA)								8,000				
Total, Executive Direction & Administrative Svcs	0	0	0	0	0	0	0			0	0	0
Zacoure Direction & Administrative Sves	U	U	U	U	U	U	U	0,000	U	U	U	U
TOTAL, BUREAU OF INDIAN AFFAIRS OIP	112,044	75,721	116,739	117,003	164,946	3,368	163,193	147,117	64,689	106,327	178,641	129,708
Total, sensite of month in inition	112,044	75,721	110,757	117,005	101,740	2,500	100,173	147,117	04,007	100,527	170,041	127,700
BUREAU OF INDIAN EDUCATION									1		1	
OPERATION OF INDIAN EDUCATION PROGRAMS									1		<del> </del>	
Johnson-O'Malley Assistance Grants (TPA)	1	1							<del> </del>		<del>                                     </del>	1
									-		-	
Tribal Colleges & Universities Supplements (TPA)		1							1		1	1
Scholarships & Adult Education (TPA)												
TOTAL, BUREAU OF INDIAN EDUCATION OIEP	0	0	0	0	0	0	0	0	0	0	0	0
<u> </u>	1	1	I	1	l .	1		l .	1	1	1	1
TOTAL CTGP	112,044	75,721	116,739	117,003	164,946	3,368	163,193	147,117	64,689	106,327	178,641	129,708

ACCOUNT	ALASKA	I	I	I			I
ACTIVITY	NOME						
		N. C. NEH. C	N. C. NEH. C	N. C. NEH. C.	NI C NUIL C	NI C NEW C	NI C NEH C
Sub Activity	AGENCY			Native Village of			
Program Element	TOTAL	Ambler	Buckland	Kiana	Kivalina	Kobuk	Noatak
BUREAU OF INDIAN AFFAIRS							
OPERATION OF INDIAN PROGRAMS							
TRIBAL GOVERNMENT							
Aid to Tribal Government (TPA)	493,654		126,538	105,703	59,089	122,859	77,439
New Tribes (TPA)	0						
Small Tribes Supplement (TPA)	0						
Road Maintenance (TPA)	0						
Total, Tribal Government	493,654	2,026	126,538	105,703	59,089	122,859	77,439
HUMAN SERVICES							
Social Services (TPA)	0						
Indian Child Welfare Act (TPA)	0						
Housing Program (TPA)	0						
Human Services Tribal Design (TPA)	0						
Total, Human Services	0		0	0	0	0	0
TRUST - NATURAL RESOURCES MANAGEMENT							
Natural Resources (TPA)	0						
Agriculture Program (TPA)	0						
Forestry Program (TPA)	0						
Water Resources Program (TPA)	0						
Wildlife & Parks Program (TPA)	0						
Energy & Minerals Program (TPA)	0						
Total, Trust-Natural Resources Management	0	0	0	0	0	0	0
TRUST - REAL ESTATE SERVICES							
Trust Services (TPA)	0						
Probate (TPA)	0						
RES Program (TPA)	0						
EQ Program (TPA)	0						
Alaskan Native Programs (TPA)	0						
Rights Protection (TPA)	0						
Total, Trust-Real Estate Services	0		0	0	0	0	0
Total, Trust-Real Estate Services	U	U	U	U	U	U	U
PUBLIC SAFETY & JUSTICE							
Tribal Courts (TPA)	0						
Fire Protection (TPA)	0						
	0		0	0	0	0	0
Total, Public Safety & Justice	U	U	U	U	U	U	U
COMMUNITY & ECONOMIC DEVELOPMENT							
COMMUNITY & ECONOMIC DEVELOPMENT	0						
Job Placement & Training (TPA)							
Economic Development (TPA)	0					^	0
Total, Community & Economic Development	0	0	0	0	0	0	0
EXECUTIVE DIRECTION & ADMINISTRATIVE SERVICES							
Administrative Services (TPA)	0						
Total, Executive Direction & Administrative Svcs	0	0	0	0	0	0	0
TOTAL, BUREAU OF INDIAN AFFAIRS OIP	493,654	2,026	126,538	105,703	59,089	122,859	77,439
BUREAU OF INDIAN EDUCATION						<del> </del>	
OPERATION OF INDIAN EDUCATION PROGRAMS							
Johnson-O'Malley Assistance Grants (TPA)	0						
Tribal Colleges & Universities Supplements (TPA)	0						
				2.111			
Scholarships & Adult Education (TPA)  TOTAL, BUREAU OF INDIAN EDUCATION OIEP	3,111 3,111	0	0	3,111 <b>3,111</b>	0	0	0
101AL, BUREAU OF INDIAN EDUCATION OIEF	3,111	U	U	3,111	U	U	U
TOTAL CTGP	496,765	2,026	126,538	108,814	59,089	122,859	77,439

ACCOUNT	ALASKA	Angoon				Hydaburg				1
ACTIVITY	SOUTHEAST	Community		Douglas Indian	Hoonah Indian	Cooperative	Chilkat Indian	Petersburg		Wrangell
Sub Activity	AGENCY	Association	Craig Tribal	Association	Association	Association	Village	Indian		Cooperative
Program Element	TOTAL	(IRA)	Association	(IRA)	(IRA)	(IRA)	(Klukwan)	Association	Skagway Village	Association
BUREAU OF INDIAN AFFAIRS	IOIAL	(IKA)	Association	(IKA)	(IKA)	(IKA)	(Kiukwaii)	Association	Skagway village	Association
OPERATION OF INDIAN PROGRAMS										
TRIBAL GOVERNMENT										
Aid to Tribal Government (TPA)	1,050,672	132,855	98,466	59,692	163,770	205,781	109,705	118,168	120,698	41,537
New Tribes (TPA)	0	132,033	70,400	37,072	103,770	203,761	107,703	110,100	120,070	41,557
Small Tribes Supplement (TPA)	0									
Road Maintenance (TPA)	0									
Total, Tribal Government	1,050,672	132,855	98,466	59,692	163,770	205,781	109,705	118,168	120,698	41,537
Total Tibal Government	1,000,072	102,000	>0,100	23,032	100,770	200,701	105,702	110,100	120,050	11,007
HUMAN SERVICES										
Social Services (TPA)	3,087			3,087						
Indian Child Welfare Act (TPA)	0			- /						
Housing Program (TPA)	0									
Human Services Tribal Design (TPA)	0									
Total, Human Services	3,087	0	0	3,087	0	0	0	0	0	0
TRACE NATIONAL PROOFE SECURITY SECURITY										
TRUST - NATURAL RESOURCES MANAGEMENT										
Natural Resources (TPA)	0									
Agriculture Program (TPA)	0									
Forestry Program (TPA)	0									
Water Resources Program (TPA)	0									
Wildlife & Parks Program (TPA)	0									
Energy & Minerals Program (TPA)	0	0	0	0	0	0	0	0	0	0
Total, Trust-Natural Resources Management	U	U	U	0	0	U	U	0	U	U
TRUST - REAL ESTATE SERVICES										
Trust Services (TPA)	0									
Probate (TPA)	0									
RES Program (TPA)	0									
EQ Program (TPA)	0									
Alaskan Native Programs (TPA)	0									
Rights Protection (TPA)	0									
Total, Trust-Real Estate Services	0	0	0	0	0	0	0	0	0	0
,						-				
PUBLIC SAFETY & JUSTICE										
Tribal Courts (TPA)	0									
Fire Protection (TPA)	0									
Total, Public Safety & Justice	0	0	0	0	0	0	0	0	0	0
·										
COMMUNITY & ECONOMIC DEVELOPMENT										
Job Placement & Training (TPA)	61,592			22,092			30,000	5,000		4,500
Economic Development (TPA)	0									
Total, Community & Economic Development	61,592	0	0	22,092	0	0	30,000	5,000	0	4,500
EXECUTIVE DIRECTION & ADMINISTRATIVE SERVICES	2									
Administrative Services (TPA)	0									
Total, Executive Direction & Administrative Svcs	0	0	0	0	0	0	0	0	0	0
		- U		U	U	· ·	· ·	0		0
TOTAL, BUREAU OF INDIAN AFFAIRS OIP	1,115,351	132,855	98,466	84,871	163,770	205,781	139,705	123,168	120,698	46,037
BUREAU OF INDIAN EDUCATION										
OPERATION OF INDIAN EDUCATION PROGRAMS										
Johnson-O'Malley Assistance Grants (TPA)	32,858	-		-				32,858		
Tribal Colleges & Universities Supplements (TPA)	0									
Scholarships & Adult Education (TPA)	46,183			21,183			10,000			7,000
TOTAL, BUREAU OF INDIAN EDUCATION OIEP	79,041	0	0	21,183	0	0	10,000	40,858	0	7,000
TOTAL CTGP	1,194,392	132,855	98,466	106,054	163,770	205,781	149,705	164,026	120,698	53,037
TOTAL CIGE	1,194,392	132,833	98,466	100,054	103,//0	205,/81	149,/05	104,020	120,698	55,05/

## CTGP Breakout FY 2022 Enacted (Dollars)

ACCOUNT		1			1	1			1		
ACTIVITY		Sac & Fox Tribe		Bad River Band		Forest County		St. Croix	Sokaogon	Stockbridge	
Sub Activity	MIDWEST		Minnesota	of Chippewa	Lac Courte	Potawatomi	Red Cliff Band of	Chippewa	Chippewa	Munsee	Ho-Chunk
Program Element	TOTAL	Iowa	Chippewa Tribe	Indians	Oreilles	Community	Chippewa	Indians	Community	Community	Nation
BUREAU OF INDIAN AFFAIRS	IOIAL	Iowa	Chippewa 1110e	mutans	Ofenies	Community	Chippewa	Ilidialis	Community	Community	Nation
OPERATION OF INDIAN PROGRAMS											
TRIBAL GOVERNMENT											
Aid to Tribal Government (TPA)	3,509,788	267,072	254,596		183,856					38,043	
New Tribes (TPA)	0,507,788		234,370		103,030					30,043	
Small Tribes Supplement (TPA)	0										
Road Maintenance (TPA)	0										
Total, Tribal Government	3,509,788		254,596	0	183,856	0	0	0	0	38,043	0
Total, Tribai Government	2,507,700	201,012	254,570	V	100,000		U	· ·	V	20,042	•
HUMAN SERVICES											
Social Services (TPA)	1,096,920										
Indian Child Welfare Act (TPA)	610,106						92,373	104,862	46,000	64,264	127,279
Housing Program (TPA)	0.00,100						72,373	101,002	10,000	0.,20.	127,277
Human Services Tribal Design (TPA)	0										
Total, Human Services	1,707,026		0	0	0	0	92,373	104,862	46,000	64,264	127,279
	-,,.=0						7_,0.0		,	0.,_0.	,
TRUST - NATURAL RESOURCES MANAGEMENT											
Natural Resources (TPA)	250,427										
Agriculture Program (TPA)	0										
Forestry Program (TPA)	29,210									29,210	
Water Resources Program (TPA)	0										
Wildlife & Parks Program (TPA)	97,584										
Energy & Minerals Program (TPA)	0										
Total, Trust-Natural Resources Management	377,221	0	0	0	0	0	0	0	0	29,210	0
_											
TRUST - REAL ESTATE SERVICES											
Trust Services (TPA)	215,000										215,000
Probate (TPA)	0										
RES Program (TPA)	150,000										
EQ Program (TPA)	0										
Alaskan Native Programs (TPA)	0										
Rights Protection (TPA)	0										
Total, Trust-Real Estate Services	365,000	0	0	0	0	0	0	0	0	0	215,000
PUBLIC SAFETY & JUSTICE											
Tribal Courts (TPA)	1,870,850						187,744	71,483	32,542		
Fire Protection (TPA)	111,619						22,308	15,672		23,369	
Total, Public Safety & Justice	1,982,469	0	0	0	0	0	210,052	87,155	32,542	23,369	0
COMMUNITY & ECONOMIC DEVELOPMENT											
Job Placement & Training (TPA)	103,942			2,419				43,923			
Economic Development (TPA)	0										
Total, Community & Economic Development	103,942	0	0	2,419	0	0	0	43,923	0	0	0
EXECUTIVE DIRECTION & ADMINISTRATIVE SERVICES											
Administrative Services (TPA)	56,628							12,294			
Total, Executive Direction & Administrative Svcs	56,628	0	0	0	0	0	0	12,294	0	0	0
MODELY PURPLEY OF THE PROPERTY	0.402.024				102.054		202 (25	- 10 1	=0 = 15	4.5.006	212.250
TOTAL, BUREAU OF INDIAN AFFAIRS OIP	8,102,074	267,072	254,596	2,419	183,856	0	302,425	248,234	78,542	154,886	342,279
DUDE ALL OF PROVIDENCE PROVI				1							
BUREAU OF INDIAN EDUCATION					-	-					
OPERATION OF INDIAN EDUCATION PROGRAMS	214 224			1	1	1	1	26.000	20.071	21.525	<b>50.500</b>
Johnson-O'Malley Assistance Grants (TPA)	214,396							36,388	38,971	31,725	78,500
Tribal Colleges & Universities Supplements (TPA)	98,421			224121	0.1.53	122.22	216	98,421	06.50	144.55	124772
Scholarships & Adult Education (TPA)	1,508,869			224,181	9,163		216,515	121000	86,605	144,524	134,143
TOTAL, BUREAU OF INDIAN EDUCATION OIEP	1,821,686	0	0	224,181	9,163	132,921	216,515	134,809	125,576	176,249	212,643
TOTAL CTCD	0.022.700	267,072	254,596	226,600	193,019	122.021	518,940	383,043	204,118	221 125	EE 4 022
TOTAL, CTGP	9,923,760	207,072	254,596	220,600	193,019	132,921	518,940	383,043	204,118	331,135	554,922

ACCOUNT		I	I	Shakopee	1	1	1	1		1
ACTIVITY	Upper Sioux	Lower Sioux	Prairie Island	Mdewakanton	Menominee		Hannahville	Saginaw	Keweenaw Bay	Nottawaseppi
Sub Activity	Indian	Indian	Indian	Sioux	Indian Tribe of	Bay Mills Indian	Indian	Chippewa Indian	Indian	Huron Band of
Program Element	Community	Community	Community	Community	Wisconsin	Community	Community	Tribe	Community	the Potawatomi
BUREAU OF INDIAN AFFAIRS	Community	Community	Community	Community	WISCONSIII	Community	Community	11100	Community	the rotawatomi
OPERATION OF INDIAN PROGRAMS										
TRIBAL GOVERNMENT										
Aid to Tribal Government (TPA)	8,399	41,733	190,729	6,664	191,246	97,395	567,176			4,789
New Tribes (TPA)	0,377	11,733	170,727	0,001	171,210	71,373	307,170			1,705
Small Tribes Supplement (TPA)										
Road Maintenance (TPA)										
Total, Tribal Government	8,399	41,733	190,729	6,664	191,246	97,395	567,176	0	0	4,789
	0,277	12,.00		0,00	,	,,,,,,,,,,,,,,,,,,,,,,,,,,,,,,,,,,,,,,,	,			1,102
HUMAN SERVICES										
Social Services (TPA)	20,000	106,713				70,529		233,186	347,848	
Indian Child Welfare Act (TPA)	20,000					70,529		48,947		
Housing Program (TPA)										
Human Services Tribal Design (TPA)										
Total, Human Services	40,000	106,713	0	0	0	141,058	0	282,133	347,848	0
TRUST - NATURAL RESOURCES MANAGEMENT										
Natural Resources (TPA)								17,623		
								17,023		
Agriculture Program (TPA) Forestry Program (TPA)										
Water Resources Program (TPA)										
Wildlife & Parks Program (TPA)						97,584				
Energy & Minerals Program (TPA)						97,384				
Total, Trust-Natural Resources Management	0	0	0	0	0	97,584	0	17,623	0	0
Total, Trust-Natural Resources Management	U	U	U	0	U	27,304	U	17,025	U	U
TRUST - REAL ESTATE SERVICES										
Trust Services (TPA)										
Probate (TPA)										
RES Program (TPA)				150,000						
EQ Program (TPA)				,						
Alaskan Native Programs (TPA)										
Rights Protection (TPA)										
Total, Trust-Real Estate Services	0	0	0	150,000	0	0	0	0	0	0
PUBLIC SAFETY & JUSTICE										
Tribal Courts (TPA)	10,500	39,125				386,104		91,376	300,519	
Fire Protection (TPA)								50,270		
Total, Public Safety & Justice	10,500	39,125	0	0	0	386,104	0	141,646	300,519	0
COMMUNITY & ECONOMIC DEVELOPMENT										
Job Placement & Training (TPA)										
Economic Development (TPA)										
Total, Community & Economic Development	0	0	0	0	0	0	0	0	0	0
EXECUTIVE DIRECTION & ADMINISTRATIVE SERVICES										
Administrative Services (TPA)								44,334		
Total, Executive Direction & Administrative Svcs	0	0	0	0	0	0	0		0	0
Total, Executive Direction & Administrative Svcs	U	U	U	0	U	U	U	44,554	U	U
TOTAL, BUREAU OF INDIAN AFFAIRS OIP	58,899	187,571	190,729	156,664	191,246	722,141	567,176	485,736	648,367	4,789
BUREAU OF INDIAN EDUCATION										
OPERATION OF INDIAN EDUCATION PROGRAMS										
Johnson-O'Malley Assistance Grants (TPA)								25,812		
Tribal Colleges & Universities Supplements (TPA)										
Scholarships & Adult Education (TPA)						112,973		4,000	43,438	
TOTAL, BUREAU OF INDIAN EDUCATION OIEP	0	0	0	0	0	112,973	0	29,812	43,438	0
TOTAL CTCD	50 000	107.571	100 730	150.004	101 246	925 114	5(7.17)	515 540	(01.005	4 700
TOTAL, CTGP	58,899	187,571	190,729	156,664	191,246	835,114	567,176	515,548	691,805	4,789

## **CTGP Breakout** FY 2022 Enacted

(Dollars)

ACTIVITY	ACCOUNT			
Sub Activity			Pokagon Band of	Little Traverse
Program Element		Lac Vieux Desert		
BUREAU OF INDIAN PAFAIRS				
OPERATION OF INDIAN PROGRAMS				
TRIBAL GOVERNMENT				
New Tribes (TPA)				
Small Tribes Supplement (TPA)	Aid to Tribal Government (TPA)	63,100	1,453,200	141,790
Road Maintenance (TPA)				
Total, Tribal Government				
HUMAN SERVICES   Social Services (TPA)   83,000   235,66     Indian Child Welfare Act (TPA)   83,000   235,66     Indian Child Welfare Act (TPA)   83,000   235,66     Indian Child Welfare Act (TPA)   83,000   235,66     Human Services Tribal Design (TPA)   118,852   0   225,66     TRUST - NATURAL RESOURCES MANAGEMENT   Natural Resources (TPA)   232,86     Agriculture Program (TPA)   232,86     Foresty Program (TPA)				
Social Services (TPA)	Total, Tribal Government	63,100	1,453,200	141,790
Social Services (TPA)	HIIMAN SEDVICES			
Indian Child Welfare Act (TPA)		83 000		235 644
Housing Program (TPA)		,		233,044
Human Services Tribal Design (TPA)		33,632		
Total, Human Services				
Natural Resources (TPA)   232,86		118,852	0	235,644
Natural Resources (TPA)   232,86	·			
Agriculture Program (TPA)   Forestry Program (TPA)   Water Resources Program (TPA)   Water Resources Program (TPA)				
Forestry Program (TPA)				232,804
Water Resources Program (TPA)   Wildlife & Parks Program (TPA)				
Wildlife & Parks Program (TPA)				
Energy & Minerals Program (TPA)				
Total, Trust-Natural Resources Management				
TRUST - REAL ESTATE SERVICES Trust Services (TPA) Probate (TPA) RES Program (TPA) BOUNDAME OF PROGRAM (TPA) RES Program (TPA) Alaskan Native Programs (TPA) Rights Protection (TPA) Rights Protection (TPA)  Total, Trust-Real Estate Services  0 0 0  PUBLIC SAFETY & JUSTICE Tribal Courts (TPA) Total, Public Safety & Justice  COMMUNITY & ECONOMIC DEVELOPMENT Job Placement & Training (TPA) Total, Community & Economic Development  Total, Community & Economic Development  ST,600  EXECUTIVE DIRECTION & ADMINISTRATIVE SERVICES Administrative Services (TPA) Total, Executive Direction & Administrative Sves  0 0 0 1,277,31  BUREAU OF INDIAN AFFAIRS OIP TOTAL, BUREAU OF INDIAN AFFAIRS OIP Tribal Colleges & Universities Supplements (TPA) Scholarships & Adult Education (TPA) Total, DUREAU OF INDIAN EDUCATION OIP TITIAL BUREAU OF INDIAN EDUCATION OIP Tribal Colleges & Universities Supplements (TPA) Scholarships & Adult Education (TPA) TOTAL, BUREAU OF INDIAN EDUCATION OIP 111,600 291,86 TOTAL, BUREAU OF INDIAN EDUCATION OIP 111,600 0 291,86 TOTAL, BUREAU OF INDIAN EDUCATION OIP 111,600 0 291,86 TOTAL, BUREAU OF INDIAN EDUCATION OIP 111,600 0 291,86 TOTAL, BUREAU OF INDIAN EDUCATION OIP 111,600 0 291,86		Δ.	Λ	222 004
Trust Services (TPA)   Probate (TPA)   RES Program (TPA)	Total, Trust-Natural Resources Management	U	U	232,804
Trust Services (TPA)   Probate (TPA)   RES Program (TPA)	TRUST - REAL ESTATE SERVICES			
Probate (TPA)   RES Program (TPA)   RES Program (TPA)   RES Program (TPA)   Responsible (TPA)   Responsible (TPA)   Rights Protection (TPA)   Responsible (TPA)   Respon				
RES Program (TPA)   EQ Program (TPA)   Alaskan Native Programs (TPA)				
Alaskan Native Programs (TPA)   Rights Protection (TPA)   O   O				
Rights Protection (TPA)   Total, Trust-Real Estate Services   0   0   0				
Total, Trust-Real Estate Services			-	-
PUBLIC SAFETY & JUSTICE				
Tribal Courts (TPA)   84,380   667,07	Total, Trust-Real Estate Services	0	0	0
Tribal Courts (TPA)   84,380   667,07	DUDI IC CAPETY & HICTICE			
Fire Protection (TPA)   Total, Public Safety & Justice   84,380   0   667,07		0.1.200		667.077
Total, Public Safety & Justice		84,380		667,077
COMMUNITY & ECONOMIC DEVELOPMENT		04.200	0	((7,077
Job Placement & Training (TPA)	Total, Fublic Safety & Justice	84,380	U	00/,0//
Job Placement & Training (TPA)	COMMUNITY & ECONOMIC DEVELOPMENT			
Economic Development (TPA)   Total, Community & Economic Development   57,600   0		57 600		
Total, Community & Economic Development   57,600   0		37,000		
EXECUTIVE DIRECTION & ADMINISTRATIVE SERVICES  Administrative Services (TPA)  Total, Executive Direction & Administrative Svcs  0 0 0  TOTAL, BUREAU OF INDIAN AFFAIRS OIP  323,932 1,453,200 1,277,31  BUREAU OF INDIAN EDUCATION  OPERATION OF INDIAN EDUCATION PROGRAMS  Johnson-O'Malley Assistance Grants (TPA)  Tribal Colleges & Universities Supplements (TPA)  Scholarships & Adult Education (TPA)  TOTAL, BUREAU OF INDIAN EDUCATION OIEP  111,600 0 291,80		57,600	0	0
Administrative Services (TPA)  Total, Executive Direction & Administrative Svcs  0 0 0 1 TOTAL, BUREAU OF INDIAN AFFAIRS OIP  BUREAU OF INDIAN EDUCATION  OPERATION OF INDIAN EDUCATION PROGRAMS  Johnson-O'Malley Assistance Grants (TPA)  Tribal Colleges & Universities Supplements (TPA)  Scholarships & Adult Education (TPA)  TOTAL, BUREAU OF INDIAN EDUCATION OIEP  111,600 0 291,80				
Total, Executive Direction & Administrative Svcs   0   0   0				
TOTAL, BUREAU OF INDIAN AFFAIRS OIP   323,932   1,453,200   1,277,31				
BUREAU OF INDIAN EDUCATION  OPERATION OF INDIAN EDUCATION PROGRAMS  Johnson-O'Malley Assistance Grants (TPA)  Tribal Colleges & Universities Supplements (TPA)  Scholarships & Adult Education (TPA)  TOTAL, BUREAU OF INDIAN EDUCATION OIEP  111,600  291,80  291,80	Total, Executive Direction & Administrative Svcs	0	0	0
BUREAU OF INDIAN EDUCATION  OPERATION OF INDIAN EDUCATION PROGRAMS  Johnson-O'Malley Assistance Grants (TPA)  Tribal Colleges & Universities Supplements (TPA)  Scholarships & Adult Education (TPA)  TOTAL, BUREAU OF INDIAN EDUCATION OIEP  111,600  291,80  291,80	TOTAL DUDE ALLOE INDIAN A FEATIRE OIL	222.022	1 452 200	1 277 215
OPERATION OF INDIAN EDUCATION PROGRAMS         3,000           Johnson-O'Malley Assistance Grants (TPA)         3,000           Tribal Colleges & Universities Supplements (TPA)         5           Scholarships & Adult Education (TPA)         108,600         291,80           TOTAL, BUREAU OF INDIAN EDUCATION OIEP         111,600         0         291,80	TOTAL, BUKEAU OF INDIAN AFFAIRS UIP	323,932	1,453,200	1,277,315
OPERATION OF INDIAN EDUCATION PROGRAMS         3,000           Johnson-O'Malley Assistance Grants (TPA)         3,000           Tribal Colleges & Universities Supplements (TPA)         5           Scholarships & Adult Education (TPA)         108,600         291,80           TOTAL, BUREAU OF INDIAN EDUCATION OIEP         111,600         0         291,80	BUREAU OF INDIAN EDUCATION			
Johnson-O'Malley Assistance Grants (TPA)   3,000				
Tribal Colleges & Universities Supplements (TPA) Scholarships & Adult Education (TPA)  TOTAL, BUREAU OF INDIAN EDUCATION OIEP  108,600 291,80 291,80		3 000		
Scholarships & Adult Education (TPA)         108,600         291,80           TOTAL, BUREAU OF INDIAN EDUCATION OIEP         111,600         0         291,80		3,000		
TOTAL, BUREAU OF INDIAN EDUCATION OIEP 111,600 0 291,80		108 600		291,806
			0	291,806
TOTAL CTGP 435.532 1.453.200 1.560.12	,	,000	v	
1,755,200 1,757,11	TOTAL, CTGP	435,532	1,453,200	1,569,121

ACCOUNT						I	1			
ACTIVITY		Fort Mojave					Fort McDermott			
Sub Activity	WESTERN	Indian Tribe of	Chemehuevi	Pascua Yaqui	San Carlos	Fallon Paiute-	Paiute-Shoshone	Lovelock Paiute	Pyramid Lake	Summit Lake
Program Element	TOTAL	Arizona	Indian Tribe	Tribe of Arizona	Apache Tribe	Shoshone Tribe	Tribe	Tribe	Paiute Tribe	Paiute Tribe
BUREAU OF INDIAN AFFAIRS	TOTAL	7 H IZOHU	maian mice	THE OF THE COM	ripuene rribe	Shoshone Tribe	11100	11100	Tulute Tilloc	Turate Tribe
OPERATION OF INDIAN PROGRAMS										
TRIBAL GOVERNMENT										
Aid to Tribal Government (TPA)	1,513,152			85,748	61,032			41,800		152,403
New Tribes (TPA)	0			, in the second	,			, in the second		, in the second
Smal Tribes Supplement (TPA)	0									
Road Maintenance (TPA)	2,020							2,020		
Total, Tribal Government	1,515,172	0	0	85,748	61,032	0	0	43,820	0	152,403
HUMAN SERVICES										
Social Services (TPA)	2,230,605			385,245	632,136			98,000		
Indian Child Welfare Act (TPA)	557,463		18,591	67,036	115,000			78,000		
Housing Program (TPA)	0		10,571	07,030	113,000					
Human Services Tribal Design (TPA)	0									
Total, Human Services	2,788,068	0	18,591	452,281	747,136	0	0	98,000	0	0
TRUST - NATURAL RESOURCES MANAGEMENT	Z 40 521				40.5==					
Natural Resources (TPA)	648,791				49,573					
Agriculture Program (TPA)	287,085 1,392,662				167,085		-			
Forestry Program (TPA)	1,392,662				1,247,662					
Water Resources Program (TPA)	V				105.042					
Wildlife & Parks Program (TPA)	105,043				105,043					
Energy & Minerals Program (TPA)  Total, Trust-Natural Resources Management	2,433,581	0	0	0	1,569,363	0	0	0	0	0
Total, Trust-Natural Resources Management	2,433,381	U	U	U	1,509,505	U	U	U	U	U
TRUST - REAL ESTATE SERVICES										
Trust Services (TPA)	192,556									
Probate (TPA)	0									
RES Program (TPA)	40,603				40,603					
EQ Program (TPA)	0									
Alaskan Native Programs (TPA)	0									
Rights Protection (TPA)	378				378					
Total, Trust-Real Estate Services	233,537	0	0	0	40,981	0	0	0	0	0
PUBLIC SAFETY & JUSTICE										
Tribal Courts (TPA)	2,595,807			702,821	811,554			19,781		
Fire Protection (TPA)	0			/-	- /			- /		
Total, Public Safety & Justice	2,595,807	0	0	702,821	811,554	0	0	19,781	0	0
COMMUNITY & ECONOMIC DEVELOPMENT										
Job Placement & Training (TPA)	750,777			20,000	336,852					
Economic Development (TPA)	91,788			***	91,788					
Total, Community & Economic Development	842,565	0	0	20,000	428,640	0	0	0	0	0
EXECUTIVE DIRECTION & ADMINISTRATIVE SERVICES										
Administrative Services (TPA)	0									
Total, Executive Direction & Administrative Svcs	0	0	0	0	0	0	0	0	0	0
TOTAL, BUREAU OF INDIAN AFFAIRS OIP	10,408,729	0	18,591	1,260,850	3,658,706	0	0	161,601	0	152,403
BUREAU OF INDIAN EDUCATION										
OPERATION OF INDIAN EDUCATION PROGRAMS										
Johnson-O'Malley Assistance Grants (TPA)	458,606				345,512					
Tribal Colleges & Universities Supplements (TPA)	0				2.0,012					
Scholarships & Adult Education (TPA)	1,411,080	221,353	97,443	226,711		58,094	34,276		96,490	
TOTAL, BUREAU OF INDIAN EDUCATION OIEP	1,869,686	221,353	97,443		345,512	58,094				0
TOTAL, BIA OIP & BIE OIEP	12,278,415	221,353	116,034	1,487,561	4,004,218	58,094	34,276	161,601	96,490	152,403
TOTAL, DIA OH & DIE OHI	14,470,415	221,353	110,034	1,407,301	4,004,218	30,094	34,2/0	101,001	90,490	152,403

## **CTGP Breakout** FY 2022 Enacted

(Dollars)

ACCOUNT			Confederated							
ACTIVITY			Tribes of the							
Sub Activity	Walker River	Yomba	Goshute	Hopi Tribe of			Hualapai Indian		Tonto-Apache	Kaibab Band of
Program Element	Paiute Tribe	Shoshone Tribe	Reservation	Arizona	Nation	Havasupai Tribe	Tribe	Indian Tribe	Tribe of Arizona	Paiute Indians
BUREAU OF INDIAN AFFAIRS										
OPERATION OF INDIAN PROGRAMS										
TRIBAL GOVERNMENT										
Aid to Tribal Government (TPA)		122,610		192,366		200,838	117,035	79,766	88,545	65,168
New Tribes (TPA)										
Smal Tribes Supplement (TPA)										
Road Maintenance (TPA)										
Total, Tribal Government	0	122,610	0	192,366	0	200,838	117,035	79,766	88,545	65,168
HUMAN SERVICES										
Social Services (TPA)		6,840		489,384	109,000	40,000	140,000		60,000	25,000
Indian Child Welfare Act (TPA)		0,010		220,836		12,000	20,000		,	8,000
Housing Program (TPA)						12,000	,,,,,,			0,000
Human Services Tribal Design (TPA)										
Total, Human Services	0	6,840	0	710,220	145,000	52,000	160,000	0	60,000	33,000
TRUST - NATURAL RESOURCES MANAGEMENT				100.000						
Natural Resources (TPA)				469,218			80,000	50,000		
Agriculture Program (TPA)							120,000			
Forestry Program (TPA)							145,000			
Water Resources Program (TPA)										
Wildlife & Parks Program (TPA)										
Energy & Minerals Program (TPA)										
Total, Trust-Natural Resources Management	0	0	0	469,218	0	0	345,000	50,000	0	0
TRUST - REAL ESTATE SERVICES										
Trust Services (TPA)				192,556						
Probate (TPA)				1,2,000						
RES Program (TPA)										
EQ Program (TPA)										
Alaskan Native Programs (TPA)										
Rights Protection (TPA)										
Total, Trust-Real Estate Services	0	0	0	192,556	0	0	0	0	0	
Total, Trust Real Estate Services		J	J	1,52,666	J	v	- U			
PUBLIC SAFETY & JUSTICE										
Tribal Courts (TPA)				400,113	260,538	25,000	50,000			60,000
Fire Protection (TPA)				, in the second	, in the second	, in the second				ĺ í
Total, Public Safety & Justice	0	0	0	400,113	260,538	25,000	50,000	0	0	60,000
COMMUNITY & ECONOMIC DEVELOPMENT										
Job Placement & Training (TPA)			5,000	333,010						
Economic Development (TPA)										
Total, Community & Economic Development	0	0	5,000	333,010	0	0	0	0	0	0
EXECUTIVE DIRECTION & ADMINISTRATIVE SERVICES										
Administrative Services (TPA)									1	1
Total, Executive Direction & Administrative Svcs	0	0	0	0	0	0	0	0	0	0
,										
TOTAL, BUREAU OF INDIAN AFFAIRS OIP	0	129,450	5,000	2,297,482	405,538	277,838	672,035	129,766	148,545	158,168
BUREAU OF INDIAN EDUCATION										
OPERATION OF INDIAN EDUCATION PROGRAMS										
Johnson-O'Malley Assistance Grants (TPA)			23,094				20,000			20,000
Tribal Colleges & Universities Supplements (TPA)			23,094				20,000			20,000
Scholarships & Adult Education (TPA)	94,764		24,000	477,949			20,000			10,000
TOTAL, BUREAU OF INDIAN EDUCATION OIEP	94,764	0	47,094	477,949		0	40,000	0	0	
TOTAL DE LA CONTROL DE CANTON CIEN	74,704	· ·	47,074	477,545		0	40,000			23,000
TOTAL, BIA OIP & BIE OIEP	94,764	129,450	52,094	2,775,431	405,538	277,838	712,035	129,766	148,545	188,168

ACCOUNT				I
ACTIVITY				
Sub Activity	Las Vegas Paiute	Moapa Band of	Paiute Indian	Reno-Sparks
Program Element	Indians	Paiute Indians	Tribe of Utah	Indian Colony
BUREAU OF INDIAN AFFAIRS	maians	Tutate matans	Tribe of Ctair	maian colony
OPERATION OF INDIAN PROGRAMS				
TRIBAL GOVERNMENT				
Aid to Tribal Government (TPA)	109,102	30,922	165,817	
New Tribes (TPA)				
Smal Tribes Supplement (TPA)				
Road Maintenance (TPA)				
Total, Tribal Government	109,102	30,922	165,817	0
HUMAN SERVICES				
Social Services (TPA)	40,000	80,000	125,000	
Indian Child Welfare Act (TPA)	40,000	10,000	50,000	
Housing Program (TPA)		10,000	30,000	
Human Services Tribal Design (TPA)				
Total, Human Services	40,000	90,000	175,000	0
Total, Human Scrvices	40,000	70,000	175,000	· ·
TRUST - NATURAL RESOURCES MANAGEMENT				
Natural Resources (TPA)				
Agriculture Program (TPA)				
Forestry Program (TPA)				
Water Resources Program (TPA)				
Wildlife & Parks Program (TPA)				
Energy & Minerals Program (TPA)				
Total, Trust-Natural Resources Management	0	0	0	0
TRUST - REAL ESTATE SERVICES				
Trust Services (TPA)				
Probate (TPA)				
RES Program (TPA)				
EQ Program (TPA)				
Alaskan Native Programs (TPA)				
Rights Protection (TPA)				
Total, Trust-Real Estate Services	0	0	0	0
PUBLIC SAFETY & JUSTICE				
Tribal Courts (TPA)	6,000	60,000	200,000	
Fire Protection (TPA)				
Total, Public Safety & Justice	6,000	60,000	200,000	0
COMMUNITY & ECONOMIC DEVELOPMENT				
Job Placement & Training (TPA)				55,915
Economic Development (TPA)				00,710
Total, Community & Economic Development	0	0	0	55,915
EXECUTIVE DIRECTION & ADMINISTRATIVE SERVICES				
Administrative Services (TPA)  Total, Executive Direction & Administrative Svcs	0	0	0	0
Iotal, Executive Direction & Administrative Svcs	U	U	V	U
TOTAL, BUREAU OF INDIAN AFFAIRS OIP	155,102	180,922	540,817	55,915
BUREAU OF INDIAN EDUCATION				
OPERATION OF INDIAN EDUCATION PROGRAMS				
Johnson-O'Malley Assistance Grants (TPA)			50,000	
Tribal Colleges & Universities Supplements (TPA)				
Scholarships & Adult Education (TPA)			50,000	
TOTAL, BUREAU OF INDIAN EDUCATION OIEP	0	0	100,000	0
TOTAL, BIA OIP & BIE OIEP	155,102	180,922	640,817	55,915
TOTAL, DIA OH & DIE UIEF	155,102	100,922	040,817	33,913

	PACIFIC									
ACCOUNT	CENTRAL								Cachil DeHe	
ACTIVITY	CALIFORNIA	Scotts Valley	Berry Creek		Dia Candri	Dia Vallari		Cold Saminos	Band of Wintun	Cortina
				0.11.31	Big Sandy	Big Valley		Cold Springs		
Sub Activity	AGENCY	Band of Pomo	Rancheria of	Guidiville	Rancheria of	Rancheria of		Rancheria of	Indians-Colusa	Rancheria of
Program Element	TOTAL	Indians	Maidu Indians	Rancheria	Mono Indians	Pomo Indians	Lytton Rancheria	Mono Indians	Rancheria	Wintun Indians
BUREAU OF INDIAN AFFAIRS										
OPERATION OF INDIAN PROGRAMS										
TRIBAL GOVERNMENT										
Aid to Tribal Government (TPA)	7,816,315	3,000	111,565	242,575	179,597	178,550	191,831	155,763	174,682	199,32
New Tribes (TPA)	0									
Small Tribes Supplement (TPA)	0									
Road Maintenance (TPA)	0									
Total, Tribal Government	7,816,315	3,000	111,565	242,575	179,597	178,550	191,831	155,763	174,682	199,32
,	77	-,	,	,	. /	-,	. ,		7	,-
HUMAN SERVICES										
Social Services (TPA)	0									
Indian Child Welfare Act (TPA)	79,542									
Housing Program (TPA)	77,542									
	0									
Human Services Tribal Design (TPA)	70.542	0	Δ.	Δ.	0	0			Δ.	
Total, Human Services	79,542	0	0	0	0	0	0	0	0	
TRUCT NATURAL REQUIRCES MANAGEMENT		1			1			1	1	
TRUST - NATURAL RESOURCES MANAGEMENT		1			1			1	1	
Natural Resources (TPA)	0									
Agriculture Program (TPA)	0								1	
Forestry Program (TPA)	0									
Water Resources Program (TPA)	0									
Wildlife & Parks Program (TPA)	0									
Energy & Minerals Program (TPA)	0									
Total, Trust-Natural Resources Management	0	0	0	0	0	0	0	0	0	
Total, Trase (dear at resources) (Annagement	, and the second	,		V			· ·			
TRUST - REAL ESTATE SERVICES										
Trust Services (TPA)	0									
Probate (TPA)	0									
RES Program (TPA)	0									
EQ Program (TPA)	0									
Alaskan Native Programs (TPA)	0									
Rights Protection (TPA)	0									
Total, Trust-Real Estate Services	0	0	0	0	0	0	0	0	0	
PUBLIC SAFETY & JUSTICE										
Tribal Courts (TPA)	0									
Fire Protection (TPA)	0									
Total, Public Safety & Justice	0	0	0	0	0	0	0	0	0	
,					-			-		
COMMUNITY & ECONOMIC DEVELOPMENT										
Job Placement & Training (TPA)	0									
Economic Development (TPA)	0									
Total, Community & Economic Development	0		0	0	0	0	0	0	0	
Total, Community & Economic Development	0	U	U	U	U	U	U	U	U	
EVECUTIVE DIDECTION & ADMINISTRATOR SERVICES		-						<del> </del>	-	
EXECUTIVE DIRECTION & ADMINISTRATIVE SERVICES		1						1	1	
Administrative Services (TPA)	0									
Total, Executive Direction & Administrative Svcs	0	0	0	0	0	0	0	0	0	
TOTAL, BUREAU OF INDIAN AFFAIRS OIP	7,895,857	3,000	111,565	242,575	179,597	178,550	191,831	155,763	174,682	199,32
BUREAU OF INDIAN EDUCATION										
OPERATION OF INDIAN EDUCATION PROGRAMS										
Johnson-O'Malley Assistance Grants (TPA)	0	]					· · · · · · · · · · · · · · · · · · ·	1		
Tribal Colleges & Universities Supplements (TPA)	0									
Scholarships & Adult Education (TPA)	0									
TOTAL, BUREAU OF INDIAN EDUCATION OIEP		0	0	0	0	0	0	0	0	
, , , , , , , , , , , , , , , , , , ,		,	V	V		Ů				
TOTAL CTGP	7,895,857	3,000	111,565	242,575	179,597	178,550	191,831	155,763	174,682	199,32

ACCOUNT ACTIVITY Sub Activity Program Element BUREAU OF INDIAN AFFAIRS	Cloverdale	D.I.		Grindstone						Fort
ACTIVITY Sub Activity Program Element		D 1:		Grindstone						
Sub Activity Program Element										Independence
Program Element		Robinson	Enterprise	Rancheria of			Jackson Rancheria	Chicken Ranch	Cahto-	Indian
	Rancheria of	Rancheria of	Rancheria of	Wintun-Wailaki	Benton Paiute	Hopland Band of	of Me-Wuk	Rancheria of Me-	Laytonville	Community of
DUDE ALLOE INDIAN AFFAIRS	Pomo Indians	Pomo Indians	Maidu Indians	Indians	Reservation	Pomo Indians	Indians	Wuk Indians	Rancheria	Paiute Indians
BUKEAU OF INDIAN AFFAIKS										
OPERATION OF INDIAN PROGRAMS										
TRIBAL GOVERNMENT										
Aid to Tribal Government (TPA)	191,107	163,050	191,249	183,960	206,400	3,000	153,217	200,368	188,367	196,717
New Tribes (TPA)	. ,	,		/		- /		,		
Small Tribes Supplement (TPA)										
Road Maintenance (TPA)										
Total, Tribal Government	191,107	163,050	191,249	183,960	206,400	3,000	153,217	200,368	188,367	196,717
Total, Tribar Government	171,107	100,000	171,247	105,700	200,100	2,000	150,217	200,000	100,507	170,711
HUMAN SERVICES										-
Social Services (TPA)										
	40				125				22.070	
Indian Child Welfare Act (TPA)	42				125				22,879	
Housing Program (TPA)										
Human Services Tribal Design (TPA)										
Total, Human Services	42	0	0	0	125	0	0	0	22,879	(
										ļ
TRUST - NATURAL RESOURCES MANAGEMENT										
Natural Resources (TPA)										
Agriculture Program (TPA)										
Forestry Program (TPA)										
Water Resources Program (TPA)										
Wildlife & Parks Program (TPA)										-
Energy & Minerals Program (TPA)										
Total, Trust-Natural Resources Management	0	0	0	0	0	0	0	0	0	
Total, Trust-Natural Resources Management	U	U	U	U	U	U	U	U	U	
TRUST - REAL ESTATE SERVICES										
Trust Services (TPA)										
Probate (TPA)										
RES Program (TPA)										
EQ Program (TPA)										
Alaskan Native Programs (TPA)										
Rights Protection (TPA)										
Total, Trust-Real Estate Services	0	0	0	0	0	0	0	0	0	(
PUBLIC SAFETY & JUSTICE										
Tribal Courts (TPA)										
Fire Protection (TPA)										-
Total, Public Safety & Justice	0	0	0	0	0	0	0	0	0	
Total, I ubite Safety & Justice	Ų.	· ·		0	V	V	V		V	
COMMUNITY & ECONOMIC DEVELOPMENT										
Job Placement & Training (TPA)										+
Economic Development (TPA)										
	0	0	0			0		0		
Total, Community & Economic Development	0	0	0	0	0	0	0	0	0	
EXECUTIVE DIRECTION & ADMINISTRATIVE SERVICES										
Administrative Services (TPA)										
Total, Executive Direction & Administrative Svcs	0	0	0	0	0	0	0	0	0	(
TOTAL, BUREAU OF INDIAN AFFAIRS OIP	191,149	163,050	191,249	183,960	206,525	3,000	153,217	200,368	211,246	196,717
										1
BUREAU OF INDIAN EDUCATION										
OPERATION OF INDIAN EDUCATION PROGRAMS										
Johnson-O'Malley Assistance Grants (TPA)										
Tribal Colleges & Universities Supplements (TPA)		1								
Scholarships & Adult Education (TPA)		1				1	1			1
TOTAL, BUREAU OF INDIAN EDUCATION OIEP	0	0	0	0	0	0	0	0	0	
TOTAL, BOREAU OF INDIAN EDUCATION OIEI	U	U	U	U	U	U	U	U	U	
	191,149	163,050	191,249	183,960	206,525	3,000	153,217	200,368	211,246	196,71

## **CTGP Breakout** FY 2022 Enacted

(Dollars)

	1		T	1		1					
ACCOUNT							Picayune				
	Manahaatan	MC 441-4			M 1 4 -	Deeleente Den d	_		D - 4 4 37-11		C:11-
ACTIVITY	Manchester	Middletown			Mechoopda		Rancheria of		Redwood Valley		Greenville
Sub Activity	Band of Pomo	Rancheria of	Ione Band of			of Nomlaki		Potter Valley			Rancheria of
Program Element	Indians	Pomo Indians	Miwok Indians	of Owens Valley	Rancheria	Indians	Indians	Tribe	Pomo Indians	Indian Tribes	Maidu Indians
BUREAU OF INDIAN AFFAIRS											
OPERATION OF INDIAN PROGRAMS											
TRIBAL GOVERNMENT											
Aid to Tribal Government (TPA)	204,582	164,434	183,740	199,805	234,410	194,367	205,889	212,132	198,402	39,036	171,351
New Tribes (TPA)	- /	- , -	,	,	- / -	,,,,,,,,,,,,,,,,,,,,,,,,,,,,,,,,,,,,,,,	,	, -			. ,
Small Tribes Supplement (TPA)									1		
Road Maintenance (TPA)										-	
Total, Tribal Government	204 592	164 424	102 740	199,805	224 410	104 267	205 000	212 122	198,402	39,036	171 251
Total, Tribal Government	204,582	164,434	183,740	199,805	234,410	194,367	205,889	212,132	198,402	39,030	171,351
HUMAN SERVICES											
Social Services (TPA)											
Indian Child Welfare Act (TPA)		4,050		15,500							
Housing Program (TPA)											
Human Services Tribal Design (TPA)											
Total, Human Services	0	4,050	0	15,500	0	0	0	0	0	0	0
		.,050	Ů	10,000	·	v	, and the second	V			
TRUST - NATURAL RESOURCES MANAGEMENT	+			1		1			<del>                                     </del>	+	1
	1					1			<del> </del>	<del> </del>	1
Natural Resources (TPA)	1										
Agriculture Program (TPA)											
Forestry Program (TPA)											
Water Resources Program (TPA)											
Wildlife & Parks Program (TPA)											
Energy & Minerals Program (TPA)											
Total, Trust-Natural Resources Management	0	0	0	0	0	0	0	0	0	0	0
Total, Trust Natural Resources Management			0	V	V	V	V	V		•	,
TRUST - REAL ESTATE SERVICES											
Trust Services (TPA)									<del> </del>	<del>                                     </del>	
Probate (TPA)											
RES Program (TPA)											
EQ Program (TPA)											
Alaskan Native Programs (TPA)											
Rights Protection (TPA)											
Total, Trust-Real Estate Services	0	0	0	0	0	0	0	0	0	0	0
PUBLIC SAFETY & JUSTICE											
Tribal Courts (TPA)									1		
Fire Protection (TPA)										+	
	0	0	0	0	0	0	0	0	0	0	0
Total, Public Safety & Justice	0	0	0	0	0	0	0	0	0	U	0
COLORIDAD A PROMOVA PR									<u> </u>	<b></b>	
COMMUNITY & ECONOMIC DEVELOPMENT									<u> </u>	<u> </u>	
Job Placement & Training (TPA)											
Economic Development (TPA)											
Total, Community & Economic Development	0	0	0	0	0	0	0	0	0	0	0
·											
EXECUTIVE DIRECTION & ADMINISTRATIVE SERVICES	1			1		1			1	1	1
Administrative Services (TPA)	1					<del> </del>			<del> </del>	<u> </u>	1
Total, Executive Direction & Administrative Svcs	0	0	0	0	0	0	0	0	0	0	0
Total, Executive Direction & Auministrative Sves	U	U	U	U	U	U	U	U	U	U	U
TOTAL DUDE AN OF DIDLAN AFFADO OF	201 702	160 101	102 7 10	215.00	224 :: 0	10127	207.000	212.55	100 105	20.024	484
TOTAL, BUREAU OF INDIAN AFFAIRS OIP	204,582	168,484	183,740	215,305	234,410	194,367	205,889	212,132	198,402	39,036	171,351
BUREAU OF INDIAN EDUCATION											
OPERATION OF INDIAN EDUCATION PROGRAMS	<u> </u>										<u> </u>
Johnson-O'Malley Assistance Grants (TPA)								-			-
Tribal Colleges & Universities Supplements (TPA)											
Scholarships & Adult Education (TPA)	1								1		
TOTAL, BUREAU OF INDIAN EDUCATION OIEP	0	0	0	0	0	0	0	0	0	0	0
TOTAL, DOREAU OF INDIAN EDUCATION OF	U	U	U	U	U	U	U	U	U	0	U
1	1		l .	1		1			<b></b>	4	1
TOTAL CTGP	204,582	168,484	183,740	215,305	234,410	194,367	205,889	212,132	198,402	39,036	171,351

				1	1				ı	1
ACCOUNT										
ACTIVITY			Paiute-Shoshone	Magnetarin		Sherwood Valley		Elem Indian	Tuolumne Band	
	m 11 36	m 1 D: 1 1:		Mooretown	C 11C . XX 11		m : r ::			
Sub Activity		Tule River Indian	of the Lone Pine	Rancheria of	California Valley	Rancheria of	Tejon Indian		of Me-Wuk	Wilton Miwok
Program Element	Rancheria	Tribe	Reservation	Maidu Indians	Miwok Tribe	Pomo Indians	Tribe	Indians	Indians	Rancheria
BUREAU OF INDIAN AFFAIRS										
OPERATION OF INDIAN PROGRAMS										
TRIBAL GOVERNMENT										
Aid to Tribal Government (TPA)	196,779	406,038	201,032	269,367	212,435	3,000	160,764	208,824	170,146	108,678
New Tribes (TPA)										
Small Tribes Supplement (TPA)										
Road Maintenance (TPA)										
Total, Tribal Government	196,779	406,038	201,032	269,367	212,435	3,000	160,764	208,824	170,146	108,678
HUMAN SERVICES										
Social Services (TPA)										
Indian Child Welfare Act (TPA)										
Housing Program (TPA)										
Human Services Tribal Design (TPA)										
Total, Human Services Total, Human Services	0	0	0	0	0	0	0	0	0	
Total, Hullan Services	U	U	U	U	U	U	U	U	U	
TRUST - NATURAL RESOURCES MANAGEMENT		<del>                                     </del>				<del>                                     </del>				
Natural Resources (TPA)										
Agriculture Program (TPA)										
Forestry Program (TPA)										
Water Resources Program (TPA)										
Wildlife & Parks Program (TPA)										
Energy & Minerals Program (TPA)										
Total, Trust-Natural Resources Management	0	0	0	0	0	0	0	0	0	(
									-	
TRUST - REAL ESTATE SERVICES										
Trust Services (TPA)										
Probate (TPA)										
RES Program (TPA)										
EQ Program (TPA)										
Alaskan Native Programs (TPA)										
Rights Protection (TPA)										
Total, Trust-Real Estate Services	0	0	0	0	0	0	0	0	0	(
PUBLIC SAFETY & JUSTICE										
Tribal Courts (TPA)										
Fire Protection (TPA)										
Total, Public Safety & Justice	0	0	0	0	0	0	0	0	0	(
•										
COMMUNITY & ECONOMIC DEVELOPMENT										
Job Placement & Training (TPA)										
Economic Development (TPA)				1					1	
Total, Community & Economic Development	0	0	0	0	0	0	0	0	0	
Total, Community & Economic Development	0	U	U	U	U	U	U	U	U	
EXECUTIVE DIRECTION & ADMINISTRATIVE SERVICES										
Administrative Services (TPA)		<del> </del>				1	1		1	
	0	0	0	0	0	0	0	0	0	
Total, Executive Direction & Administrative Svcs	0	0	0	0	0	0	0	0	U	
TOTAL DUDE AN OF DEPLAY AREA TO OID	10: ===	106000	201.022	200 202	212 :	7.000	160 551	200 02 1	150 - 11	100 (=0
TOTAL, BUREAU OF INDIAN AFFAIRS OIP	196,779	406,038	201,032	269,367	212,435	3,000	160,764	208,824	170,146	108,678
BUREAU OF INDIAN EDUCATION										
OPERATION OF INDIAN EDUCATION PROGRAMS										
									1	
Johnson-O'Malley Assistance Grants (TPA)										
Johnson-O'Malley Assistance Grants (TPA) Tribal Colleges & Universities Supplements (TPA)										
Johnson-O'Malley Assistance Grants (TPA) Tribal Colleges & Universities Supplements (TPA) Scholarships & Adult Education (TPA)	0	0	0	0	0	0	0	0	0	) (
Johnson-O'Malley Assistance Grants (TPA) Tribal Colleges & Universities Supplements (TPA)	0	0	0	0	0	0	0	0	0	) (

### CTGP Breakout FY 2022 Enacted (Dollars)

_	T	T	I	
ACCOUNT				
ACTIVITY	Habematolel	Coyote Valley	Bridgeport	Death Valley
Sub Activity	Pomo of Upper	Band of Pomo	Paiute Indian	Timbi-Sha
Program Element	Lake	Indians	Colony	Shoshone Band
BUREAU OF INDIAN AFFAIRS	Lake	ilidialis	Colony	Shoshone Band
OPERATION OF INDIAN PROGRAMS				
TRIBAL GOVERNMENT	172.040	189,319	207.401	107.016
Aid to Tribal Government (TPA)	172,048	189,319	207,491	187,919
New Tribes (TPA)				
Small Tribes Supplement (TPA)				
Road Maintenance (TPA)	4=4 0 40	100.010		10=01
Total, Tribal Government	172,048	189,319	207,491	187,919
HUMAN SERVICES				
Social Services (TPA)				
Indian Child Welfare Act (TPA)		36,946		
Housing Program (TPA)				
Human Services Tribal Design (TPA)				
Total, Human Services	0	36,946	0	
TRUST - NATURAL RESOURCES MANAGEMENT				
Natural Resources (TPA)				
Agriculture Program (TPA)				
Forestry Program (TPA)				
Water Resources Program (TPA)				
Wildlife & Parks Program (TPA)				
Energy & Minerals Program (TPA)				
Total, Trust-Natural Resources Management	0	0	0	(
Total, Trust Tatarat Resources Management		, and the second	· ·	,
TRUST - REAL ESTATE SERVICES				
Trust Services (TPA)				
Probate (TPA)				
RES Program (TPA)				
EQ Program (TPA)				
Alaskan Native Programs (TPA)				
Rights Protection (TPA)				
Total, Trust-Real Estate Services	0	0	0	(
Total, Trust-Real Estate Services	U	U	U	,
PUBLIC SAFETY & JUSTICE				
Tribal Courts (TPA)				
Fire Protection (TPA)	0	0	0	-
Total, Public Safety & Justice	0	0	0	
COMPANY A ECONOMIC PENT OPHENT				
COMMUNITY & ECONOMIC DEVELOPMENT				
Job Placement & Training (TPA)				
Economic Development (TPA)				
Total, Community & Economic Development	0	0	0	(
EXECUTIVE DIRECTION & ADMINISTRATIVE SERVICES				
Administrative Services (TPA)				
Total, Executive Direction & Administrative Svcs	0	0	0	
TOTAL, BUREAU OF INDIAN AFFAIRS OIP	172,048	226,265	207,491	187,919
BUREAU OF INDIAN EDUCATION				
OPERATION OF INDIAN EDUCATION PROGRAMS				
Johnson-O'Malley Assistance Grants (TPA)				
Tribal Colleges & Universities Supplements (TPA)				
Scholarships & Adult Education (TPA)				
TOTAL, BUREAU OF INDIAN EDUCATION OIEP	0	0	0	
. ,		, and the same of		
TOTAL CTGP	172,048	226,265	207,491	187,919
1011III 0101	1 / 2,040	220,203	201,771	107,917

	PACIFIC			1					1	1	
ACCOUNT	NORTHERN										
ACTIVITY	CALIFORNIA								Bear River Band	Quartz Valley	
Sub Activity	AGENCY	Alturas Indian	Fort Bidwell		Big Lagoon	Resighini	Blue Lake	Elk Valley	of Rohnerville	Indian	
Program Element	TOTAL	Rancheria		Pit River Tribe	0 0	Rancheria	Rancheria	Rancheria	Rancheria	Community	Wiyott Tribe
BUREAU OF INDIAN AFFAIRS	TOTAL	Kaliciiciia	Reservation	Tit Kivei Tilbe	Kanchena	Kancheria	Kancheria	Kancheria	Kancheria	Community	Wiyou iiioc
OPERATION OF INDIAN PROGRAMS											
TRIBAL GOVERNMENT											
Aid to Tribal Government (TPA)	1,347,899	194,921	149,529	105,885	221.080	198,574	172,261	3,000	56,000	12,111	64,553
New Tribes (TPA)	1,547,677	174,721	147,327	105,005	221,000	170,574	172,201	3,000	30,000	12,111	04,555
Small Tribes Supplement(TPA)	0										
Road Maintenance (TPA)	6,750										
Total, Tribal Government	1,354,649	194,921	149,529	105,885	221,080	198,574	172,261	3,000	56,000	12,111	64,553
Total Tribut Government	1,001,015	17.1,721	1.5,025	100,000	221,000	1,0,0,1	1/2,201	2,000	20,000	12,111	0.,000
HUMAN SERVICES											
Social Services (TPA)	350.035		10,000			5,000	8,391		192,172	92,472	40,000
Indian Child Welfare Act (TPA)	156,002		10,000	15,152		2,000	2,946		2,000	58,704	40,000
Housing Program (TPA)	0		,	,		_,,,,,,	=,,		_,,,,,		,
Human Services Tribal Design (TPA)	0										
Total, Human Services	506,037	0	20,000	15,152	0	7,000	11,337	0	194,172	151,176	80,000
	,						(		ĺ ,		
TRUST - NATURAL RESOURCES MANAGEMENT											
Natural Resources (TPA)	0										
Agriculture Program (TPA)	28,050	1,500		26,550							
Forestry Program (TPA)	52,000		52,000								
Water Resources Program (TPA)	0										
Wildlife & Parks Program (TPA)	0										
Energy & Minerals Program (TPA)	0										
Total, Trust-Natural Resources Management	80,050	1,500	52,000	26,550	0	0	0	0		0	0
TRUST - REAL ESTATE SERVICES											
Trust Services (TPA)	2,615						2,615				
Probate (TPA)	0										
RES Program (TPA)	0										
EQ Program (TPA)	1,544						1,544				
Alaskan Native Programs (TPA)	0										
Rights Protection (TPA)	5,398						5,398				
Total, Trust-Real Estate Services	9,557	0	0	0	0	0	9,557	0	(	0	O O
PUBLIC SAFETY & JUSTICE	0.004						0.054				50
Tribal Courts (TPA)	8,924	4.000	11.650	1.250		10.000	8,874			22.250	50
Fire Protection (TPA)	111,001 119,925	4,000 <b>4,000</b>		1,250 1,250	0	10,000 <b>10,000</b>	1,378 10,252	0		33,250	
Total, Public Safety & Justice	119,925	4,000	11,050	1,250	U	10,000	10,252	U	(	33,250	48,023
COMMUNITY & ECONOMIC DEVELOPMENT									<del> </del>	+	
Job Placement & Training (TPA)	86,247		10,000	17,442			34,421		6,438	3 14,630	2,000
Economic Development (TPA)	4,650		10,000	17,442			34,421		0,430	14,030	50
Total, Community & Economic Development	90,897	0	10,000	17,442	0	0	34,421	0	6,438	3 14,630	
1 otal, Continuity & Economic Development	90,897	U	10,000	17,442	U	U	34,421	U	0,438	14,030	2,050
EXECUTIVE DIRECTION & ADMINISTRATIVE SERVICES									1	+	
Administrative Services (TPA)	0								1	+	
Total, Executive Direction & Administrative Svcs	0	0	0	0	0	0	0	0	(	) (	0
Total, Executive Direction & Administrative Sves	U	U	U	U	U	U	U	U	'	,	U
TOTAL, BUREAU OF INDIAN AFFAIRS OIP	2,161,115	200,421	243,179	166,279	221,080	215,574	237,828	3,000	256,610	211,167	194,626
	2,131,113	200,121	2.0,177	100,277	221,300	210,074	20.,020	2,000	223,010	211,107	1,020
BUREAU OF INDIAN EDUCATION											
OPERATION OF INDIAN EDUCATION PROGRAMS				1							
Johnson-O'Malley Assistance Grants (TPA)	40,400		10,000	1			2,457				26,393
Tribal Colleges & Universities Supplements (TPA)	0,400		10,000				2,137				20,370
Scholarships & Adult Education (TPA)	128,454			40,000			7,004		20,750	53,200	2.000
TOTAL, BUREAU OF INDIAN EDUCATION OIEP	168,854	0	10,000	,	0	0	- ,,	0	- ,,		
The state of the s	100,034		10,000	10,000			2,701	· ·	20,730	35,200	20,070
TOTAL CTGP	2,329,969	200,421	253,179	206,279	221,080	215,574	247,289	3,000	277,360	264,367	223,019

### CTGP Breakout FY 2022 Enacted (Dollars)

	Chan Aa Haiabaa	
. GCGYNW	Cher-Ae Heights	
ACCOUNT	Indian	
ACTIVITY	Community of	~
Sub Activity	Trinidad	Cedarville
Program Element	Rancheria	Rancheria
BUREAU OF INDIAN AFFAIRS		
OPERATION OF INDIAN PROGRAMS		
TRIBAL GOVERNMENT	2,000	166,005
Aid to Tribal Government (TPA) New Tribes (TPA)	3,000	166,985
Small Tribes Supplement(TPA)		
Road Maintenance (TPA)		6,750
Total, Tribal Government	3,000	173,735
Total, Tribai Government	3,000	173,733
HUMAN SERVICES		
Social Services (TPA)		2,000
Indian Child Welfare Act (TPA)		25,200
Housing Program (TPA)		23,200
Human Services Tribal Design (TPA)		
Total, Human Services	0	27,200
Total, Human Scrvices		27,200
TRUST - NATURAL RESOURCES MANAGEMENT		
Natural Resources (TPA)		
Agriculture Program (TPA)		
Forestry Program (TPA)		
Water Resources Program (TPA)		
Wildlife & Parks Program (TPA)		
Energy & Minerals Program (TPA)		
Total, Trust-Natural Resources Management	0	0
Total, 11 ust-tvaturar Resources Management	0	U
TRUST - REAL ESTATE SERVICES		
Trust Services (TPA)		
Probate (TPA)		
RES Program (TPA)		
EQ Program (TPA)		
Alaskan Native Programs (TPA)		
Rights Protection (TPA)		
Total, Trust-Real Estate Services	0	0
Total, Trust-Real Estate Services	0	
PUBLIC SAFETY & JUSTICE		
Tribal Courts (TPA)		
Fire Protection (TPA)		1,500
Total, Public Safety & Justice	0	1,500
COMMUNITY & ECONOMIC DEVELOPMENT		
Job Placement & Training (TPA)		1,316
Economic Development (TPA)		4,600
Total, Community & Economic Development	0	5,916
EXECUTIVE DIRECTION & ADMINISTRATIVE SERVICES		
Administrative Services (TPA)		
Total, Executive Direction & Administrative Svcs	0	0
TOTAL, BUREAU OF INDIAN AFFAIRS OIP	3,000	208,351
DUBE ALLOE BURNAN EDUCATION		
BUREAU OF INDIAN EDUCATION		
OPERATION OF INDIAN EDUCATION PROGRAMS		
Johnson-O'Malley Assistance Grants (TPA)		1,550
Tribal Colleges & Universities Supplements (TPA)		
Scholarships & Adult Education (TPA)		5,500
TOTAL BUDGALLOG INDIAN EDVICATION OFF		
TOTAL, BUREAU OF INDIAN EDUCATION OIEP	0	7,050
TOTAL, BUREAU OF INDIAN EDUCATION OIEP  TOTAL CTGP	3,000	7,050 215,401

	D. CIETO		1	I.		Г	1	I	
A COCONTRUE	PACIFIC								
ACCOUNT	SOUTHERN					x x 11 15 1 6	T D . D 1 C		D 1 D 1
ACTIVITY	CALIFORNIA	Augustine Band					La Posta Band of		Pechanga Band
Sub Activity	AGENCY	of Cahuilla	Cahuilla Band of				Diegueno Mission	Pala Band of	of Mission
Program Element	TOTAL	Indians	Mission Indians	Mission Indians	Village	Indians	Indians	Mission Indians	Indians
BUREAU OF INDIAN AFFAIRS									
OPERATION OF INDIAN PROGRAMS									
TRIBAL GOVERNMENT									
Aid to Tribal Government (TPA)	2,553,962	-	167,713	144,249	186,767	210,721	168,018	3,000	86,218
New Tribes (TPA)	0								
Small Tribes Supplement (TPA)	0								
Road Maintenance (TPA)	0								
Total, Tribal Government	2,553,962	182,268	167,713	144,249	186,767	210,721	168,018	3,000	86,218
HUMAN SERVICES									
Social Services (TPA)	0								
Indian Child Welfare Act (TPA)	0								
Housing Program (TPA)	0								
Human Services Tribal Design (TPA)	0								
Total, Human Services	0	0	0	0	0	0	0	0	0
TRUST - NATURAL RESOURCES MANAGEMENT									<u> </u>
Natural Resources (TPA)	0								
Agriculture Program (TPA)	0								
Forestry Program (TPA)	0								
Water Resources Program (TPA)	0								
Wildlife & Parks Program (TPA)	0								
Energy & Minerals Program (TPA)	0								
Total, Trust-Natural Resources Management	0	0	0	0	0	0	0	0	0
TRUST - REAL ESTATE SERVICES									
Trust Services (TPA)	0								
Probate (TPA)	0								
RES Program (TPA)	0								
EQ Program (TPA)	0								
Alaskan Native Programs (TPA)	0								
Rights Protection (TPA)	0								
Total, Trust-Real Estate Services	0	0	0	0	0	0	0	0	0
PUBLIC SAFETY & JUSTICE									
Tribal Courts (TPA)	0								
Fire Protection (TPA)	0								
Total, Public Safety & Justice	0	0	0	0	0	0	0	0	0
COMMUNITY & ECONOMIC DEVELOPMENT									
Job Placement & Training (TPA)	0								
Economic Development (TPA)	0								
Total, Community & Economic Development	0	0	0	0	0	0	0	0	0
EXECUTIVE DIRECTION & ADMINISTRATIVE SERVICES									
Administrative Services (TPA)	0								
Total, Executive Direction & Administrative Svcs	0	0	0	0	0	0	0	0	0
TOTAL, BUREAU OF INDIAN AFFAIRS OIP	2,553,962	182,268	167,713	144,249	186,767	210,721	168,018	3,000	86,218
BUREAU OF INDIAN EDUCATION									
OPERATION OF INDIAN EDUCATION PROGRAMS									
Johnson-O'Malley Assistance Grants (TPA)	0								
Tribal Colleges & Universities Supplements (TPA)	0								
Scholarships & Adult Education (TPA)	0								
TOTAL, BUREAU OF INDIAN EDUCATION OIEP	0	0	0	0	0	0	0	0	0
TOTAL CTGP	2,553,962	182,268	167,713	144,249	186,767	210,721	168,018	3,000	86,218
						· · · · · · · · · · · · · · · · · · ·			

Program   Element   Indians   Mission Indians   Santa Ysabel   Luiseno Indians   Nation   Indians   Mission Indians   Santa Ysabel   Luiseno Indians   Mission   Indians   Mission Indians   M				Sycuan Band of				San Pasqual		ACCOUNT
ACTIVITY   Sab Activity	Band of Palms Band of			Sycuan Band of				Duii i ubquui		
Sub Activity   Program Element   Digustro	Band of Palms Band of			Sycuali Ballu 01				Pand of	Son Monual Dand	ACTIVITY
Program Element   Indians   Mission Indians				.1 77	611516	Y: XY .: C				
BUREAU OF INDIAN PROGRAMS	Indians Mission Indians									
DFERNION OF INDIAN PROGRAMS		Mission Indians	Indians	Nation	Luiseno Indians	Santa Ysabel	Mission Indians	Mission Indians	Indians	
TRIBAL GOVERNMENT										
Aid to Tribal Government (TPA)  New Tribes (TPA)  Small Tribes Supplement (TPA)  Total, Tribal Government  127,946  139,587  172,948  173,743  3,283  139,466  202,203  HUMAN SERVICES  Social Services (TPA)  Indian Child Welfare Act (TPA)  Human Services Tribal Design (TPA)  Human Services Inhal Design (TPA)  Human Services Tribal Design (TPA)  Human Services (TPA)  Apriculture Resources (TPA)  Apriculture Resources (TPA)  Apriculture Resources Program (TPA)  Forestly Program (TPA)  Water Resources Program (TPA)  Water Resources Program (TPA)  Forestly Program (TPA)  Fores										
New Tibes (TPA)										
Small Tribes Supplement (IFA)   Road Maintennet (IFA	170,041 157,309	170,041	202,203	139,466	3,283	173,743	172,948	139,587	127,946	Aid to Tribal Government (TPA)
Road Maintenance (TPA)										New Tribes (TPA)
Road Maintenance (TPA)										Small Tribes Supplement (TPA)
Total, Tribal Government										
Social Services (TPA)	170,041 157,309	170,041	202,203	139,466	3,283	173,743	172,948	139,587	127,946	
Social Services (TPA)										
Indian Child Welfare Act (TPA)										
Housing Program (TPA)										Social Services (TPA)
Human Services Tribal Design (TPA)										Indian Child Welfare Act (TPA)
Total, Human Services										Housing Program (TPA)
Total, Human Services										Human Services Tribal Design (TPA)
RISIST - NATURAL RESOURCES MANAGEMENT   Natural Resources (TPA)	0 0	0	0	0	0	0	0	0	0	
Natural Resources (TPA)				,			Ü	Ü	· ·	Total Tallian Set vices
Natural Resources (TPA)										TRUST - NATURAL RESOURCES MANAGEMENT
Agriculture Program (TPA)				1	1					
Forestry Program (TPA)										
Waldrife & Porgram (TPA)										
Wildlife & Parks Program (TPA)										
Energy & Minerals Program (TPA)										
Total, Trust-Natural Resources Management										
TRUST - REAL ESTATE SERVICES  Trust Services (TPA)  Probate (TPA)  RES Program (TPA)  RES Program (TPA)  Alaskan Native Programs (TPA)  Rights Protection (TPA)  Rights Protection (TPA)  Total, Trust-Real Estate Services  0 0 0 0 0 0 0 0 0 0  PUBLIC SAFETY & JUSTICE  Tribal Courts (TPA)  Fire Protection (TPA)  Total, Public Safety & Justice  0 0 0 0 0 0 0 0 0 0 0  COMMUNITY & ECONOMIC DEVELOPMENT  Job Placement & Training (TPA)  Economic Development (TPA)  Total, Community & Economic Development  0 0 0 0 0 0 0 0 0 0 0 0 0 0 0 0 0 0 0										
Trust Services (TPA)	0 0	0	0	0	0	0	0	0	0	Total, Trust-Natural Resources Management
Trust Services (TPA)										
Probate (TPA)										
RES Program (TPA)										
EQ Program (TPA)										
Alaskan Native Programs (TPA)										RES Program (TPA)
Rights Protection (TPA)										EQ Program (TPA)
Rights Protection (TPA)										Alaskan Native Programs (TPA)
PUBLIC SAFETY & JUSTICE  Tribal Courts (TPA)  Fire Protection (TPA)  Total, Public Safety & Justice  0 0 0 0 0 0 0 0  COMMUNITY & ECONOMIC DEVELOPMENT  Job Placement & Training (TPA)  Economic Development (TPA)  Total, Community & Economic Development  0 0 0 0 0 0 0 0  EXECUTIVE DIRECTION & ADMINISTRATIVE SERVICES										Rights Protection (TPA)
Tribal Courts (TPA)	0 0	0	0	0	0	0	0	0	0	Total, Trust-Real Estate Services
Tribal Courts (TPA)										
Fire Protection (TPA)         0										
Total, Public Safety & Justice										
COMMUNITY & ECONOMIC DEVELOPMENT  Job Placement & Training (TPA)  Economic Development (TPA)  Total, Community & Economic Development  0 0 0 0 0 0  EXECUTIVE DIRECTION & ADMINISTRATIVE SERVICES										Fire Protection (TPA)
Job Placement & Training (TPA)  Economic Development (TPA)  Total, Community & Economic Development  0 0 0 0 0 0  EXECUTIVE DIRECTION & ADMINISTRATIVE SERVICES	0 0	0	0	0	0	0	0	0	0	Total, Public Safety & Justice
Job Placement & Training (TPA)  Economic Development (TPA)  Total, Community & Economic Development  0 0 0 0 0 0  EXECUTIVE DIRECTION & ADMINISTRATIVE SERVICES										•
Job Placement & Training (TPA)  Economic Development (TPA)  Total, Community & Economic Development  0 0 0 0 0 0  EXECUTIVE DIRECTION & ADMINISTRATIVE SERVICES										COMMUNITY & ECONOMIC DEVELOPMENT
Economic Development (TPA)  Total, Community & Economic Development  0 0 0 0 0 0 0 0 0 EXECUTIVE DIRECTION & ADMINISTRATIVE SERVICES										
Total, Community & Economic Development 0 0 0 0 0 0 0 0 0 EXECUTIVE DIRECTION & ADMINISTRATIVE SERVICES				1	1					
EXECUTIVE DIRECTION & ADMINISTRATIVE SERVICES	0 0	0	0	0	0	0	0	0	0	
					-					
Administrative Comings (TDA)										EXECUTIVE DIRECTION & ADMINISTRATIVE SERVICES
Administrative Services (1FA)										Administrative Services (TPA)
Total, Executive Direction & Administrative Svcs 0 0 0 0 0 0 0	0 0	0	0	0	0	0	0	0	0	
										·
TOTAL, BUREAU OF INDIAN AFFAIRS OIP 127,946 139,587 172,948 173,743 3,283 139,466 202,203	170,041 157,309	170,041	202,203	139,466	3,283	173,743	172,948	139,587	127,946	TOTAL, BUREAU OF INDIAN AFFAIRS OIP
NIEL WOED DE VANDE VERSON										DUDE ALL OF DIEV. AVENUE WAY.
BUREAU OF INDIAN EDUCATION										
OPERATION OF INDIAN EDUCATION PROGRAMS										
Johnson-O'Malley Assistance Grants (TPA)				<u> </u>	<u> </u>					
Tribal Colleges & Universities Supplements (TPA)										Tribal Colleges & Universities Supplements (TPA)
Scholarships & Adult Education (TPA)										
TOTAL, BUREAU OF INDIAN EDUCATION OIEP 0 0 0 0 0 0	0 0	0	0	0	0	0	0	0	0	
						-				
TOTAL CTGP 127,946 139,587 172,948 173,743 3,283 139,466 202,203	170,041 157,309	170,041	202,203	139,466	3,283	173,743	172,948	139,587	127,946	TOTAL CTGP

### CTGP Breakout FY 2022 Enacted

(Dollars)

ACCOUNT	
ACCOUNT	
ACTIVITY	177 : D 1 C
Sub Activity	Viejas Band of
Program Element	Mission Indians
BUREAU OF INDIAN AFFAIRS  OPERATION OF INDIAN PROGRAMS	
TRIBAL GOVERNMENT	
Aid to Tribal Government (TPA)	118,482
New Tribes (TPA)	110,402
Small Tribes Supplement (TPA)	
Road Maintenance (TPA)	
Total, Tribal Government	118,482
	220,102
HUMAN SERVICES	
Social Services (TPA)	
Indian Child Welfare Act (TPA)	
Housing Program (TPA)	
Human Services Tribal Design (TPA)	
Total, Human Services	0
TRUST - NATURAL RESOURCES MANAGEMENT	
Natural Resources (TPA)	
Agriculture Program (TPA)	
Forestry Program (TPA)	
Water Resources Program (TPA)	
Wildlife & Parks Program (TPA)	
Energy & Minerals Program (TPA)	
Total, Trust-Natural Resources Management	0
TRUST - REAL ESTATE SERVICES	
Trust Services (TPA)	
Probate (TPA)	
RES Program (TPA)	
EQ Program (TPA)	
Alaskan Native Programs (TPA)	
Rights Protection (TPA)	
Total, Trust-Real Estate Services	0
•	
PUBLIC SAFETY & JUSTICE	
Tribal Courts (TPA)	
Fire Protection (TPA)	
Total, Public Safety & Justice	0
COMMUNITY & ECONOMIC DEVELOPMENT	
Job Placement & Training (TPA)	
Economic Development (TPA)	
Total, Community & Economic Development	0
EXECUTIVE DIRECTION & ADMINISTRATIVE SERVICES	
Administrative Services (TPA)	0
Total, Executive Direction & Administrative Svcs	0
TOTAL, BUREAU OF INDIAN AFFAIRS OIP	118,482
TOTAL, BUREAU OF INDIAN AFFAIRS OF	110,402
BUREAU OF INDIAN EDUCATION	
OPERATION OF INDIAN EDUCATION PROGRAMS	
Johnson-O'Malley Assistance Grants (TPA)	
Tribal Colleges & Universities Supplements (TPA)	
Scholarships & Adult Education (TPA)	
TOTAL, BUREAU OF INDIAN EDUCATION OIEP	0
, , , , , , , , , , , , , , , , , , ,	
TOTAL CTGP	118,482
	.,,,,,,,,,,,,,,,,,,,,,,,,,,,,,,,,,,,,,,

ACCOUNT										
ACTIVITY										
Sub Activity	SOUTHWEST	Pueblo of	Pueblo of	Pueblo of San	Pueblo of Santo	Pueblo of San				
Program Element	TOTAL	Acoma	Sandia	Felipe	Domingo	Laguna	Nambe	Picuris	Pojoaque	Ildefonso
BUREAU OF INDIAN AFFAIRS	TOTAL	7 teoma	Bullala	renpe	Dominigo	Lugunu	rumoc	1 icuris	1 ojouque	nderonso
OPERATION OF INDIAN PROGRAMS										
TRIBAL GOVERNMENT										
Aid to Tribal Government (TPA)	1.056,370	256,408	123,374		71,760		100.941	102,676	26,786	46,988
New Tribes (TPA)	1,030,370	230,400	123,374		/1,/00		100,541	102,070	20,780	40,700
	0									
Small Tribes Supplement (TPA)										
Road Maintenance (TPA)	0	256 400	100.051		<b>71 7</b> (0	0	100.041	100 (8)	26.006	46,000
Total, Tribal Government	1,056,370	256,408	123,374	0	71,760	U	100,941	102,676	26,786	46,988
HUMAN SERVICES										
Social Services (TPA)	509,947			17,561		242,627				
Indian Child Welfare Act (TPA)	20,535			20,535		/				
Housing Program (TPA)	0			.,						
Human Services Tribal Design (TPA)	0									
Total, Human Services	530,482	0	0	38,096	0	242,627	0	0	0	0
TRUST - NATURAL RESOURCES MANAGEMENT										
Natural Resources (TPA)	0									
Agriculture Program (TPA)	312,523									
Forestry Program (TPA)	85,179									
Water Resources Program (TPA)	0									
Wildlife & Parks Program (TPA)	162,583						40,376	37,628		84,579
Energy & Minerals Program (TPA)	0						.,,	/,		- /
Total, Trust-Natural Resources Management	560,285	0	0	0	0	0	40,376	37,628	0	84,579
TRUST - REAL ESTATE SERVICES										
Trust Services (TPA)	157,170									
Probate (TPA)	0									
RES Program (TPA)	233,950								69,807	100,242
EQ Program (TPA)	0									
Alaskan Native Programs (TPA)	0									
Rights Protection (TPA)	0									
Total, Trust-Real Estate Services	391,120	0	0	0	0	0	0	0	69,807	100,242
PUBLIC SAFETY & JUSTICE										
Tribal Courts (TPA)	1.663,905	91,722	228,979	17.5(1	216,836	292,199	71,595	25.660	102,713	04.053
			228,979	17,561	216,836		/1,595	25,669	102,/13	84,953
Fire Protection (TPA)	410,746	180,336	220.050	48.864	21 ( 02 (	84,000	F1 505	27.660	102 512	04.053
Total, Public Safety & Justice	2,074,651	272,058	228,979	17,561	216,836	376,199	71,595	25,669	102,713	84,953
COMMUNITY & ECONOMIC DEVELOPMENT										
Job Placement & Training (TPA)	0									
Economic Development (TPA)	104,888		4,760	100,128	1					
Total, Community & Economic Development	104,888	0	4,760			0	0	0	0	0
EVECTORIAL PROPERTY OF A PARTY OF										
EXECUTIVE DIRECTION & ADMINISTRATIVE SERVICES Administrative Services (TPA)	0									
Total, Executive Direction & Administrative Svcs	0	0	0	0	0	0	0	0	0	0
Totally Executive Effection & Parliament and the Section 1		· ·					v	U	<u> </u>	
TOTAL, BUREAU OF INDIAN AFFAIRS OIP	4,717,796	528,466	357,113	155,785	288,596	618,826	212,912	165,973	199,306	316,762
BUREAU OF INDIAN EDUCATION										
OPERATION OF INDIAN EDUCATION PROGRAMS										
Johnson-O'Malley Assistance Grants (TPA)	122,294			122,294	1					
Tribal Colleges & Universities Court (TDA)	122,294	+		122,294	1					
Tribal Colleges & Universities Supplements (TPA)		+		242.017						
Scholarships & Adult Education (TPA)	242,816		^	242,816			0		^	
TOTAL, BUREAU OF INDIAN EDUCATION OIEP	365,110	0	0	365,110	0	0	0	0	0	0
				520,895	1					1

ACCOUNT			
ACTIVITY			
Sub Activity	Pueblo of		Ramah Navajo
Program Element	Tesuque	Zuni Tribe	Chapter
BUREAU OF INDIAN AFFAIRS	•		•
OPERATION OF INDIAN PROGRAMS			
TRIBAL GOVERNMENT			
Aid to Tribal Government (TPA)	63,900		263,537
New Tribes (TPA)			
Small Tribes Supplement (TPA)			
Road Maintenance (TPA)	(2.000	0	2/2 525
Total, Tribal Government	63,900	0	263,537
HUMAN SERVICES			
Social Services (TPA)		249,759	
Indian Child Welfare Act (TPA)		210,730	
Housing Program (TPA)			
Human Services Tribal Design (TPA)			
Total, Human Services	0	249,759	0
TRUST - NATURAL RESOURCES MANAGEMENT			
Natural Resources (TPA)			
Agriculture Program (TPA)			312,523
Forestry Program (TPA)			85,179
Water Resources Program (TPA)			
Wildlife & Parks Program (TPA)			
Energy & Minerals Program (TPA)			
Total, Trust-Natural Resources Management	0	0	397,702
TRUST - REAL ESTATE SERVICES			
Trust Services (TPA)			157,170
Probate (TPA)			157,170
RES Program (TPA)	63,901		
EQ Program (TPA)	05,701		
Alaskan Native Programs (TPA)			
Rights Protection (TPA)			
Total, Trust-Real Estate Services	63,901	0	157,170
	02,00		201,210
PUBLIC SAFETY & JUSTICE			
Tribal Courts (TPA)	66,610	465,068	
Fire Protection (TPA)		146,410	
Total, Public Safety & Justice	66,610	611,478	0
COMMUNITY & ECONOMIC DEVELOPMENT			
Job Placement & Training (TPA)			
Economic Development (TPA)			
Total, Community & Economic Development	0	0	0
EVECUTIVE DIDECTION & ADMINISTRATIVE SERVICES			
EXECUTIVE DIRECTION & ADMINISTRATIVE SERVICES  Administrative Services (TPA)			
Total, Executive Direction & Administrative Svcs	0	0	0
Total, Executive Direction & Administrative Sves	U	U	U
TOTAL, BUREAU OF INDIAN AFFAIRS OIP	194,411	861,237	818,409
,	-,,,,,		
BUREAU OF INDIAN EDUCATION			
OPERATION OF INDIAN EDUCATION PROGRAMS			
Johnson-O'Malley Assistance Grants (TPA)			
Tribal Colleges & Universities Supplements (TPA)			
Scholarships & Adult Education (TPA)			
TOTAL, BUREAU OF INDIAN EDUCATION OIEP	0	0	
TOTAL CTGP	194,411	861,237	818,409

ACCOUNT		Coeur D' Alene								
ACTIVITY		Tribe of the	Nez Perce Tribal			Sauk-Suiattle	Upper Skagit	Snoqualmie	Stillaguamish	
Sub Activity	NORTHWEST	Coeur D' Alene	Executive		Nooksack Indian	Indian Tribe of	Indian Tribe of	Tribe,	Board of	
Program Element	TOTAL	Reservation	Committee	Quileute Tribe	Tribal Council	Washington	Washington	Washington	Directors	Yakama Nation
BUREAU OF INDIAN AFFAIRS				_			-	-		
OPERATION OF INDIAN PROGRAMS										
TRIBAL GOVERNMENT										
Aid to Tribal Government (TPA)	932,180	266,210		789	25,086	100,000	208	203,189	265,793	70,905
		-		709	23,000	100,000	208	203,169	203,793	70,903
New Tribes (TPA)	0									
Small Tribes Supplement (TPA)	0									
Road Maintenance (TPA)	10,000					10,000				
Total, Tribal Government	942,180	266,210	0	789	25,086	110,000	208	203,189	265,793	70,905
HUMAN SERVICES										
Social Services (TPA)	197,370	167,776	24,594			5,000		<u> </u>	<u> </u>	
Indian Child Welfare Act (TPA)	237,182	137,488	89,694			10,000				
		137,400	69,094	•		10,000				
Housing Program (TPA)	0	100								
Human Services Tribal Design (TPA)	126,729	126,729								
Total, Human Services	561,281	431,993	114,288	0	0	15,000	0	0	0	0
TRUST - NATURAL RESOURCES MANAGEMENT										
Natural Resources (TPA)	1,547,810	248,476	105,607	1						
Agriculture Program (TPA)	238,701	2.0,.70	238,701					1	1	
Forestry Program (TPA)	681,029	215,200						<b> </b>	<b> </b>	<u> </u>
Water Resources Program (TPA)	218,448	213,200	218,448							
Wildlife & Parks Program (TPA)	109,947		109,947							
Energy & Minerals Program (TPA)	0									
Total, Trust-Natural Resources Management	2,795,935	463,676	1,138,532	0	0	0	0	0	0	0
TRUST - REAL ESTATE SERVICES										
Trust Services (TPA)	0									
Probate (TPA)	0									
RES Program (TPA)	0									
	0									
EQ Program (TPA)										
Alaskan Native Programs (TPA)	0									
Rights Protection (TPA)	10,000					10,000				
Total, Trust-Real Estate Services	10,000	0	0	0	0	10,000	0	0	0	0
PUBLIC SAFETY & JUSTICE										
Tribal Courts (TPA)	446,135	247,281	193,854			5,000				
Fire Protection (TPA)	140,133	247,201	175,054			3,000				
Total, Public Safety & Justice	446,135	247,281	193,854	0	0	7,000	0	0	0	0
Total, Public Safety & Justice	446,135	247,281	193,854	U	0	5,000	0	0	U	0
COMMUNITY & ECONOMIC DEVELOPMENT										
Job Placement & Training (TPA)	249,472	249,472								
Economic Development (TPA)	24,361	.,,-				24,361		1		
Total, Community & Economic Development	273,833	249,472	0	0	0		0	0	0	0
DANGE WITH THE DANGE WAY A A DANGE WAY A SHARE WAY A S										
EXECUTIVE DIRECTION & ADMINISTRATIVE SERVICES										
Administrative Services (TPA)	152,710									
Total, Executive Direction & Administrative Svcs	152,710	0	0	0	0	0	0	0	0	0
TOTAL, BUREAU OF INDIAN AFFAIRS OIP	5,182,074	1,658,632	1,446,674	789	25,086	164,361	208	203,189	265,793	70,905
	2,102,014	1,000,002	2,1.0,074	107	22,000	10.,001	200	200,107	200,770	. 0,703
BUREAU OF INDIAN EDUCATION										
OPERATION OF INDIAN EDUCATION PROGRAMS										
Johnson-O'Malley Assistance Grants (TPA)	2,500					2,500				
Tribal Colleges & Universities Supplements (TPA)	2,500					2,500				
Scholarships & Adult Education (TPA)	336,459	333,959		1		2,500		<del> </del>	<del> </del>	1
	336,459 338,959	333,959 333,959	0	0	0		0	0	0	0
TOTAL, BUREAU OF INDIAN EDUCATION OIEP	338,959	333,959	0	U	U	5,000	U	0	U	0
TOTAL CTGP	5,521,033	1,992,591	1,446,674	789	25,086	169,361	208	203,189	265,793	70,905

### CTGP Breakout FY 2022 Enacted (Dollars)

ACCOUNT		Mala
ACTIVITY		Metlakatla
Sub Activity	Constant Tolks	Indian
Program Element BUREAU OF INDIAN AFFAIRS	Spokane Tribe	Community
OPERATION OF INDIAN PROGRAMS		
TRIBAL GOVERNMENT		
Aid to Tribal Government (TPA)		
New Tribes (TPA)		
Small Tribes Supplement (TPA)		
Road Maintenance (TPA)		
Total, Tribal Government	0	0
HUMAN SERVICES		
Social Services (TPA)		
Indian Child Welfare Act (TPA)		
Housing Program (TPA)		
Human Services Tribal Design (TPA)		
Total, Human Services	0	0
TRUCT NATURAL RECOURCE MANAGEMENT		
TRUST - NATURAL RESOURCES MANAGEMENT Natural Resources (TPA)		1 102 727
Agriculture Program (TPA)		1,193,727
Forestry Program (TPA)		
Water Resources Program (TPA)		
Wildlife & Parks Program (TPA)		
Energy & Minerals Program (TPA)		
Total, Trust-Natural Resources Management	0	1,193,727
		,
TRUST - REAL ESTATE SERVICES		
Trust Services (TPA)		
Probate (TPA)		
RES Program (TPA)		
EQ Program (TPA)		
Alaskan Native Programs (TPA)		
Rights Protection (TPA)  Total, Trust-Real Estate Services	0	0
Total, Trust-Real Estate Services	U	U
PUBLIC SAFETY & JUSTICE		
Tribal Courts (TPA)		
Fire Protection (TPA)		
Total, Public Safety & Justice	0	0
,		
COMMUNITY & ECONOMIC DEVELOPMENT		
Job Placement & Training (TPA)		
Economic Development (TPA)		
Total, Community & Economic Development	0	0
EXECUTIVE DIRECTION & ADMINISTRATIVE SERVICES	150 510	
Administrative Services (TPA)	152,710	
Total, Executive Direction & Administrative Svcs	152,710	0
TOTAL, BUREAU OF INDIAN AFFAIRS OIP	152,710	1,193,727
TOTAL, BUREAU OF INDIAN AFFAIRS OIL	132,710	1,175,727
BUREAU OF INDIAN EDUCATION		
OPERATION OF INDIAN EDUCATION PROGRAMS		
Johnson-O'Malley Assistance Grants (TPA)		
Tribal Colleges & Universities Supplements (TPA)		
Scholarships & Adult Education (TPA)		
TOTAL, BUREAU OF INDIAN EDUCATION OIEP	0	0
TOTAL CTGP	152,710	1,193,727

LOCONTRIB	T	D 11			T	1		II		
ACCOUNT		Passamaquoddy Tribe - Indian	Doggomo ayo ddy							Aroostook Band
ACTIVITY	E A CEPPAY		Passamaquoddy	B 1	xx 1. 75 1 c		26. 1	37	D 1D 16	
Sub Activity	EASTERN	Township	Tribe - Pleasant	Penobscot Tribe	Houlton Band of				Poarch Band of	of Micmacs
Program Element	TOTAL	Reservation	Point Reservation	of Maine	Maliseet Indians	Pequot Tribe	Tribe of Indians	Indian Tribe	Creek Indians	Indians of Maine
BUREAU OF INDIAN AFFAIRS  OPERATION OF INDIAN PROGRAMS										
TRIBAL GOVERNMENT										
Aid to Tribal Government (TPA)	11.859.683	799,446	1,102,800	1,816,185	480,665		1.192.918	1.003.712	329,000	592,806
New Tribes (TPA)	11,839,083	799,440	1,102,000	1,010,103	400,000	'	1,192,918	1,005,712	329,000	392,800
Small Tribes Supplement (TPA)	0									
Road Maintenance (TPA)	18,348								18,348	
Total, Tribal Government	11,878,031	799,446	1,102,800	1,816,185	480,665	0	1,192,918	1,003,712	347,348	592,806
Total, Tribai Government	11,070,031	755,440	1,102,000	1,010,103	400,000	0	1,172,710	1,005,712	347,346	372,000
HUMAN SERVICES										
Social Services (TPA)	407,498								181,118	
Indian Child Welfare Act (TPA)	47,147								47,147	
Housing Program (TPA)	0								47,147	
Human Services Tribal Design (TPA)	0									
Total, Human Services	454,645	0	0	0	0	0	0	0	228,265	(
Total, Tullian Services	434,043	U	U	U	U	0	U	U	220,203	
TRUST - NATURAL RESOURCES MANAGEMENT										
Natural Resources (TPA)	191,016								191,016	
Agriculture Program (TPA)	191,010								171,010	
Forestry Program (TPA)	0									
Water Resources Program (TPA)	0									
Wildlife & Parks Program (TPA)	53,604								53,604	
Energy & Minerals Program (TPA)	0 33,004								33,004	
Total, Trust-Natural Resources Management	244,620	0	0	0	0	0	0	0	244,620	(
Total, 11 ust-Natural Resources Management	244,020	U	U	U	U	0	U	U	244,020	
TRUST - REAL ESTATE SERVICES										
Trust Services (TPA)	0									
Probate (TPA)	0									
RES Program (TPA)	0									
EQ Program (TPA)	0									
Alaskan Native Programs (TPA)	0									
Rights Protection (TPA)	0									
Total, Trust-Real Estate Services	0	0	0	0	0	0	0	0	0	(
Total, Trust Real Estate Services	0	•	0	<u> </u>			V	V	0	
PUBLIC SAFETY & JUSTICE										
Tribal Courts (TPA)	567,865								190,539	
Fire Protection (TPA)	242,816								136,816	
Total, Public Safety & Justice	810,681	0	0	0	0	0	0	0	327,355	(
Total, Tubic Sarcty & sustice	010,001	•	0	<u> </u>			V	V	021,033	
COMMUNITY & ECONOMIC DEVELOPMENT										
Job Placement & Training (TPA)	0									
Economic Development (TPA)	4,114									
Total, Community & Economic Development	4,114	0	0	0	0	0	0	0	0	(
,	.,214									,
EXECUTIVE DIRECTION & ADMINISTRATIVE SERVICES										
Administrative Services (TPA)	0									
Total, Executive Direction & Administrative Svcs	0	0	0	0	0	0	0	0	0	(
The state of the s										,
TOTAL, BUREAU OF INDIAN AFFAIRS OIP	13,392,091	799,446	1,102,800	1,816,185	480,665	0	1,192,918	1,003,712	1,147,588	592,806
, , , , , , , , , , , , , , , , , , , ,	,-,-,-,1	.,,,,,,,,,,,,,,,,,,,,,,,,,,,,,,,,,,,,,,	1,102,300	-,010,100	,,,,,,		2,2,2,710	2,300,712	-,217,000	2,000
BUREAU OF INDIAN EDUCATION										
OPERATION OF INDIAN EDUCATION PROGRAMS										
Johnson-O'Malley Assistance Grants (TPA)	93,714					57,898			35,816	
Tribal Colleges & Universities Supplements (TPA)	93,714					37,696			33,610	
Scholarships & Adult Education (TPA)	263,125					86,251			31.011	
TOTAL, BUREAU OF INDIAN EDUCATION OIEP	356,839	0	0	0	0			0	66,827	(
Toma, some of mount assertion of	330,037	U	U	U	U	177,147	U	U	00,027	,
TOTAL CTGP	13,748,930	799,446	1,102,800	1,816,185	480,665	144,149	1,192,918	1,003,712	1,214,415	592,806
-0 010i	13,770,730	777,770	1,102,000	1,010,103	700,000	177,147	1,172,710	1,000,712	1,217,713	372,000

ACCOUNT				1	1	1		I	1	
ACTIVITY			Mashpee				Shinnecock			
	Catawba Indian	T D 1 C		T . /D.1 .	CLW L TO	C 1 " T 1		C N. C	C. D.	т 1
Sub Activity		Jena Band of	Wampanoag		Chitimacha Tribe	Coushatta Tribe	Indian Nation of		9	Tonawanda
Program Element	Nation	Choctaw Indians	Tribe	Tribe	of Louisiana	of Louisiana	Southampton	New York	Mohawk Tribe	Band of Seneca
BUREAU OF INDIAN AFFAIRS										
OPERATION OF INDIAN PROGRAMS										
TRIBAL GOVERNMENT										
Aid to Tribal Government (TPA)	1,509,239	212,236	339,457	34,875	162,630	369,986	8,614	777	209,333	2,942
New Tribes (TPA)										
Small Tribes Supplement (TPA)										
Road Maintenance (TPA)										
Total, Tribal Government	1,509,239	212,236	339,457	34,875	162,630	369,986	8,614	777	209,333	2,942
HIMAN CERVICEC										
HUMAN SERVICES		6 200			220.000					
Social Services (TPA)		6,380			220,000					
Indian Child Welfare Act (TPA)										
Housing Program (TPA)										
Human Services Tribal Design (TPA)										
Total, Human Services	0	6,380	0	0	220,000	0	0	0	0	(
TRUST - NATURAL RESOURCES MANAGEMENT	+	-		1			1			1
Natural Resources (TPA)	+			1			<del> </del>			1
Agriculture Program (TPA)	+									
Forestry Program (TPA)										
Water Resources Program (TPA)										
Wildlife & Parks Program (TPA)										
Energy & Minerals Program (TPA)										
Total, Trust-Natural Resources Management	0	0	0	0	0	0	0	0	0	(
TRUST - REAL ESTATE SERVICES										
Trust Services (TPA)										
Probate (TPA)										
RES Program (TPA)										
EQ Program (TPA)										
Alaskan Native Programs (TPA)										
Rights Protection (TPA)						0	0			
Total, Trust-Real Estate Services	0	0	0	0	0	0	0	0	0	(
PUBLIC SAFETY & JUSTICE										
		1.000			27( 22(					
Tribal Courts (TPA)		1,000			376,326					
Fire Protection (TPA)					106,000		_		_	
Total, Public Safety & Justice	0	1,000	0	0	482,326	0	0	0	0	(
COMMUNITY & ECONOMIC DEVELOPMENT										
Job Placement & Training (TPA)										
Economic Development (TPA)		4,114								
Total, Community & Economic Development	0	4,114	0	0	0	0	0	0	0	(
EXECUTIVE DIRECTION & ADMINISTRATIVE SERVICES										
Administrative Services (TPA)							1			1
Total, Executive Direction & Administrative Svcs	0	0	0	0	0	0	0	0	0	(
TOTAL, BUREAU OF INDIAN AFFAIRS OIP	1,509,239	223,730	339,457	34,875	864,956	369,986	8,614	777	209,333	2,942
BUREAU OF INDIAN EDUCATION										
OPERATION OF INDIAN EDUCATION PROGRAMS										
Johnson-O'Malley Assistance Grants (TPA)	+									
Tribal Colleges & Universities Supplements (TPA)	+			1			<del> </del>			-
Coholombing & Adult Education (TDA)	+	28,000		1	117,863		<del> </del>			-
Scholarships & Adult Education (TPA) TOTAL, BUREAU OF INDIAN EDUCATION OIEP	0		0	0	117,863		0	0	0	<u> </u>
ITOTAL, BUKEAU OF INDIAN EDUCATION OILE	0	28,000	0	U	117,863	0	U	U	0	(

ACCOUNT				
ACTIVITY			Eastern Band of	
Sub Activity	Oneida Nation of	Cayuga Nation	Cherokee	Seminole Tribe
Program Element	New York	of New York	Indians	of Florida
BUREAU OF INDIAN AFFAIRS				
OPERATION OF INDIAN PROGRAMS				
TRIBAL GOVERNMENT				
Aid to Tribal Government (TPA)	1,407,080	9,487	275,072	423
New Tribes (TPA)				
Small Tribes Supplement (TPA)				
Road Maintenance (TPA)				
Total, Tribal Government	1,407,080	9,487	275,072	423
HUMAN SERVICES				
Social Services (TPA)				
Indian Child Welfare Act (TPA)				
Housing Program (TPA)				
Human Services Tribal Design (TPA)				
Total, Human Services	0	0	0	0
TRUST - NATURAL RESOURCES MANAGEMENT				
Natural Resources (TPA)				1
Agriculture Program (TPA)				
Forestry Program (TPA)				
Water Resources Program (TPA)				
Wildlife & Parks Program (TPA)				
Energy & Minerals Program (TPA)				
Total, Trust-Natural Resources Management	0	0	0	0
TRUST - REAL ESTATE SERVICES				
Trust Services (TPA)				
Probate (TPA)				
RES Program (TPA)				
EQ Program (TPA)				
Alaskan Native Programs (TPA)				
Rights Protection (TPA)				
Total, Trust-Real Estate Services	0	0	0	0
*				
PUBLIC SAFETY & JUSTICE				
Tribal Courts (TPA)				
Fire Protection (TPA)				
Total, Public Safety & Justice	0	0	0	0
COMMUNITY & ECONOMIC DEVELOPMENT				
Job Placement & Training (TPA)				
Economic Development (TPA)				
Total, Community & Economic Development	0	0	0	0
EXECUTIVE DIRECTION & ADMINISTRATIVE SERVICES				
Administrative Services (TPA)				
Total, Executive Direction & Administrative Svcs	0	0	0	0
TOTAL, BUREAU OF INDIAN AFFAIRS OIP	1,407,080	9,487	275,072	423
BUREAU OF INDIAN EDUCATION				
OPERATION OF INDIAN EDUCATION PROGRAMS				1
Johnson-O'Malley Assistance Grants (TPA)	+			1
Tribal Colleges & Universities Supplements (TPA)				1
Scholarships & Adult Education (TPA)				
TOTAL, BUREAU OF INDIAN EDUCATION OIEP	0	0	0	0
TOTAL CTCD	4 408 000	0.40=	A== 0==	,
TOTAL CTGP	1,407,080	9,487	275,072	423



# Public Safety and Justice Law Enforcement Programs

Bureau Location / Tribe	Program Operation	LE Program Count	State	FY 2022 Enacted Base Funding
Criminal Investigations & Police Services:				
NAGPRA Implementation	Bureau		National	1,495,369
CLEO Program (All \$ To Tribes)	Bureau		National	1,000,000
McGirt Funds Reprogrammed to Courts and Detention/Corrections (allocations shown in Courts and Detentions/Corrections)	Bureau		National	38,887,413
McGirt Funds - Reserve	Bureau		National	1,000,000
Nationwide Body-worn Camera System	Bureau		National	4,000,000
Nationwide Drug Enforcement Unit	Bureau		National	14,254,924
Nationwide School Resource Officer Program	Bureau		National	1,295,677
Nationwide K-9 Officer Unit	Bureau		National	1,522,334
Nationwide Background Investigations Unit	Bureau		National	1,995,369
Nationwide Missing & Murdered Unit	Bureau		National	3,443,215
National Oversight - Law Enforcement	Bureau		National	5,791,786
District 1				
D1 - District 1 LE Office - OJS	Bureau	N/A	SD	1,613,340
D1 - Crow Creek Agency OJS	Bureau	1	SD	1,380,308
D1 - Ft. Berthold Agency OJS	Bureau	2	ND	585,597
D1 - Ft. Totten Agency OJS	Bureau	3	ND	1,980,261
D1 - Lower Brule Agency OJS	Bureau	4	SD	1,383,388
D1 - Pine Ridge Agency OJS	Bureau	5	SD	0
D1 - Standing Rock Agency OJS	Bureau	6	ND	3,132,863
D1 - Turtle Mountain Agency OJS	Bureau	7	ND	2,323,489
D1 - Winnebago Agency OJS	Bureau	8	NE	989,669
D1 - Yankton Agency OJS	Bureau	9	SD	90,147
D1 - Cheyenne River Sioux Tribe	Tribe	10	SD	2,249,685
D1 - Flandreau Santee Sioux Tribe	Tribe	11	SD	335,098
D1 - Oglala Sioux Tribe of Pine Ridge	Tribe	12	SD	5,521,117
D1 - Omaha Tribe of Nebraska	Tribe	13	NE	1,737,043
D1 - Rosebud Sioux Tribe	Tribe	14	SD	3,270,572
D1 - Santee Sioux Tribe	Tribe	15	NE	469,135
D1 - Sisseton Wahpeton Sioux Tribe	Tribe	16	SD	998,107
D1 - Three Affiliated Tribes of Ft Berthold	Tribe	17	ND	1,499,033
D1 - Turtle Mountain Band of Chippewa Indians	Tribe	Counted w/ other	ND	211,350
D1 - Winnebago Tribe	Tribe	Counted w/ other	NE	282,367
D1 - Yankton Sioux Tribe	Tribe	Counted w/ other	SD	1,142,523
District 2				

Bureau Location / Tribe	Program Operation	LE Program Count	State	FY 2022 Enacted Base Funding
Criminal Investigations & Police Services:				
D2 - District 2 LE Office - OJS	Bureau	N/A	OK	2,492,064
D2 - Anadarko Agency OJS	Bureau	18	OK	1,280,986
D2 - Concho Agency OJS	Bureau	19	OK	836,319
D2 - Miami Agency OJS	Bureau	20	OK	691,059
D2 - Pawnee Agency OJS	Bureau	21	OK	645,180
D2 - Comanche Nation, Oklahoma	Tribe	22	OK	544,855
D2 - Iowa Tribe of Kansas & Nebraska	Tribe	23	KS	291,831
D2 - Iowa Tribe of Oklahoma	Tribe	24	OK	371,420
D2 - Kickapoo Tribe of Kansas	Tribe	25	KS	294,625
D2 - Otoe-Missouria Tribe of Oklahoma	Tribe	26	OK	402,290
D2 - Pawnee Nation of Oklahoma	Tribe	27	OK	411,562
D2 - Prairie Band of Potawatomi of Kansas	Tribe	28	KS	338,703
D2 - Sac & Fox Tribe of Missouri in KS & NE	Tribe	29	KS	251,710
D2 - Seminole Nation of Oklahoma	Tribe	30	OK	984,434
D2 - Tonkawa Tribe of Oklahoma	Tribe	31	OK	286,814
District 3				
D3 - District 3 LE Office - OJS	Bureau	N/A	ΑZ	1,327,852
D3 - Colorado River Agency OJS	Bureau	32	ΑZ	327,318
D3 - Eastern Nevada Agency OJS	Bureau	33	NV	1,547,757
D3 - Ft. Apache Agency OJS	Bureau	34	ΑZ	791,051
D3 - Hopi Agency OJS	Bureau	Counted w/ other	AZ	242,448
D3 - San Carlos Agency OJS	Bureau	35	ΑZ	744,946
D3 - Southern Paiute Agency OJS	Bureau	36	ΑZ	207,942
D3 - Te-Moak Agency OJS	Bureau	37	ΑZ	644,371
D3 - Truxton Canon Agency OJS	Bureau	38	ΑZ	1,637,025
D3 - Uintah & Ouray Agency OJS	Bureau	39	UT	1,757,595
D3 - Western Nevada Agency OJS	Bureau	40	NV	1,266,370
D3 - Cocopah Indian Tribe	Tribe	41	ΑZ	471,524
D3 - Colorado River Indian Tribes	Tribe	42	ΑZ	1,072,621
D3 - Confederated Tribe Goshute Reservation	Tribe	43	NV	0
D3 - Fallon Paiute-Shoshone Tribes	Tribe	44	NV	426,920
D3 - Fort McDowell Mohave-Apache Indian Com.	Tribe	45	ΑZ	845,384
D3 - Fort Mojave Indian Tribe	Tribe	46	ΑZ	798,023
D3 - Hopi Tribe	Tribe	47	AZ	2,299,691
D3 - Hualapai Tribe	Tribe	48	ΑZ	1,254,494
D3 - Las Vegas Paiute Indians	Tribe	49	NV	208,143
D3 - Lovelock Paiute Tribe	Tribe	50	NV	282,497


Bureau Location / Tribe	Program Operation	LE Program Count	State	FY 2022 Enacted Base Funding
Criminal Investigations & Police Services:				Ü
D3 - Moapa Band of Paiute Indians	Tribe	51	NV	432,323
D3 - Pascua Yaqui Tribe of Arizona	Tribe	52	ΑZ	755,959
D3 - Pyramid Lake Paiute Tribe	Tribe	53	NV	646,876
D3 - Quechan Tribe of The Fort Yuma Reservation	Tribe	54	ΑZ	187,252
D3 - Reno-Sparks Indian Colony	Tribe	55	NV	442,825
D3 - San Carlos Apache Tribe	Tribe	56	ΑZ	4,372,569
D3 - Te-Moak Tribe of Western Shoshone	Tribe	Counted w/ other	NV	145,488
D3 - Tohono O'odham Nation of Arizona	Tribe	57	ΑZ	5,162,241
D3 - Tonto-Apache Tribe of Arizona	Tribe	58	ΑZ	143,454
D3 - Walker River Paiute Tribe	Tribe	59	NV	292,153
D3 - White Mountain Apache Tribe	Tribe	60	AZ	2,406,572
D3 - Yavapai-Apache Nation	Tribe	61	ΑZ	397,761
D3 - Yavapai-Prescott Tribe	Tribe	62	ΑZ	559,550
D3 - Yerington Paiute Tribe	Tribe	63	NV	392,767
D3 - Yomba Shoshone Tribe	Tribe	64	NV	0
District 4				
D4 - District 4 LE Office – OJS	Bureau	N/A	NM	2,006,730
D4 - Laguna Agency OJS	Bureau	65	NM	417,543
D4 - Mescalero Agency OJS	Bureau	66	NM	2,308,154
D4 - Northern Pueblos Agency OJS	Bureau	67	NM	1,204,387
D4 - Southern Pueblos Agency OJS	Bureau	68	NM	2,174,560
D4 - Ute Mountain Agency OJS	Bureau	69	CO	1,776,548
D4 - Jicarilla Apache Nation	Tribe	70	NM	315,372
D4 - Navajo Nation	Tribe	71	ΑZ	25,537,575
D4 - Pueblo of Acoma	Tribe	72	NM	745,893
D4 - Pueblo of Isleta	Tribe	73	NM	670,775
D4 - Pueblo of Laguna	Tribe	74	NM	960,744
D4 - Pueblo of Pojoaque	Tribe	75	NM	688,241
D4 - Pueblo of Santa Ana	Tribe	76	NM	400,470
D4 - Pueblo of Tesuque	Tribe	77	NM	211,439
D4 - Pueblo of Zia	Tribe	78	NM	385,173
D4 - Ramah Navajo Chapter	Tribe	79	NM	748,689
D4 - Southern Ute Tribe	Tribe	80	CO	1,106,676
D4 - Zuni Tribe	Tribe	81	NM	2,300,788
District 5				·
D5 - District 5 LE Office - OJS	Bureau	N/A	MT	1,409,050
D5 - Crow Agency OJS	Bureau	82	MT	3,036,155
D5 - Northern Cheyenne Agency OJS	Bureau	83	MT	2,082,579

Bureau Location / Tribe	Program Operation	LE Program Count	State	FY 2022 Enacted Base Funding
Criminal Investigations & Police Services:				
D5 - Wind River Agency OJS	Bureau	84	WY	3,543,617
D5 - Assinboine and Sioux Tribe Fort Peck	Tribe	85	MT	2,317,637
D5 - Blackfeet Tribal Business Council	Tribe	86	MT	2,830,494
D5 - Ft. Belknap Community Council	Tribe	87	MT	1,353,247
D5 - Northern Cheyenne Tribe	Tribe	Counted w/ other	MT	501,182
District 6				
D6 - District 6 LE Office - OJS	Bureau	N/A	TN	905,833
D6 - Chitimacha Tribe of Louisiana	Tribe	88	LA	341,180
D6 - Coushatta Tribe of Louisiana	Tribe	89	LA	244,297
D6 - Eastern Band of Cherokee Indians	Tribe	90	NC	584,627
D6 - Mashantucket Pequot Tribe	Tribe	91	CT	761,886
D6 - Miccosukee Tribe of Indians	Tribe	92	FL	1,124,047
D6 - Mississippi Band of Choctaw Indians	Tribe	93	MS	1,590,594
D6 - Narragansett Indian Tribe	Tribe	94	RI	236,586
D6 - Passamaquoddy Tribe Indian Township	Tribe	95	ME	628,573
D6 - Passamaquoddy Tribe Pleasant Point	Tribe	96	ME	501,914
D6 - Penobscot Tribe of Maine	Tribe	97	ME	522,691
D6 - Poarch Band of Creek Indians	Tribe	98	AL	531,988
D6 - Seminole Tribe of Florida	Tribe	99	FL	633,508
D6 - St. Regis Mohawk Tribe	Tribe	100	NY	865,164
D6 - Tunica/Biloxi Tribe OJS	Tribe	101	LA	884,227
District 7				
D7 - District 7 LE Office – OJS	Bureau	N/A	MN	680,584
D7 - Nett Lake Agency OJS	Bureau	102	MI	655,735
D7 - Bay Mills Indian Community	Tribe	103	MI	494,485
D7 - Hannahville Indian Community	Tribe	104	MI	570,308
D7 - Keweenaw Bay Indian Community	Tribe	105	MI	483,705
D7 - Lac Du Flambeau Chippewa	Tribe	106	WI	455,113
D7 - Lac Vieux Desert Chippewa Indians	Tribe	107	MI	495,904
D7 - Little Traverse Bay Band of Ottawa	Tribe	108	MI	141,388
D7 - Lower Sioux Indian Community	Tribe	109	MN	188,757
D7 - Menominee Indian Tribe of Wisconsin	Tribe	110	WI	1,170,122
D7 - Pokagon Band	Tribe	111	MI	319,337
D7 - Red Cliff Band of L S Chippewa	Tribe	112	WI	244,422
D7 - Saginaw Chippewa Indian Tribe	Tribe	113	MI	661,893
D7 - Stockbridge Munsee Community	Tribe	114	WI	124,453
District 8				

Bureau Location / Tribe	Program Operation	LE Program Count	State	FY 2022 Enacted Base Funding
Criminal Investigations & Police Services:				
D8 - District 8 LE Office – OJS	Bureau	N/A	OR	739,610
D8 - Burns-Paiute Agency OJS	Bureau	115	OR	362,665
D8 - Chehalis Business Council	Tribe	116	WA	661,955
D8 - Coeur D'Alene	Tribe	117	ID	867,240
D8 - Columbia River	Tribe	118	WA	250,443
D8 - Confederated Tribes of Colville	Tribe	119	WA	1,593,511
D8 - Confederated Tribes of Warm Springs	Tribe	120	OR	475,595
D8 - Hoh Indian Tribe	Tribe	121	WA	245,717
D8 - Kalispel Indian Community	Tribe	122	WA	254,795
D8 - Nez Perce Tribe	Tribe	123	ID	1,058,928
D8 - Nooksack Tribal Council	Tribe	124	WA	300,774
D8 - Puyallup Tribal Council	Tribe	125	WA	668,588
D8 - Quileute Tribe	Tribe	126	WA	406,135
D8 - Sauk-Suiattle Indian Tribe	Tribe	127	WA	221,955
D8 - Shoshone Bannock	Tribe	128	ID	2,260,726
D8 - Snoqualmie Tribe – Joss	Tribe	129	WA	60,145
D8 - Spokane Tribe	Tribe	130	WA	1,053,803
D8 - Stillaguamish Tribe of Washington	Tribe	131	WA	140,929
D8 - Upper Skagit Indian Tribe of Washington	Tribe	132	WA	322,609
D8 - Yakama Tribal Council	Tribe	133	WA	904,726
District 9				
D9 - District 9 LE Office – OJS	Bureau	N/A	CA	410,384
Self-Governance Tribes				
OSG - Absentee Shawnee Tribe	Tribe	134	OK	300,538
OSG - Ak-Chin Indian Community	Tribe	135	ΑZ	182,519
OSG - Bois Forte Band (Nett Lake)	Tribe	Counted w/ other	MN	41,580
OSG - Cabazon Band of Mission Indians	Tribe	136	CA	422
OSG - Cherokee Nation	Tribe	137	OK	6,541,427
OSG - Chickasaw Nation	Tribe	138	OK	7,264,231
OSG - Chippewa-Cree Tribe	Tribe	139	MT	1,660,800
OSG - Choctaw Nation of Oklahoma	Tribe	140	OK	7,431,332
OSG - Citizen Potawatomi Nation	Tribe	141	OK	401,769
OSG - Confederated Salish and Kootenai Tribes	Tribe	142	MT	1,160,855
OSG - Confederated Tribes of Siletz Indians	Tribe	143	OR	110,838
OSG - Confederated Tribes of The Umatilla Res.	Tribe	144	OR	781,884
OSG - Coquille Tribe of Oregon	Tribe	145	OR	92,716
OSG - Duckwater Shoshone Tribe	Tribe	146	NV	134,129

Bureau Location / Tribe	Program Operation	LE Program Count	State	FY 2022 Enacted Base Funding
Criminal Investigations & Police Services:				
OSG - Eastern Shawnee Tribe of Oklahoma	Tribe	147	OK	235,590
OSG - Ely Shoshone Tribe	Tribe	148	NV	153,847
OSG - Fond Du Lac Reservation Business Com.	Tribe	149	MN	104,306
OSG - Gila River Indian Community	Tribe	150	AZ	6,450,061
OSG - Grand Traverse Band Ottawa/Chippewa	Tribe	151	MI	387,052
OSG - Hoopa Valley Tribe	Tribe	152	CA	278,083
OSG - Jamestown S'klallam Tribal Council	Tribe	153	WA	244,985
OSG - Kaw Nation, Oklahoma	Tribe	154	OK	314,813
OSG - Kickapoo Tribe of Oklahoma	Tribe	155	OK	129,474
OSG - Kootenai Tribe of Idaho	Tribe	156	ID	32,719
OSG - Leech Lake Reservation Business Community	Tribe	157	MN	196,672
OSG - Little River Band of Ottawa Indians	Tribe	158	MI	305,295
OSG - Lower Elwha Tribal Community	Tribe	159	WA	240,236
OSG - Lummi Tribe	Tribe	160	WA	423,414
OSG - Makah Indian Tribe	Tribe	161	WA	472,724
OSG - Manzanita Band of Mission Indians	Tribe	162	CA	1,134
OSG - Metlakatla Indian Community	Tribe	163	AK	778,068
OSG - Miami Tribe of Oklahoma	Tribe	Counted w/ other	OK	156,651
OSG - Mille Lacs Band of Chippewa Indian	Tribe	164	MN	160,401
OSG - Muscogee (Creek) Nation, Oklahoma	Tribe	165	OK	3,839,206
OSG - Nisqually Indian Community Council	Tribe	166	WA	642,212
OSG - Ohkay Owingeh (formerly Pueblo of San Juan)	Tribe	167	NM	618,477
OSG - Oneida Tribe of Indians of Wisconsin	Tribe	168	WI	117,001
OSG - Osage Nation, Oklahoma	Tribe	169	OK	510,915
OSG - Port Gamble Indian Community	Tribe	170	WA	253,191
OSG - Pueblo of Jemez	Tribe	171	NM	546,584
OSG - Pueblo of Santa Clara	Tribe	172	NM	294,159
OSG - Pueblo of Taos	Tribe	173	NM	746,875
OSG - Quapaw Tribe of Indians	Tribe	174	OK	305,302
OSG - Quinault Tribe	Tribe	175	WA	700,300
OSG - Red Lake Band of Chippewa Indians	Tribe	176	MN	2,525,975
OSG - Sac & Fox Nation of Oklahoma	Tribe	177	OK	604,490
OSG - Salt River Pima-Maricopa Indian Community	Tribe	178	ΑZ	2,969,141
OSG - Sault Ste Marie Tribe of Chippewa	Tribe	179	MI	497,796
OSG - Shoalwater Bay Tribe	Tribe	180	WA	182,353
OSG - Skokomish Indian Tribe	Tribe	181	WA	142,972
OSG - Squaxin Island Tribal Council	Tribe	182	WA	289,774

Bureau Location / Tribe	Program Operation	LE Program Count	State	FY 2022 Enacted Base Funding
Criminal Investigations & Police Services:				
OSG - Suquamish Indian Tribe	Tribe	183	WA	468,725
OSG - Swinomish Indian Tribal Community	Tribe	184	WA	313,001
OSG - Tulalip Tribes of Tulalip Reservation	Tribe	185	WA	256,524
OSG - Wampanoag Tribe of Gay Head (Aquinnah)	Tribe	186	MA	141,141
OSG - Washoe Tribe of Nevada and California	Tribe	187	NV	284,897
OSG - White Earth Reservation Business Community	Tribe	188	MN	255,287
OSG - Wyandotte Nation	Tribe	189	OK	96,962
OSG - Ysleta Del Sur Pueblo	Tribe	190	TX	531,088
OSG - Yurok Tribe	Tribe	191	CA	536,022
Total - Criminal Invest. & Police Services				297,676,000



# Public Safety and Justice Detention/Corrections Programs

### **Base Detention and Corrections Funding**

Bureau Location / Tribe	Program Operation	State	FY 2022 Enacted Base Funding
Detention / Corrections:			
Headquarters			
National Oversight - Corrections Program	Bureau	National	1,450,323
McGirt Funds - Reprogrammed from CI&P (allocated to Tribes)	Bureau	National	-15,546,026
Nationwide Contract Bed Space	Bureau	National	6,159,782
Nationwide Background Investigations Unit	Bureau	National	1,000,000
District 1			
D1 - District 1 Corrections - OJS	Bureau	SD	288,511
D1 - Ft. Totten Detention	Bureau	ND	1,276,833
D1 - Lower Brule Detention	Bureau	SD	2,505,162
D1 - Standing Rock Detention	Bureau	ND	2,129,261
D1 - Turtle Mountain Detention	Bureau	ND	1,495,211
D1 - Winnebago Detention	Bureau	NE	450,220
D1 - Yankton Detention	Bureau	SD	2,254,272
D1 - Cheyenne River Sioux Tribe	Tribe	SD	1,641,864
D1 - Oglala Sioux Tribe of Pine Ridge	Tribe	SD	7,035,765
D1 - Omaha Tribe of Nebraska	Tribe	NE	747,914
D1 - Rosebud Sioux Tribe	Tribe	SD	3,987,997
D1 - Sisseton Wahpeton Sioux Tribe	Tribe	SD	277,780
D1 - Three Affiliated Tribes of Ft Berthold	Tribe	ND	2,991,842
District 2			
D2 - District 2 Corrections - OJS	Bureau	OK	154,566
D2 - Seminole Nation of Oklahoma	Tribe	OK	415,929
District 3			
D3 - District 3 Corrections - OJS	Bureau	AZ	228,298
D3 - Eastern Nevada Detention	Bureau	NV	1,565,690
D3 - Hopi Detention	Bureau	AZ	2,132,731
D3 - Uintah & Ouray Detention	Bureau	UT	1,067,999
D3 - Ak-Chin Indian Community	Tribe	AZ	476,629
D3 - Colorado River Indian Tribes	Tribe	AZ	1,659,224
D3 - Fort Mojave Indian Tribe	Tribe	AZ	191,227
D3 - Hualapai Tribe	Tribe	AZ	4,424,443
D3 - San Carlos Apache Tribe	Tribe	AZ	3,373,763
D3 - Tohono O'odham Nation of Arizona	Tribe	AZ	4,131,027
D3 - White Mountain Apache Tribe	Tribe	AZ	2,379,500
District 4			
D4 - District 4 Corrections - OJS	Bureau	NM	474,319
D4 - Ute Mountain Detention	Bureau	CO	3,021,233

### **Base Detention and Corrections Funding**

Bureau Location / Tribe	Program Operation	State	FY 2022 Enacted Base Funding
Detention / Corrections:			9
D4 - Navajo Nation	Tribe	ΑZ	10,243,275
D4 - Pueblo of Acoma	Tribe	NM	85,096
D4 - Pueblo of Laguna	Tribe	NM	465,745
D4 - Ramah Navajo Chapter	Tribe	NM	1,128,575
D4 - Zuni Tribe	Tribe	NM	1,247,015
District 5			
D5 - District 5 Corrections - OJS	Bureau	MT	223,185
D5 - Blackfeet Detention	Bureau	MT	1,413,531
D5 - Rock Mtn. Regional Detention Ctr.	Bureau	MT	5,944,454
D5 - Ft. Belknap Detention	Bureau	MT	453,269
D5 - Northern Cheyenne Detention	Bureau	MT	3,647,167
D5 - Wind River Detention	Bureau	WY	1,064,671
D5 - Assinboine and Sioux Tribe Fort Peck	Tribe	MT	3,630,614
District 6			
D6 – Eastern Band of Cherokee Indians	Tribe	NC	889,453
D6 – Mississippi Band of Choctaw Indians	Tribe	MS	2,835,214
District 7			
D7 - District 7 Corrections - OJS	Bureau	MN	164,134
D7 - Menominee Indian Tribe of Wisconsin	Tribe	WI	552,118
D7 - Saginaw Chippewa Indian Tribe	Tribe	MI	104,703
District 8			
D8 - District 8 Corrections - OJS	Bureau	OR	160,566
D8 - Spokane Detention	Bureau	WA	611,809
D8 - Chehalis Business Council	Tribe	WA	727,193
D8 - Confederated Tribes of Colville	Tribe	WA	2,790,999
D8 - Confederated Tribes of Warm Springs	Tribe	OR	478,235
D8 - Puyallup Tribal Council	Tribe	WA	801,558
D8 - Shoshone Bannock	Tribe	ID	4,580,841
D8 - Yakama Tribal Council	Tribe	WA	2,177,535
Self-Governance Tribes			
OSG - Cherokee Nation	Tribe	OK	5,000,000
OSG - Chickasaw Nation	Tribe	OK	1,000,000
OSG - Chippewa-Cree Tribe	Tribe	MT	805,701
OSG - Choctaw Nation of Oklahoma	Tribe	OK	1,200,000
OSG - Confederated Salish and Kootenai Tribes	Tribe	MT	88,561
OSG - Gila River Indian Community	Tribe	ΑZ	713,157
OSG - Makah Indian Tribe	Tribe	WA	52,279
OSG - Metlakatla Indian Community	Tribe	AK	53,796

### **Base Detention and Corrections Funding**

Bureau Location / Tribe	Program Operation	State	FY 2022 Enacted Base Funding
Detention / Corrections:			
OSG - Muscogee (Creek) Nation, Oklahoma	Tribe	OK	7,930,097
OSG - Nisqually Indian Community Council	Tribe	WA	438,057
OSG - Pueblo of Taos	Tribe	NM	82,843
OSG - Quinault Tribe	Tribe	WA	89,116
OSG - Red Lake Band of Chippewa Indians	Tribe	MN	1,669,788
OSG - Sac & Fox Nation of Oklahoma	Tribe	OK	317,982
OSG - Salt River Pima-Maricopa Indian Com.	Tribe	ΑZ	571,258
OSG - Sault Ste. Marie Tribe Band of Chippewa	Tribe	MI	1,092,121
Total - Detention / Corrections			113,369,000