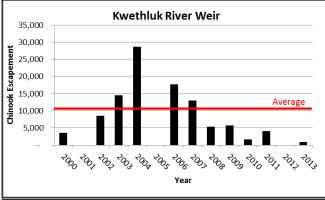
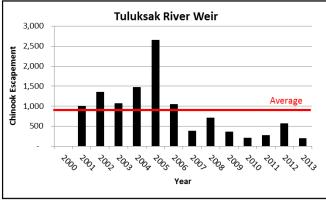
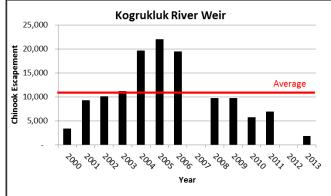


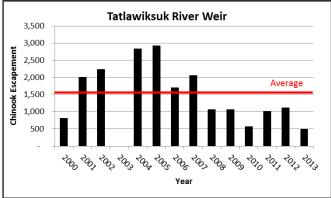
Kuskokwim Chinook Salmon Weir Escapement

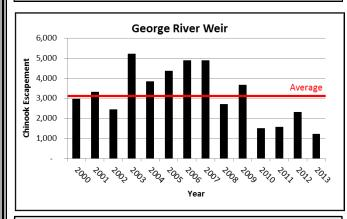


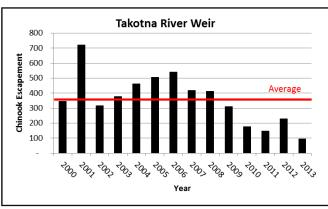












Beginning in 2008, many tributary escapement goals were not met:

- Kwethluk River (2008, 2009, 2010, 2011, 2013),
- Tuluksak River (2008, 2009, 2010, 2011),
- George River (2008, 2010, 2011, 2012, 2013) and
- Kogrukluk (2013).

The Tatlawiksuk River (2008, 2010, 2011, 2012, 2013), the Takotna River (2008, 2010, 2011, 2012, 2013), and Tuluksak (2012 and 2013) were below their historical average. The average for each River, was calculated by adding the annual total escapements and then dividing by the total number of years the weir was operational and counts were recorded.

Information was gathered from: http://www.adfg.alaska.gov/index.cfm?adfg=commercialbyareakuskokwim.emihd and Brazil, C., D. Bue, and T. Elison. 2013 . 2011 Kuskokwim area management report. Alaska Department of Fish Game, Fishery Management Report No. 13-23, Anchorage.